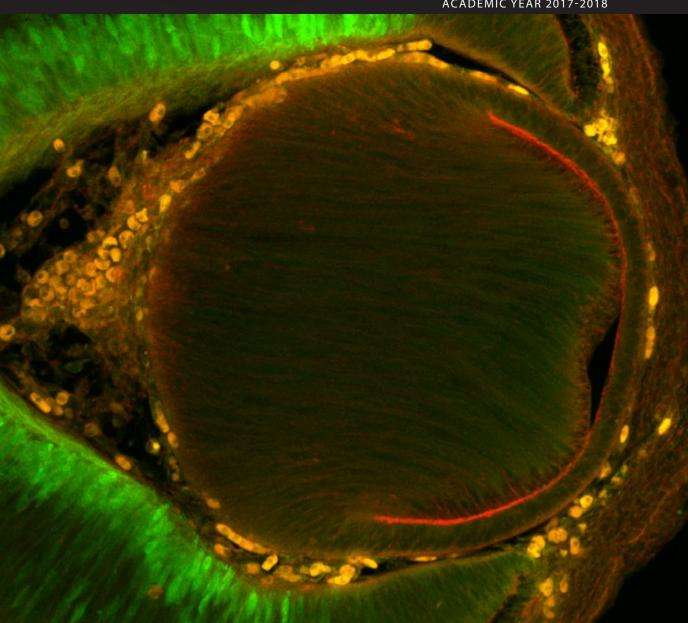


Department of **Internal Medicine**

ANNUAL RESEARCH REPORT

ACADEMIC YEAR 2017-2018





TOTAL GRANTS

135

21 percent are held by primary investigators with R01 awards

TOTAL FUNDING

\$86.8 million

over \$10.3 million in New Awards IN FY2018

CLINICAL TRIAL REVENUE (FY2018)

\$4.8 million

INCREASE IN TOTAL FUNDING (from FY2017 to FY2018)

7.3%

SUCCESS RECEIVING FUNDING (FY2018)

25%

INTRAMURAL FUNDING (FY2018)

\$216,000

ON THE COVER:

"Atypical Opsins in the Early Eye"

Developing mouse eye at embryonic day 13 demonstrating the atypical photoreceptor, Opn3 (aka encephalopsin), in green in the immature retina. As the retinal cells divide, they migrate up and down between the vitreal (inner) and ventricular (outer) surfaces. Phalloidin, in red, highlights actin, particularly in the developing lens and in extraocular muscles. Autofluorescent nucleated red blood cells accent the image in yellow.

This image was taken using a Zeiss LSM 700 Confocal Microscope with a Plan-Apo 20x/0.8 M27 objective.

CREDIT:

Brian Upton, BS, Molecular and Developmental Biology Graduate Program, UC/Cincinnati Children's Research Foundation

Building and Fostering Research

Department of Internal Medicine

ANNUAL RESEARCH REPORT

ACADEMIC YEAR 2017-2018

Welcome From the Chair1
Since 2011, our strategic plan in the Department of Internal
Medicine has prioritized our research mission.
From the Associate Chairs for Research2
RISE-UC4
Impact
Year at a Glance6
Funding8
Drake Medalist11
Team Science12
Women in Research14
Discover and Innovate
Cardiovascular Health and Disease Division19
Digestive Diseases Division35
Endocrinology, Diabetes and Metabolism Division43
General Internal Medicine Division49
Hematology Oncology Division57
Immunology, Allergy and Rheumatology Division69
Infectious Diseases Division77
Nephrology, Kidney CARE Program Division89
Pulmonary, Critical Care and Sleep Medicine Division99
Mentor and Support
Trainee Spotlights114
Research Symposium116
J-Club119
Office of the Chair121
ARS, UCRRL and RGC
Reports
Active Grants
New Awards FY 2017-18132
Acknowledgements



Just as the University of Cincinnati is defining a new action paradigm in its strategic direction, Next Lives Here, the Department of Internal Medicine is entering a new era of innovation and impact. Since 2011, our strategic plan in the Department of Internal Medicine (DOIM) has prioritized our research mission. Our department is the second largest in the College of Medicine, and it consists of nine divisions and greater than 280 faculty as clinicians, scientists and investigators. We are the largest unit of full-time geographic faculty in the college and responsible for over 25% of the college's funded research awards and 38% of the college's clinical trial income.

Supporting and Fostering Research through Funded Initiatives and Formal Programs

Associate Chair for Research Manoocher Soleimani, MD, and Associate Chair for Translational Research Carl Fichtenbaum, MD, and other faculty and staff on the Research Governance Committee and Academic Research Service staff deserve a great deal of credit for coordinating and preparing our Annual Research Report, monthly Research Conferences, annual Research Symposium and intramural Research Awards. These departmental research programs and initiatives foster collaboration and innovation among trainees, faculty and others.

We appreciate the commitment, work and service of all the faculty, investigators, researchers, trainees and staff of the nine divisions of the DOIM.

Over the past year, a great deal has been accomplished in our research mission. Specifically, we currently hold 135 total grants in the department 21% of which are held by primary investigators with R0-1 awards. The total award amount is \$86,869,756 with \$10.3 million of these new grants awarded in FY18. This total award amount does not include approximately \$4.8 million in clinical trial revenue DOIM investigators have brought in through University of Cincinnati Physicians, nor the nearly \$4 million in research funding held by our investigators at the VAMC this past year.

Most importantly, we continue to support our investigators with intramural funding such as the IM-STAR (Internal Medicine Scholars Training for Academic Research) pathways, distinguished research achievement awards, junior and senior pilot awards, challenge awards, bridge funding, submission incentive awards and others. These very successful initiatives have been critical for maintaining legitimate research activity, providing seed money for garnering external awards, preliminary data, presentations and publications. This investment of \$2.7 million has seen a return of \$22 million in external awards.

Sincerely,

Gregory Rouan, MD
Gordon and Helen Hughes Taylor Professor
of Medicine

Chair, Department of Internal Medicine

Annual Research Report 2018



Q: How do we promote success and improve the culture of research in the Department of Internal Medicine?

A: Envisioning success requires the proper support and environment to allow individuals to thrive. Researchers in the DOIM are constantly seeking to create advances that help people live better lives. These talented

individuals need a supportive environment that fosters their creativity and encourages them to take risks. The research environment consists of the physical, psychological, intellectual, economic and cultural spheres that intersect to form the fabric of discovery. We must attend to each of these spheres to create the proper environment for our faculty to grow.

The DOIM is committed to providing the necessary space and equipment that allow productive research. RISE-UC (See related story page 4) is the paradigm we have chosen to move our research mission forward. We must celebrate each success in small but important ways. This is why we announce the contributions that our faculty make in our internal view newsletter. This is why we produce our annual research report highlighting the lives and successes of our research faculty and staff. As we look toward the next five years, we must foster a culture of collaborative research and team science. We must engage our researchers in the kinds of conversations that bring about change and improvement in their professional and personal lives. We must listen. We must discuss. We should debate. We should identify better ways to communicate. And then, we must act to

bring the resources and support

required to build our research

mission.

CARL FICHTENBAUM, MD
Associate Chair for Translational Research



The research environment consists of the physical, psychological, intellectual, economic and cultural spheres that intersect to form the fabric of discovery. We must attend to each of these spheres to create the proper environment for our faculty to grow.

Q: How has the environment for research expanded for faculty and trainees over the past five years?

A: The promotion of research in academic institutions is a challenging task, which requires the allocation of multiple resources, coordinated plans and dedicated individuals. One resource, which has been critical to the success of the research mission at the University of Cincinnati Department of Internal Medicine, is the establishment of intramural awards for faculty over the past five years.


Every year the Research Office of the Department has provided research funding for senior and junior faculty as well as for fellows transitioning into faculty on a continuous basis. The Research Office provides two awards for junior faculty, two awards for senior faculty and one or two (Rhen Family) awards for fellows or newly recruited faculty on an annual basis.

Over the last 3 years, the Research Office has established a new annual award (Collaborative Award) with the intention of promoting multidisciplinary research among faculty. Starting this year, the Research Office has embarked on a new initiative with the intention of supporting novel or hot topic research ideas by faculty. Not to forget, the Department has been providing funding on an annual basis for a senior investigator (Distinguished Award) who has shown continued success in securing extramural funding.

Coupled with a diligent review process for evaluating the applications by faculty, these intramural awards have played a critical role in the advancement of the research mission of the department. •

MANOOCHER SOLEIMANI, MD

Associate Chair for Research



One resource, which has been critical to the success of the research mission at the University of Cincinnati Department of Internal Medicine, is the establishment of intramural awards for faculty over the past five years.

Research Initiative Supporting Excellence-UC (RISE-UC)

The Department of Internal Medicine (DOIM) created the Research Initiative Supporting Excellence-UC (RISE-UC) in 2012 to foster the development and success of our researchers. By listening to the faculty needs, we created a platform of people and programs to support researchers and trainees. Our aim is to assist them in reaching their research career goals. RISE-UC is a systematic and strategic approach to building a vision of the future of research in the DOIM. RISE-UC heralded the development of the Academic Research Service (ARS) to provide support to all researchers in the DOIM in 2016.

The ARS is the one-stop shop for all things research. It provides support, planning and editing for grant applications and assists with funding searches and manuscript preparation. It collects and disseminates information that celebrates the successes of researchers and tracks the metrics of these endeavors. Grant training sessions, monthly research conferences and an annual departmental symposium round out the many resources and tools ARS uses to assist in making faculty

By listening to the faculty needs, we created a platform of people and programs to support researchers and trainees.

and trainees research ideas a reality.

Through the ARS and DOIM leadership, seed grants provide funding for innovative ideas with a 10:1 return on investment.
RISE-UC also created the J-Club to nurture junior faculty and develop the next generation of DOIM researchers.

We are far from done! RISE-UC will continue to innovate and expand with the goal of enhancing the professional experiences of all researchers in the DOIM, as we strive to meet the needs of our community. •

expand with the profess all research we strive to community

We are far from done!

Annual Research Report

Other Community

Annual Research Report

Other Community

Annual Research Report

Other Community

Oth

"The discovery of new knowledge requires a supportive environment that encourages researchers to take chances."

Carl Fichtenbaum, MD

Project Hired Grant Matcher ARS FY15 ndividual Devel 2017 Plan (IDP) fired Associate to Assoc. Chairs and ARS Collaborative Chall posed ARS DOIM Research Conferences 2015 Junior Pilot Grant IMSTAR 2014 UC A&F to CON 2013 DOIM DRAA Research Re Associate Chairs for Research Research Support Infrastruct 2012 Research Governance Committee 2011



Year at a Glance

JULY 2017

Expanded biostatistician services support (Roman Jandarov, PhD) to include all department faculty and trainee researchers

AUG 2017

Nishant Gupta, MD; Trisha Wise-Draper, MD, PhD; Laura Conforti, PhD, Charuhas Thakar, MD and Sakthivel Sadayappan, PhD each highlighted as CoM Gallery of Awardees for receiving external grant awards of more than \$100,000 annually



Arnold Schwartz, PhD, honored with the 2017 **Medal of Merit** from the International Academy of Cardiovascular Sciences



Jane Yu, PhD, received a threeyear grant of \$1.15 million in direct costs from the National Heart Lung Blood Institute for the research project "Targeting Prostaglandin Biosynthesis and Action in LAM."



SEPT 2017



Gregory Rouan, MD, installed as the 2017-2018 **president of the Academy of Medicine of Cincinnati**

OCT 2017

Emily Dobbs, MS, BA (grant matching, manuscript and document editing services) hired as Research Associate with Academic Research



Services (ARS) to increase faculty and trainee support

NOV 2017

John Morris, MD, honored as Clinical Trialist of the Year



DOIM AY 2016-2017
Annual Research Report released

Vladimir Bogdanov, PhD, Jane Yu, PhD, and Kristin Hudock, MD

each highlighted as CoM **Gallery of Awardees** for receiving external grants awards of more than \$100,000 annually





ARS staff initiated **Grant Training sessions** to assist faculty and trainees in mastering the steps to submitting well planned, timely and competitive funding proposals



DEC 2017

Initiation of CoM A&F and DOIM pilot project to improve grant submission timeliness

DEC 2017

Frank McCormack, MD, received a four-year grant of \$1.275 million in direct costs from the National Heart Lung, Blood Institute for the research project "Pulmonary Epithelial Dynamics and Innate Host Defense"

FEBRUARY 2018

Philip Owens, PhD and Trisha Wise-Draper, MD, PhD, were chosen as recipients of the College of Medicine 2018 Research Rising Star Award



George Deepe, MD, received a **five-year grant of \$1.25 million** in direct costs from the National



Institute of Allergy and Infectious Diseases for the research project "HIF Regulation of Histoplasma Pathogenesis."

MARCH 2018

Robert Cohen, MD, Frank McCormack, MD and Carl Fichtenbaum, MD were each highlighted as College of Medicine's Gallery of Awardees for receiving grants totaling more than \$100,000 annually







APRIL 2018

Frank McCormack, MD, awarded the George Rieveschl Jr. Award for Distinguished Scientific Research by the University of Cincinnati

APRIL 2018

Bruce Yacyshyn, MD; Mary Beth Yacyshyn, PhD, Sakthivel Sadayappan, PhD, Jonathan Bernstein, MD, George Deepe, MD and Dylan Steen, MD were each recognized in the CoM Gallery of Awardees for receiving grants totaling over \$100,000 annually







The **Seventh Annual DOIM Research Symposium and Trainee Poster Competition** was held in collaboration with University of Cincinnati Research and Innovation Week and Alumni weekend.



A Medical Image Gallery and
Competition was added to the Annual
Research Symposium events

MAY 2018

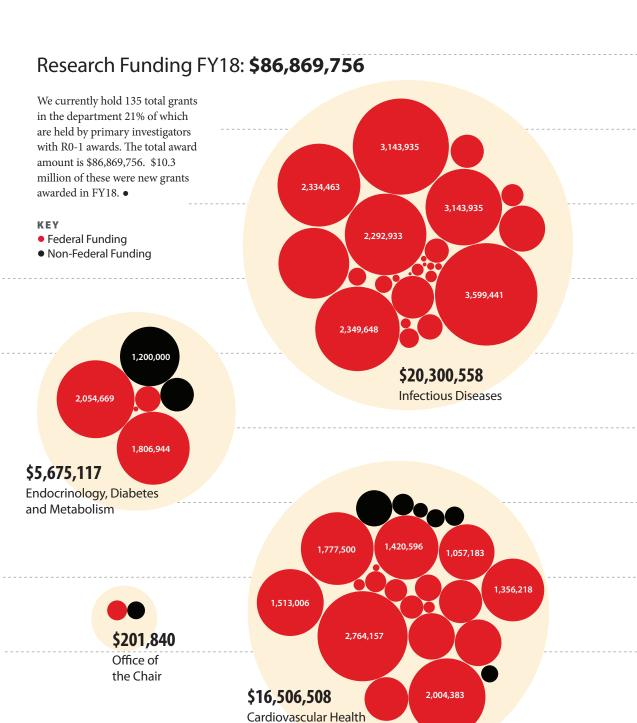
Robert Luke, MD, professor emeritus in the Department of Internal Medicine, honored as one of two recipients of the College of Medicine Daniel Drake Medal



JUNE 2018



Jason Blackard, PhD, named
Director of Medical Student
Research Initiatives in the
College of Medicine ●

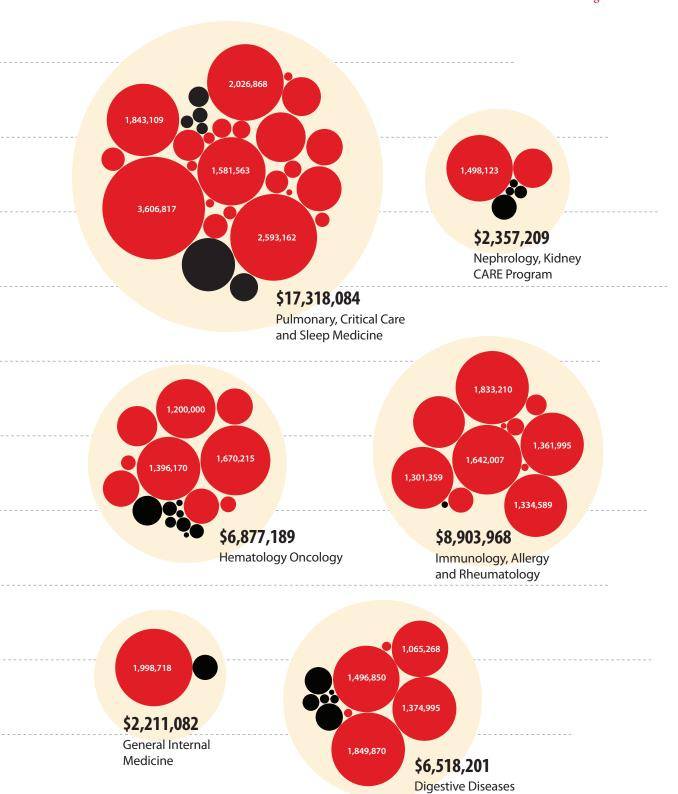


and Disease

New Funding FY18........\$10.3 million Submissions FY18.........\$135

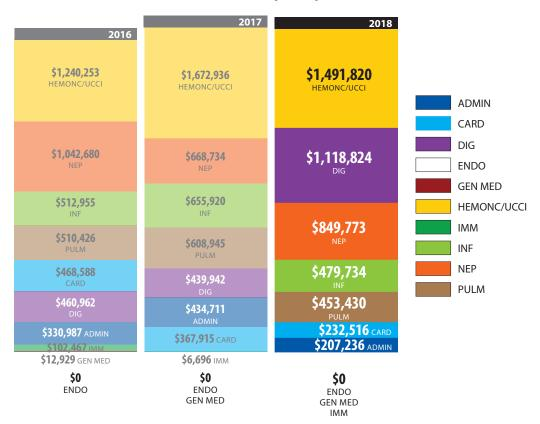
New Awards FY18.....37



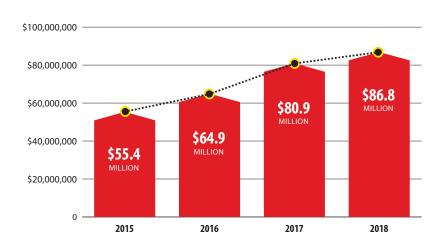




Clinical Trial Revenue FY18: \$4,833,333



Four Year Trend of Research Funding



2018 Daniel Drake Medal Recipient: Robert G. Luke, MD, MACP

The College of Medicine presented faculty member and longtime leader, Robert Luke, MD, UC emeritus professor of Internal Medicine and former chair of the Department of Internal Medicine, with the college's highest honor, the Daniel Drake Medal, on Saturday, May 19, 2018 during the college's annual Honors Day ceremonies.

The Drake Medal is given annually by the College of Medicine to living faculty or alumni for their outstanding and unique contributions to medical education, scholarship and research. The award was established in 1985 to honor the 200th birthday of Daniel Drake, MD, the founder of the Medical College of Ohio, the forerunner of the UC College of Medicine. Drake was one of the most influential physicians, educators and scientists of 19th century America.

Luke made great strides in the advancement of research and education in the UC Department of Internal Medicine. He served as chair from April 1988 until June 2004. During his tenure, he oversaw the creation of the nation's first teaching practice plan to allow reimbursement for educational activities by faculty. Luke also developed the first clinical reimbursement model for the department's clinicians and clinician-educators. He helped create the department's Educational Innovation Project, which develops new ways to improve residency education and patient care, and the Internal



Achieving the standard of excellence all of us strive to attain in our lives

Medicine Scholarly Training for Academic Research (IM-STAR) program, which mentors junior faculty and prepares them for academic research careers. An expert in hypertension and kidney disease, Luke has published 280 scientific papers and served as editor of the *American Journal of Kidney Disease*. He held previous faculty positions at the University of Alabama Birmingham and University of Kentucky. At the national level, he served as

President of the American Society of Nephrology and Chair of the Board of the American College of Physicians. He received his medical degree from Glasgow University in Scotland and completed a research fellowship at Yale University.

Luke's name, biography and photos will be added to the Daniel Drake Medal exhibit in the Medical Sciences Building on UC's medical campus. •

Team Science

The team of Laura Conforti, PhD, Trisha Wise-Draper, MD, PhD, and Edith Janssen, PhD, represents an outstanding example of transdisciplinary team science. In 2017, they were granted a Peer Review Cancer Research/Translational Team Science Award / Department of Defense (DOD) to study the role that ion channels, adenosine and CD244 play in mediating the resistance to anti-PD1 therapy in cancer. The DOD critique of their award included a comment, "Each investigator brings unique and overlapping skills to the project." Conforti, a professor in the Division of Nephrology, Kidney CARE Program, along with Wise-Draper, an assistant professor in the Division of Hematology Oncology, and Janssen, an associate professor in the Department of Pediatrics, offered a few insights about advancing cancer research with their transdisciplinary studies.

Left to right: Edith M. Janssen, PhD; Laura Conforti, PhD, and Trisha M. Wise-Draper, MD PhD W Health. **University of Cincinnat** Annual Research Report 2018 Each investigator brings her own expertise but all share a passion and devotion for new discovery. "We trust each other and we love what we do," explains Conforti. "Despite the challenges of a life devoted to research, we look forward to coming into work each day and this enthusiasm is shared by our research teams who similarly are devoted to their work. Our staff is fully committed to research, as they believe in the importance of the studies we are conducting and their potentials to translate into benefits for the patients.

"We would not be able to conduct this type of research, which relies on patient samples coming from the clinic any day of the week and at any time, without our team of investigators that are willing to spend long hours in the lab and to sacrifice their weekends to perform the experiments," says Conforti.

Janssen, also a researcher at Cincinnati Children's, agreed mutual trust allows work to proceed. "If I request something of my colleagues and they tell me it will be done, it gets done," says Janssen.

Wise-Draper, a graduate of the College of Medicine and a UC Health oncologist, says there is mutual respect among the trio with all being treated as equals. "Furthermore, it helps that I have a PhD and a MD," explains Wise-Draper. "With my PhD training, I can frequently appreciate more the hypothesisdriven studies of my two colleagues. In addition, having been trained in bench research, I can more readily grasp the feasibility of a given proposal. Our combined training backgrounds give us a sense of what is takes to complete projects; we have skills and experience needed to be successful particularly in a team setting."

The origins of this amazing team of scientists started with Conforti, who has expertise in ion channel signaling in lymphocytes, reaching out to Janssen, an expert in tumor immunology and flow cytometry, and to Wise-Draper, whose translational and clinical expertise has served the team well. Wise-Draper had access to clinical samples and would be the lynchpin for the clinical relevance of the preclinical arms. Janssen had working preclinical animal models that could lead to the development of the humanized

The age and experience difference does not create conflict or tension. In fact, they were all emphatic that they do not derive their success from this notion of creative tension. If there is tension, they would redefine it as a sense of internal anxiety to complete their agreed upon interrelated tasks in a timely fashion for their team.

mouse equivalents. A couple of pilot projects were submitted to the DOIM and the University of Cincinnati Cancer Institute (UCCI), and were funded a few years ago. The success of these pilots gave them the confidence to plan a larger project culminating in the DOD grant. Janssen

pointed out that the "pilot project also provided reassurance that they could work well together as a team."

Another advantageous feature of their team is having junior (Wise-Draper), middle (Janssen) and senior (Conforti) investigators working together. This has been instrumental in getting methods and techniques established in Wise-Draper's lab. Conforti, as the senior investigator, is the leader of the group, a mentor for Wise-Draper and frequently marshals the final submission application, contacts with the granting agency and performs administrative tasks avoiding unnecessary duplication. Interestingly, the age and experience difference does not create conflict or tension. In fact, they were all emphatic that they do not derive their success from this notion of creative tension. If there is tension, they would redefine it as a sense of internal anxiety to complete their agreed upon interrelated tasks in a timely fashion for their team.

They do not claim that it is easy but they enjoy what they do, synergize together in ways that reflect the current necessity of 21st century science and look forward to many more successful years together, contributing to advances in science. •

Women in Research

Melanie T. Cushion, PhD, is a tenured professor in the Division of Infectious Diseases; she has worked at UC in various capacities since 1981. Since August 2013, she has held the position of senior associate dean for research in the College of Medicine. At this time when there are still few women in positions of leadership in medical schools throughout the country and at the College of Medicine, Cushion has offered her thoughts about what it takes to be a successful researcher in today's competitive environment.



Cushion views research as an integral part of the tripartite mission of the College of Medicine.

"It sets us apart from all of the other medical complexes in the region and is a major strength of our institution," says Cushion, who views herself as an advocate for all research endeavors including discovery, translational, clinical, outcomes and social sciences.

"Without a strong pipeline at every point, the mission will suffer. We must be smart about how we direct our limited resources and create transdisciplinary teams that link all 13 of our colleges together. The university has a wealth of talent among its faculty and I am focusing on aggregating individuals to build teams and programs that reside outside the box and silos. I firmly believe that a broad definition of diversity, including thought, culture as well as ethnic backgrounds, improves research approaches and strategies."

Cushion is deeply involved as a researcher in preclinical drug development for anti-fungal agents. Her most recent research uses a quantitative systems pharmacology (QSP) approach, which incorporates computational models to predict interactions between a drug and its impact on the body's biological systems and disease agents, to develop new treatments for Pneumocystis pneumonia, a lethal infection in immunosuppressed patients.

Cushion's career pathway from a budding scientist to senior researcher and administrator in the College of Medicine has had a major unifying theme: perseverance.

As a young investigator during the 1980s, Cushion sought out established scientists for mentorship and guidance. She



was a postdoctoral fellow in the laboratory of Peter Walzer, MD, professor emeritus in the Division of Infectious Diseases. An excellent mentor, Walzer offered his support and Cushion was included on manuscripts and grants. During that era, Cushion found female role models in science a rarity. Reviewers of her research cited her need for independence in the field of discovery and she obliged by forging her own path into a different area of research. She initially taught as an instructor in the Department of Pathology and Laboratory Medicine for two years before joining the Department of Internal Medicine in 1985 and climbing the career ladder to become a tenured professor in 2001. Cushion was the first woman with a PhD to receive tenure in the Department of Internal Medicine.

Around that time, Cushion wanted to make a leadership contribution at the college. She was promoted to associate chair for research in the Department of Internal Medicine in 2006.

"I could affect the outcomes for more people," says Cushion. "Restricting myself to my own research projects was limiting in a sense. I thought the college was not recognizing investigators for their achievements. I wanted to set up a system in which success was promoted and the beneficiaries of internal support, whether it be funding, recognition or other mechanisms of support, would help those successful researchers to stay rather than leave."

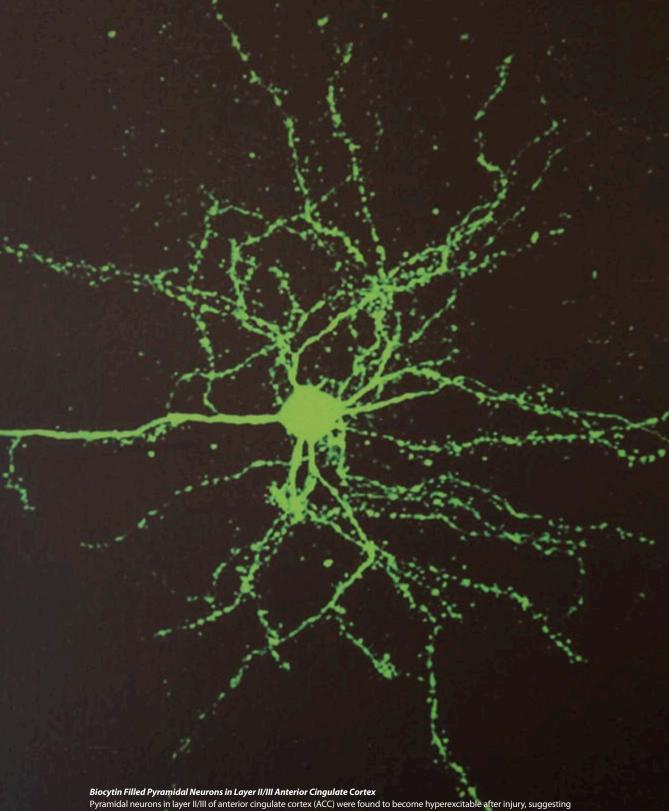
Cushion was selected for the Executive Leadership in Academic Medicine (ELAM) program in 2011. The program is an intensive one-year fellowship of leadership training offered at Drexel University. Specially developed for senior women faculty who demonstrate the greatest potential for assuming executive leadership positions at academic health centers within the next five years, the fellowship offers extensive coaching, networking and mentoring opportunities aimed at expanding the national pool of qualified women candidates.

The program's ability to offer mentorship and support remains vital, says Cushion, as women in the field of scientific discovery often encounter challenges their male colleagues don't experience, including:

- Lack of role models and support for women in a male-dominated environment
- The challenge of maintaining an adequate life-work balance
- Assertiveness not seen as a positive for women in leadership
- Extra difficulty of sustaining a research career as a PhD in a clinical department

Cushion says the "leaky pipeline thesis" or argument that women are more likely than men to leak from the science and engineering pipeline after college remains a concern.

"For women, it reaches a peak at the time of raising a family, particularly if you don't have a supportive partner or a department that allows for flexibility," says Cushion. •



Pyramidal neurons in layer II/III of anterior cingulate cortex (ACC) were found to become hyperexcitable after injury, suggesting higher order processing of pain within the limbic brain. Neurons were whole-cell patch clamped in brain slices and biocytin was injected through the patch pipette after recording biophysical properties of the membrane. Brain slices were then fixed in PFA (room temperature, 1 hour), incubated with streptavidin (1:300, Alexa Fluor 488) overnight, and imaged using a confocal microscope (Nikon Ti-E Inverted Microscope, A1 Confocal; Cincinnati Children's Confocal Core, 09/2017; Objective=20x; Single-line 488nm Argon).

CREDIT:

Sisi Chen, MD, MSc, Department of Anesthesiology, Steve Davidson lab





Division of

Cardiovascular Health and Disease

The Division of Cardiovascular Health and Disease is actively engaged in a broad range of research activities, ranging from fundamental science to population health. Our aspiration is to positively affect the health of patients and reduce health disparities in our community. Drs. Richard Becker and Dylan Steen have partnered with the UC Center for Health Informatics to create "Asclepius" and a new web- and app-based Clinical Study Patient Recruitment Software (CSPRS) technology.



Richard C. Becker, MD, FAHA DIVISION DIRECTOR

Research Focus Areas/Types:

Our scientists have realized major breakthroughs in predictive modeling, brain-heart signaling, myocardial structural protein genotype-phenotype associations and molecular regulators of blood pressure. Current projects include:

- Predictive modeling and advanced analytics in cardiovascular conditions
- Point-of-Purchase public health interventions
- Novel drug delivery and deployment systems
- Inotropic and lusitropic therapeutics
- Myosite and contractile protein signaling
- Microbiome and vascular disease

Investigators/Trainees:

Our researchers have been highly productive with each securing extramural funding. Two faculty received their first R01 and four received NIH R01 sub-awards. A new faculty member had five grants funded, including a highly competitive NCAI award. Collectively, the group has published over 50 papers in high-tiered medical journals. served on NIH, NSF, American Heart Association, Foundation and FDA study sections, special emphasis panels, scientific advisory panels, thesis committees and writing groups for national and international science organizations. Several faculty members are poised to license or commercialize their inventions or establish start-up companies.

Funding types:

- NIH
- American Heart Association
- UC Heart, Lung and Vascular Institute
- VA Medical Center
- UC College of Medicine and Department of Internal Medicine
- Industry
- Philanthropy

Mentoring:

Our researchers are currently mentoring five PhD candidates, six fellows, ten post-doctoral fellows and three internal medicine residents. Training the next generation of scientific researchers and physician-investigators is our passion and priority.

Collaborations:

The Division actively engages in research with other divisions and departments in the College of Medicine, as well as the College of Engineering, College of Pharmacy, College of Allied Health Sciences, College of Business, College of Design, Architecture, Art & Planning, Neuroscience Institute, Cancer Institute and Cincinnati Children's.

A Heart for Helping

Sakthivel Sadayappan, PhD, is committed to fighting a killer heart disease.

For Sakthivel Sadayappan, PhD, professor of cardiovascular health and disease, it was a long journey from a childhood studying by kerosene lamp in a southern Indian village to his current role as director of the Heart Branch of the UC Heart, Lung and Vascular Institute. But even as a child of cattle farmers, Sadayappan used his creativity to create games of the mud and sand that surrounded him in a place where rain poured down nine months out of the year.

"My imagination aroused my curiosity, but my worldview was

vastly limited," says Sadayappan, who also holds an MBA. "I certainly harbored no grandiose visions of what I could become."

Interested in science,
Sadayappan went to college,
eventually earning a PhD in
Germany. Throughout, his interest
in research deepened, particularly
in hypertrophic cardiomyopathy, a
genetic disease that causes heart
enlargement and sudden death
and can be identified by a genetic
mutation. "Some patients develop
the disease in their 20s, some later
on," Sadayappan says. "If you have
the mutation, then you will have


the disease down the road, but you don't know when. There is no real treatment."

Sadayappan came to UC to further his studies in 2016 because of the numerous clinical trials conducted around hypertrophic cardiomyopathy, he says, citing work by HLVI faculty members, David Feldman, MD, Jack Rubenstein, MD, and David Harris, MD, among others.

"I wanted to work side-by-side with clinicians," Sadayappan says. "A lot of clinicians at UC were enthusiastic about my studies and are helping me right now."

Sadayappan's long-term goal is simple: treat the patients.
Currently, he is working with industry in the lab on potential precision medicine platforms, where one of the eight genetic mutations that cause the disease is matched with a specific therapeutic treatment module.

"Before my retirement, I want to have found the therapy to treat hypertrophic cardiomyopathy," Sadayappan says.



DISCOVER & INNOVATE

Cardiovascular Health and Disease





Richard C. Becker, MD, MEd

Mabel Stonehill Endowed Professor of Medicine, Division Director Division of Cardiovascular Health and Disease

Our group is interested in new paradigms of thrombosis and vascular repair, including injury underlying atherosclerosis and malignancy-associated vascular injury. The platform for probes, imaging and intervention is based on oligonucleotide chemistry.

Key personnel: UC Heart, Lung and Vascular Institute Research Group **Collaborators:** Dylan Steen, MD; Sakthi Sadayappan, PhD; Donald Lynch, MD

Mentees: Shiv Viswanathan, PhD; Anandi Krishnan (Stanford)

 ✓ Yes, I am interested in taking on student research assistants.

richard.becker@uc.edu; med.uc.edu

Keywords:

Oligonucleotides

Antidotes

Drug development

Thrombosis

· Vascular repair



Keywords:

Sudden cardiac death

• Heart failure

Electrophysiology

Risk stratification

• Precision medicine

Artificial intelligence

..

Machine learning

 Personalized medicine

Deeptankar DeMazumder, MD, PhD

Assistant Professor of Medicine; Director of Precise Individualized Medicine (PrIMe), the HLVI Artificial Intelligence Center of Excellence Division of Cardiovascular Health and Disease

Our research is aimed at coming "full circle" from bench to bedside, by transforming clinical observations into testable research hypotheses, translating basic research findings into medical advances and testing novel treatment protocols in rigorous clinical trials. In 2017-18, we received 11 grants (AHA, NIH, Leducq, etc) for basic, translational and clinical projects, including spearheading AI-based personalized predictive analytics in the ICU.

Key personnel: Ginger Conway, MSN, CNP; Kenneth G. Parks, BSc; Kenneth

Eaton, PhD; Daniel Wendelken, BSCE

Collaborators: Steven R. Jones, MD (Johns Hopkins Medicine); Benjamin

Vaughan, PhD (UC Mathematics); Ali A. Minai, PhD (UC

Electrical Engineering)

Mentees: Tracie Lin, MD; Daiana Veira Cardozo, PhD; Rakhee Makhijia,

MD; Neha Reddy Sanagala, BSEE; Jeffrey Crocker, BSc;

Michael Hautman, BSCE

✓ Yes, I am interested in taking on student research assistants.

Mohamed A. Effat, MD

Professor of Clinical Medicine; Director, Interventional Cardiology Fellowship Program; Interventional Cardiology Section Division of Cardiovascular Health and Disease

My research explores the application of new fluid dynamics-based measures for determination of severity of aortic valve stenosis, while linking these parameters to long-term survival status. We have recently concluded a large clinical outcome study funded by a VA Merit Review Grant.

✓ Yes, I am interested in taking on student research assistants.

https://www.med.uc.edu/intmed/divisions/cardiovascular-health-disease/cardiovascular-directory/entire-directory/index/pubs/effatma



Keywords:

- Fluid dynamics
- · Blood flow
- · Aortic valve stenosis
- · Aortic valve disease

David Feldman, MD, PhD

Professor of Clinical Medicine; Director of Clinical Services and Director of Advanced Myocardial and Circulatory Services for UC Heart, Lung and Vascular Institute

Division of Cardiovascular Health and Disease

I am a heart failure clinician-scientist with a dedicated focus on translational research and improvements in clinical care through my research. I am interested in defining mechanisms of cardiac remodeling, G protein-couple receptor (GPCR) signaling, and the mechanisms involved in acute heart failure. My long-term goal is to improve heart failure management and reveal novel therapeutic options brought from the "bench" to the "bedside."

 ✓ Yes, I am interested in taking on student research assistants.

https://med.uc.edu/intmed/divisions/cardiovascular-health-disease/cardiovascular-directory/entire-directory/Index/Pubs/feldmads/



Kevwords:

- Acute heart failure
- Cardiac remodeling mechanisms
- G protein-couple receptor signaling



Highlights include 1) Optimization of diagnostic criteria using a CZT nuclear cardiac camera. 2) Nuclear cardiology testing with an anti-gravity treadmill in patients who are unable to exercise adequately on a conventional treadmill. 3) Detection of coronary artery disease with cardiac positron emission tomography using the novel radiotracer F18 flurpiridaz.

Key personnel: Rachael Mardis; Elonia Scott, CNMT; Cynthia Flischel ,CNMT **Collaborators:** Fahad Waqar MD; Patrick Daly, MD; Robert O'Donnell, MD

Mentees: Sagar Sanghvi, MD



Keywords:

- Nuclear cardiology
- Myocardial perfusion imaging



David Michael Harris, MDAssociate Professor of Clinical Medicine
Division of Cardiovascular Health and Disease

I am currently investigating the utility of baseline strain for identification of ischemia. My other projects have included MRI for the investigation of pericardial inflammation in patients with HIV.

Key personnel: Kim Labowsky, Karen Moore, Beth Newton

Collaborators: Dr. Sadayappan

Mentees: Dr. Jetty, Dr. Sanghvi, Dr. Haddox, Dr. Wells

Keywords:

- MRI
- Echocardography
- Strain
- Hemodynamics



Kevin J. Haworth, PhDAssistant Professor

Division of Cardiovascular Health and Disease

Our laboratory is leading the development of cavitation imaging to provide guidance for ultrasound-mediated drug delivery and ultrasound mechanical ablation of tissue. We also continue our investigations into ultrasound-mediated oxygen scavenging for inhibition of reperfusion injury.

Keywords:

- Ultrasound
- Physics
- Image-guided therapy
- Microdroplets
- · Reperfusion injury
- Undergraduate education

Key personnel: Haili Su, MD, PhD

Collaborators: Andrew Redington, MD; Christy Holland, PhD; John Lorenz, PhD

✓ Yes, I am interested in taking on student research assistants.

http://med.uc.edu/intmed/labs/haworth-lab/home

Christy K. Holland, PhD

Professor of Internal Medicine and Biomedical Engineering, Scientific Director, Heart, Lung, and Vascular Institute Division of Cardiovascular Health and Disease

I am actively looking for students and fellows to join the Image-guided Ultrasound Therapeutics Laboratories in the UC Cardiovascular Center. The goals of two recently funded NIH R01-funded projects are to develop echogenic agents with therapeutic loading to improve physiologic flow in the coronaries and peripheral circulation post stent deployment, and to develop a combined ablation and targeted thrombolytic histotripsy technique to lyse chronic thrombi in the deep veins. I enjoy working with industrial partners.

Key personnel: Himanshu Shekhar, Karla Mercado-Shekhar, Maxime Lafond,

Nuria Gonzalez, Robert Kleven

Collaborators: Kevin J. Haworth, PhD; David D. McPherson, MD; Kenneth B.

Bader, PhD

Mentees: Himanshu Shekhar, Karla Mercado-Shekhar, Maxime Lafond,

Nuria Gonzalez, Robert Kleven

 ✓ Yes, I am interested in taking on student research assistants.

https://www.med.uc.edu/ultrasound



Keywords:

- Stroke
- Cardiovascular disease
- Ultrasoundenhanced thrombolysis
- Ultrasound-mediated drug delivery
- Histotripsy

(ultrasound ablation)

Hina Jamali, MD

Assistant Professor of Clinical Medicine
Division of Cardiovascular Health and Disease

I completed my fellowship in cardiovascular diseases at the University of Cincinnati prior to joining the faculty. I specialize in diseases of the heart and blood vessels and manage complex cardiac conditions such as heart attacks and life-threatening, abnormal heartbeat rhythms. I recently completed the IMSTAR program, where I reported on cardiac imaging modalities available to diagnose cardiac autonomic dysfunction.

https://med.uc.edu/intmed/education/residency/intmed-directory/Index/Pubs/jamaliha?

Additional keywords: Abnormal heartbeat rhythm; Autonomic innervation



Keywords:

- Cardiac imaging
- Heart attack

Naseer Ahmed Khan, MD

Assistant Professor of Clinical Medicine
Division of Cardiovascular Health and Disease

We were able to publish three research papers based on our original clinical research. Two of the papers were published in the Journal of Nuclear Medicine as a quality improvement project involving the cutting edge CZT nuclear imaging camera acquired by the University of Cincinnati.

Key personnel: Zenith Jameia

Collaborators: Myron Gerson, MD; Dylan Steen, MD

 ✓ Yes, I am interested in taking on student research assistants.

Additional keywords: Statin; Transient ischemic dilation



Keywords:

- CZT
- Myocardial perfusion



Donald R. Lynch Jr., MDAssistant Professor of Clinical Medicine
Division of Cardiovascular Health and Disease

We are interested in studying the thromboinflammatory response among patients with valvular heart disease and ways to modulate it.

Key personnel: Neil Batra in Core Platelet Lab

Collaborators: Sakthi Sadayappan, PhD; Sean Davidson, PhD;

Phillip Owens III, PhD

Keywords Mentors: Richard Becker, MD; Susan Smyth, MD, PhD

Platelet functionThrombosis

Additional keywords: Inflammation; Cardiovascular Disease



Robert O'Donnell Jr., MD, MSc

Associate Professor of Clinical Medicine and Radiology Division of Cardiovascular Health and Disease

My research interests revolve around cardiac imaging modalities. My active research evaluates the presence and severity of cardiac involvement in amyloidosis using gadolinium enhanced cardiac MRI, evaluates the ability of advanced cardiac imaging (PET, CMR) to predict obstructive multi-vessel coronary artery disease, or makes an assessment of the prognostic and diagnostic value of cardiac PET/CT. I am also Vice Chief of Clinical Services-Ambulatory Care; Associate Director, Advanced Imaging and Cardiovascular Diagnostics

Keywords:

- Cardiac imaging modalities
- Amyloidosis
- Cardiac MRI
- PET
- CMR
- CT
- Obstructive multi-vessel coronary artery disease

✓ Yes, I am interested in taking on student research assistants.

https://med.uc.edu/radiology/department-directory/entire-directory/Index/Pubs/odonnert/

A. Phillip Owens III, PhD

Assistant Professor

Division of Cardiovascular Health and Disease

The focus of my laboratory is to examine the role of the gut microbiome and coagulation proteins in abdominal aortic aneurysm (AAA) and protease-activated receptor 2 (PAR2) in atherosclerosis. Biggest accomplishments in the past year: Our laboratory received an R01 to examine PAR2 in atherosclerosis and published a paper in ATVB demonstrating PAR2 deficiency attenuates dietinduced atherosclerosis. We are currently accepting undergraduates.

Key personnel: Shannon M. Jones and Stacey Bass, Lab Managers

Collaborators: Sean Davidson, PhD; David Hui, PhD; Michael Tranter, PhD;

Jack Rubinstein, MD; Anders Wanhainen, MD, PhD;

Dominique de Kleijn, PhD

Mentees: Kelsey Conrad, MS; Hannah Russell, BS; Megan Jay, BS;

Bailey Stone

✓ Yes, I am interested in taking on student research assistants.

https://med.uc.edu/intmed/divisions/cardiovascular-health-disease/cardiovascular-directory/entire-directory/index/pubs/owens2at



Keywords:

- Atherosclerosis
- Abdominal aortic aneurysms
- Coagulation proteins and proteases
- Thrombosis

Florence Rothenberg MS, MD, FACC

Associate Professor of Clinical Medicine
Division of Cardiovascular Health and Disease

This year I completed presidency for the American Federation of Medical Research, a national organization whose purpose is career development for medical investigators. I have been speaking nationally (Maine, California, Washington DC, Chicago, and Philadelphia) to spread awareness about our findings on Type 2 myocardial infarction in the critically ill, and completed work as local site investigator for the PRESERVE trial, published this year.

Collaborators: Michael Clay, MPH DC

Mentees: Nasrien Ibrahim, MD; Michael Jenkins, PhD; Anjul Davis, PhD



Keywords:

- Type2MI
- Obesity medicine
- Women in medicine

Jack Rubinstein, MD

Associate Professor of Medicine

Division of Cardiovascular Health and Disease

My laboratory focuses on translational science through our independent projects as well as through collaborations around campus.

Key personnel: Sheryl Koch, PhD

Collaborators: Hong-Sheng Wang, PhD; Alvaro Puga, PhD;

Sakthivel Sadayappan, PhD

✓ Yes, I am interested in taking on student research assistants.



Keywords:

- Cardiovascular disease
- TRP channels
- Heart failure
- Translational science



Sakthivel Sadayappan, PhD, MBAProfessor of Medicine
Division of Cardiovascular Health and Disease

Our current research studies focus on how environmental factors such as diet, stress and sedentary lifestyles impact the heart health of South Asian descendants carrying genetic defects in the MYBPC3 gene. Recently, we identified a new subset of a genetic defect in South Asians who live in the United States that is associated with heart disease. To advance the project, we continue to hire pre- and post-doctoral fellows and research assistants.

Keywords:

• Heart failure

Cardiomyopathies

 Myocardial infarction

Inflammation

Key personnel: Lisa A. Martin; Angela Tayor; James McNamara, PhD;

Rohit Singh, PhD; Mohammed Arif, PhD;

Jennifer Schwanekamp, PhD; Shiv Kumar Viswanathan, PhD;

Tae Song, PhD

Collaborators: Litsa Kranias, PhD; Jack Rubinstein, MD; Yi-Gang Wang, PhD;

David Harris, MD; Jeff Molkentin, PhD; Burns Blaxall, PhD;

Doug Millay, PhD

Mentees: Mohit Kumar, Remon Azer

 ✓ Yes, I am interested in taking on student research assistants.

www.sadayappanlab.org



Yukitaka Shizukuda, MD, PhDProfessor, Clinical Medicine

Division of Cardiovascular Health and Disease

I am currently heavily involved in development of comprehensive cardiac imaging service at the Cincinnati VA Medical Center to make the facility able to host advanced cardiac imaging research. In addition, I am working to develop research projects in the areas that need collaboration of Pulmonary and Sleep Medicine.

Keywords:

 Cardiovascular diseases

Cardiac imaging

 Genetic cardiac diseases Key personnel: Jean Elwing, MD, Pulmonary and Sleep Medicine

Collaborators: Douglas Rosing, MD, NHLBI-NIH

Dylan L. Steen MD, MS

Assistant Professor of Clinical Medicine, Director of Clinical Trials and Population Health Research, UC Heart, Lung, and Vascular Institute Division of Cardiovascular Health and Disease

During the past 12 months, we have received grant funding from both Amgen and Kroger for multiyear projects. Each project involves multiple external collaborating academic institutions.

Key personnel: Robert "Nate" Helsley, PhD, Project Director for Retail-based

Research

Collaborators: Sarah Couch, PhD; Mark Eckman, MD;

Michael Magazine, PhD; Sakthivel Sadayappan, PhD;

Brett Harnett

Mentees: Francesca Urbina, Stacey Gomes, Sarma Singam

✓ Yes, I am interested in taking on student research assistants.

https://www.ncbi.nlm.nih.gov/sites/myncbi/1rAmJALaXBaQ0/bibliography/41440790/public/?sort=date&direction=descending



Keywords:

- Retail
- Preventive cardiology
- Atherosclerosis
- Familial hypercholesterolemia
- Software development
- Risk models
- Medication adherence
- Ambulatory medicine

Michael Tranter, PhD

Assistant Professor

Division of Cardiovascular Health and Disease

My lab studies the molecular mechanisms of cardiometabolic disease. Specifically, ongoing projects in the lab are centered around post-transcriptional gene regulation by the RNA binding protein Human antigen R (HuR) in the setting of (1) pathological left ventricular hypertrophy and fibrosis in response to cardiac pressure overload and (2) the metabolism and thermogenesis of brown adipose tissue.

Key Personnel: Sarah R. Anthony, BS, Senior Research Assistant;

Samuel Slone, BS, PhD Candidate, Systems Biology and

Physiology; Lisa C. Green, BS, PhD Candidate, Pharmacology

Collaborators: A. Phillip Owens, PhD; John N. Lorenz, PhD;

Josh B. Benoit, PhD

https://med.uc.edu/pathobiology/faculty/Index/Pubs/trantemc



Keywords:

- Cardiovascular disease
- Hypertrophy
- Fibrosis
- Brown adipose tissue
- Post-
- transcriptional gene regulation

DISCOVER & INNOVATE

Cardiovascular Health and Disease

PUBLICATIONS July 1, 2017 thru June 30, 2018

- K. R. Lattwein, H. Shekhar, W. J. B. van Wamel, T. Gonzalez, A. B. Herr, C. K. Holland, K. Kooiman, "An in vitro proof-of-principle study of sonobactericide," Scientific Reports 3:3411 (2018), http://dx.doi.org/10.1038/s41598-018-21648-8.
- 2 H. Shekhar, N. J. Smith, J. L. Raymond, C. K. Holland, "Effect of temperature on the size distribution, shell properties, and stability of Definity®, Ultrasound Med Biol 44:434-446 (2018), https://doi.org/10.1016/j.ultrasmedbio.2017.09.021.
- K. B. Bader, K. J. Haworth, A. D. Maxwell, C. K. Holland, "Post hoc analysis of passive cavitation imaging for classification of histotripsy-induced liquefaction in vitro," IEEE T Med Imaging 37:106-115 (2018), http://dx.doi.org/10.1109/TMI.2017.2735238.
- 4 S. Huang, H. Shekhar, C. K. Holland, "Comparative lytic efficacy of rt-PA and ultrasound in porcine versus human clots," PLOS ONE 12:e0177786 (2017), http:// dx.doi.org/10.1371/journal.pone.0177786.
- Viswanathan SK, Puckelwartz MJ, Mehta A, Ramachandra CJA, Jagadeesan A, Danielson RF-5, Bhat RV, Wong P, Kandoi S, Schwanekamp JA, Kuffel G, Pesce LL, Zilliox MJ, Durai NB, Verma Molokie RE, Suresh DP, Khoury PR, Thomas A, Sanagala T, Tang HC, Becker RC, Knöll R, Shim W, McNally EM, and Sadayappan S. Association of cardiomyopathy with MYBPC3 D389V and MYBPC3∆25bp intronic deletion in South Asian Descendants. JAMA Cardiol, 2018 3(6): 481-488.
- 6 Sadayappan S. My life, My heart and My(osin) binding protein-C. Circ Res. 2018;122:918-920.
- Springer TI, Johns CW, Cable J, Lin BL, Sadayappan S and Finley NL. Calcium-dependent interaction occurs between slow skeletal myosin binding protein-C and calmodulin. Magnetochemistry 2018, 4(1): 1; doi:10.3390/magnetochemistry4010001
- 8 Smyrnias I, Goodwin N, Wachten D, Skogestad J, Aronsen JM, Robinson EL, Demydenko K, Segonds-Pichon A, Oxley D, Sadayappan S, Sipido K, Bootman MD, Llewelyn Roderick H. Contractile responses to endothelin-1 are regulated by PKC phosphorylation of cardiac myosin binding protein-C in rat ventricular myocytes. J Mol Cell Cardiol. 2018 pii: S0022-2828(18)30046-4 PMID: 29470978
- 9 Huang W, Feng Y, Liang J, Yu H, Wang C, Wang B, Wang M, Jiang L, Meng W, Cai W, Medvedovic M, Chen J, Paul C, Davidson WS, **Sadayappan S**, Stambrook PJ, Yu XY, Wang Y. Loss of microRNA-128 promotes cardiomyocyte proliferation and heart regeneration. Nat Commun. 2018 9(1):700 PMCID: PMC5816016
- 10 Lin BL, Li A, Mun JY, Previs MJ, Previs SB, Campbell SG, Dos Remedios CG, Tombe PP, Craig R, Warshaw DM, Sadayappan S. Skeletal myosin binding protein-C isoforms regulate thin filament activity in a Ca2+dependent manner. Sci Rep. 2018 8(1):2604 PMCID: PMC5805719

- 11 Robbins N, Gilbert M, Kumar M, McNamara JW, Daly P, Koch SE, Conway G, Effat M, Woo JG, Sadayappan S, Rubinstein J. Probenecid improves cardiac function in patients with heart failure with reduced ejection fraction in vivo and cardiomyocyte calcium sensitivity in vitro. J Am Heart Assoc. 2018 7(2) PMID: 29331959
- 12 Viswanathan SK, Sanders HK, McNamara JW, Jagadeesan A, Jahangir A, Tajik AJ, Sadayappan S. Hypertrophic cardiomyopathy clinical phenotype is independent of gene mutation and mutation dosage. PLoS One. 2017 12(11):e0187948 PMCID: PMC5679632
- 13 Arif M, Pandey R, Alam P, Jiang S, Sadayappan S, Paul A, Ahmed RPH. MicroRNA-210-mediated proliferation, survival, and angiogenesis promote cardiac repair post myocardial infarction in rodents. J Mol Med (Berl). 2017 95(12):1369-1385 PMID: 28948298
- 14 Grimes KM, Barefield DY, Kumar M, McNamara JW, Weintraub ST, de Tombe PP, Sadayappan S, Buffenstein R. The naked mole-rat exhibits an unusual cardiac myofilament protein profile providing new insights into heart function of this naturally subterranean rodent. Manuscript accepted for publication in Pflugers Archiv. 2017; 469(12):1603-1613 PMID: 28780592
- 15 **Sadayappan S.** The myofilament field revisited in the age of cellular and molecular biology. Circ Res. 2017 121(6):601-603 PMCID: PMC5658034
- 16 Tong CW, Dusio GF, Govindan S, Johnson DW, Kidwell DT, De La Rosa LM, Rosas PC, Liu Y, Ebert E, Newell-Rogers MK, Michel JB, Trzeciakowski JP, Sadayappan S. Usefulness of released cardiac myosin binding protein-C as a predictor of cardiovascular events. Am J Cardiol. 2017; 120(9):1501-1507 PMID: 28847594
- 17 **Sadayappan S.** Cardiovascular early careers: past and future. Circ Res 2017 (121):100-102 PMCID: 28684620
- 18 Lynch TL, Kuster DWD, Gonzalez B, Balasubramanian N, Nair N, Day S, Calvino JE, Tan Y, Liebetrau C, Troidl C, Hamm CW, Güçlü A, McDonough B, Marian AJ, van der Velden J, Seidman CE, Huggins GS and Sadayappan S. Cardiac Myosin Binding Protein-C Autoantibodies are potential early indicators of cardiac dysfunction and patient outcome in Acute Coronary Syndrome. JACC: Basic Transl Sci. 2017 (2): 122-131 PMCID: PMC5460768
- 19 Lin BL, Song T, Sadayappan S. Myofilaments: Movers and Rulers of the Sarcomere. Compr Physiol. 2017 7(2):675-692.
- 20 Lynch TL 4th, Ismahil MA, Jegga AG, Zilliox MJ, Troidl C, Prabhu SD, Sadayappan S. Cardiac inflammation in genetic dilated cardiomyopathy caused by MYBPC3 mutation. J Mol Cell Cardiol. 2017 102:83-93. PMCID: PMC5316303.
- 21 Liu GS, Gardner G, Adly G, Jiang M, Cai WF, Lam CK, Alogaili F, Robbins N, Rubinstein J, Kranias EG. A novel human S10F-Hsp20 mutation induces lethal peripartum cardiomyopathy. J Cell Mol Med. 2018 May 15. doi: 10.1111/jcmm.13665. [Epub ahead of print] PubMed PMID: 29761889; PubMed Central PMCID: PMC6050507.

- Zhong B, Rubinstein J, Ma S, Wang DH. Knockout of TRPV1 Exacerbates Left Ventricular Diastolic Dysfunction Induced by A High-fat Diet in Mice. Cardiovasc Hematol Disord Drug Targets. 2018 May 3. doi: 10.2 174/1871529X18666180503124538. [Epub ahead of print] PubMed PMID: 29732984.
- 23 Koch SE, Nieman ML, Robbins N, Slone S, Worley M, Green LC, Chen Y, Barlow A, Tranter M, Wang H, Lorenz JN, Rubinstein J. Tranilast Blunts the Hypertrophic and Fibrotic Response to Increased Afterload Independent of Cardiomyocyte Transient Receptor Potential Vanilloid 2 Channels. J Cardiovasc Pharmacol. 2018 Jul;72(1):40-48. doi: 10.1097/FJC.0000000000000588. PubMed PMID: 29688911; PubMed Central PMCID: PMC6033629.
- 24 Zhong B, Rubinstein J, Ma S, Wang DH. Genetic ablation of TRPV1 exacerbates pressure overload-induced cardiac hypertrophy. Biomed Pharmacother. 2018 Mar;99:261-270. doi: 10.1016/j.biopha.2018.01.065. PubMed PMID: 29334670.
- Robbins N, Gilbert M, Kumar M, McNamara JW, Daly P, Koch SE, Conway G, Effat M, Woo JG, Sadayappan S, Rubinstein J. Probenecid Improves Cardiac Function in Patients With Heart Failure With Reduced Ejection Fraction In Vivo and Cardiomyocyte Calcium Sensitivity In Vitro. J Am Heart Assoc. 2018 Jan 13;7(2). pii: e007148. doi: 10.1161/JAHA.117.007148. PubMed PMID: 29331959; PubMed Central PMCID: PMCS850150.
- 26 Bidwell PA, Liu GS, Nagarajan N, Lam CK, Haghighi K, Gardner G, Cai WF, Zhao W, Mugge L, Vafiadaki E, Sanoudou D, Rubinstein J, Lebeche D, Hajjar R, Sadoshima J, Kranias EG. HAX-1 regulates SERCA2a oxidation and degradation. J Mol Cell Cardiol. 2018 Jan;114:220-233. doi: 10.1016/j.yjmcc.2017.11.014. Epub 2017 Nov 21. PubMed PMID: 29169992; PubMed Central PMCID: PMC5801168.
- 27 Liu GS, Zhu H, Cai WF, Wang X, Jiang M, Essandoh K, Vafiadaki E, Haghighi K, Lam CK, Gardner G, Adly G, Nicolaou P, Sanoudou D, Liang Q, Rubinstein J, Fan GC, Kranias EG. Regulation of BECN1-mediated autophagy by HSPB6: Insights from a human HSPB6(S10F) mutant. Autophagy. 2018;14(1):80-97. doi: 10.1080/15548627.2017.1392420. Epub 2018 Jan 29. PubMed PMID: 29157081; PubMed Central PMCID: PMC5846551.
- 28 Wang Q, Fan Y, Kurita H, Jiang M, Koch S, Rao MB, Rubinstein J, Puga A. Aryl Hydrocarbon Receptor Ablation in Cardiomyocytes Protects Male Mice From Heart Dysfunction Induced by NKX2.5 Haploinsufficiency. Toxicol Sci. 2017 Nov 1;160(1):74-82. doi: 10.1093/toxsci/kfx164. PubMed PMID: 28973413; PubMed Central PMCID: PMC5837197.
- 29 Orr-Asman MA, Chu Z, Jiang M, Worley M, LaSance K, Koch SE, Carreira VS, Dahche HM, Plas DR, Komurov K, Qi X, Mercer CA, Anthony LB, Rubinstein J, Thomas HE. mTOR Kinase Inhibition Effectively Decreases Progression of a Subset of Neuroendocrine Tumors that Progress on Rapalog Therapy and Delays Cardiac Impairment. Mol Cancer Ther. 2017 Nov;16(11):2432-2441. doi: 10.1158/1535-7163.MCT-17-0058. Epub 2017 Sep 1. PubMed PMID: 28864682.

- Alshahrani S, Rapoport RM, Zahedi K, Jiang M, Nieman M, Barone S, Meredith AL, Lorenz JN, Rubinstein J, Soleimani M. The non-diuretic hypotensive effects of thiazides are enhanced during volume depletion states. PLoS One. 2017 Jul 18;12(7):e0181376. doi: 10.1371/journal.pone.0181376. eCollection 2017. PubMed PMID: 28719636; PubMed Central PMCID: PMC5515454.
- 31 Jones S, Mann A, Worley MC, Fulford L, Hall D, Karani R, Jiang M, Robbins N, Rubinstein J, Koch SE. The role of transient receptor potential vanilloid 2 channel in cardiac aging. Aging Clin Exp Res. 2017 Oct;29(5):863-873. doi: 10.1007/s40520-016-0663-x. Epub 2016 Nov 1. PubMed PMID: 27804106.
- 32 Steen DL, Umez-Eronini AA, Guo J, Khan N, Cannon CP. The effect of fasting status on lipids, lipoproteins, and inflammatory biomarkers assessed after hospitalization for an acute coronary syndrome: Insights from PROVE IT-TIMI 22. Clin Cardiol. 2018 Jan;41(1):68-73. doi: 10.1002/clc.22851. Epub 2017 Dec 28. PubMed PMID: 29283450.
- Jameria ZA, Abdallah M, Fernandez-Ulloa M, O'Donnell R, Dwivedi AK, Washburn E, **Khan N**, Khaleghi M, Kalakota N, Gerson MC. Analysis of stress-only imaging, comparing upright and supine CZT camera acquisition to conventional gamma camera images with and without attenuation correction, with coronary angiography as a reference. J Nucl Cardiol. 2018 Apr;25(2):540-549. doi: 10.1007/s12350-017-0781-7. Epub 2017 Jan 20. PubMed PMID: 28108979.
- Jameria ZA, Abdallah M, Dwivedi A, Washburn E, Khan N, Khaleghi M, Kalakota N, Gerson MC. Computer derived transient ischemic dilation ratio for identifying extensive coronary artery disease using a CZT camera and imaging in the upright position. J Nucl Cardiol. 2017 Oct;24(5):1702-1708. doi: 10.1007/s12350-016-0515-2. Epub 2016 Jun 16. PubMed PMID: 27311453.
- 35 Reyes HA, Paquin JJ, Harris DM. Pheochromocytoma, "the Great Masquerader," Presenting as Severe Acute Decompensated Heart Failure in a Young Patient. Case Rep Cardiol. 2018 Apr 29;2018:8767801. doi: 10.1155/2018/8767801. eCollection 2018. PubMed PMID: 29854474; PubMed Central PMCID: PMC5949188.
- Daly P, Kayse R, Rudick S, Robbins N, Scheler J, Harris D, O'Donnell R, Dwivedi AK, Gerson MC. Feasibility and safety of exercise stress testing using an antigravity treadmill with Tc-99m tetrofosmin single-photon emission computed tomography (SPECT) myocardial perfusion imaging: A pilot non-randomized controlled study. J Nucl Cardiol. 2017 Aug 31. doi: 10.1007/s12350-017-1045-2.[Epub ahead of print] PubMed PMID: 28861743.
- Jones SM, Mann A, Conrad K, Saum K, Hall DE, McKinney LM, Robbins N, Thompson J, Peairs AD, Camerer E, Rayner KJ, Tranter M, Mackman N, Owens AP 3rd. PAR2 (Protease-Activated Receptor 2) Deficiency Attenuates Atherosclerosis in Mice. Arterioscler Thromb Vasc Biol. 2018 Jun;38(6):1271-1282. doi: 10.1161/ATVBAHA.117.310082. Epub 2018 Mar 29. PubMed PMID: 29599135.

DISCOVER & INNOVATE Cardiovascular Health and Disease

PUBLICATIONS CONTINUED

- 38 Saum K, Campos B, Celdran-Bonafonte D, Nayak L, Sangwung P, Thakar C, Roy-Chaudhury P, Owens AP lii PhD. Uremic Advanced Glycation End Products and Protein-Bound Solutes Induce Endothelial Dysfunction Through Suppression of Krüppel-Like Factor 2. J Am Heart Assoc. 2018 Jan 4;7(1). pii: e007566. doi: 10.1161/ JAHA.117.007566. PubMed PMID: 29301761; PubMed Central PMCID: PMC5778969.
- 39 Kopec AK, Abrahams SR, Thornton S, Palumbo JS, Mullins ES, Divanovic S, Weiler H, Owens AP 3rd, Mackman N, Goss A, van Ryn J, Luyendyk JP, Flick MJ. Thrombin promotes diet-induced obesity through fibrin-driven inflammation. J Clin Invest. 2017 Aug 1;127(8):3152-3166. doi: 10.1172/JCl92744. Epub 2017 Jul 24. PubMed PMID: 28737512; PubMed Central PMCID: PMC5531415.
- 40 Robbins N, Gilbert M, Kumar M, McNamara JW, Daly P, Koch SE, Conway G, Effat M, Woo JG, Sadayappan S, Rubinstein J. Probenecid Improves Cardiac Function in Patients With Heart Failure With Reduced Ejection Fraction In Vivo and Cardiomyocyte Calcium Sensitivity In Vitro. J Am Heart Assoc. 2018 Jan 13;7(2). pii: e007148. doi: 10.1161/JAHA.117.007148. PubMed PMID: 29331959; PubMed Central PMCID: PMC5850150.
- 41 Daly P, Kayse R, Rudick S, Robbins N, Scheler J, Harris D, O'Donnell R, Dwivedi AK, Gerson MC. Feasibility and safety of exercise stress testing using an antigravity treadmill with Tc-99m tetrofosmin single-photon emission computed tomography (SPECT) myocardial perfusion imaging: A pilot non-randomized controlled study. J Nucl Cardiol. 2017 Aug 31. doi: 10.1007/s12350-017-1045-2. [Epub ahead of print] PubMed PMID: 28861743.
- 42 Jameria ZA, Abdallah M, Fernandez-Ulloa M, O'Donnell R, Dwivedi AK, Washburn E, Khan N, Khaleghi M, Kalakota N, Gerson MC. Analysis of stress-only imaging, comparing upright and supine CZT camera acquisition to conventional gamma camera images with and without attenuation correction, with coronary angiography as a reference. J Nucl Cardiol. 2018 Apr;25(2):540-549. doi: 10.1007/s12350-017-0781-7. Epub 2017 Jan 20. PubMed PMID: 28108979.
- 43 Chen ST, Hellkamp AS, Becker RC, Berkowitz SD, Breithardt G, Fox KAA, Hacke W, Halperin JL, Hankey GJ, Mahaffey KW, Nessel CC, Piccini JP, Singer DE, Patel MR. Impact of polyvascular disease on patients with atrial fibrillation: Insights from ROCKET AF. Am Heart J. 2018 Jun;200:102-109. doi: 10.1016/j. ahj.2018.02.013. Epub 2018 Feb 27. PubMed PMID: 29898836.
- 44 Scirica BM, Bansilal S, Davoudi F, Armstrong PW, Clare RM, Schulte PJ, Pieper KS, Becker RC, James SK, Storey RF, Steg PG, Held C, Himmelmann A, Mahaffey KW, Wallentin L, Cannon CP; PLATO Steering Committee and Investigators. Safety of ticagrelor in patients with baseline conduction abnormalities: A PLATO (Study of Platelet Inhibition and Patient Outcomes) analysis. Am Heart J. 2018 Aug;202:54-60. doi: 10.1016/j. ahj.2018.04.020. Epub 2018 May 7. PubMed PMID: 29859968.

- 45 Parker WAE, Eriksson N, Becker RC, Voora D, Åkerblom A, Himmelmann A, James SK, Wallentin L, Storey RF; PLATO Investigators. Equilibrative nucleoside transporter 1 gene polymorphisms and clinical outcomes following acute coronary syndromes: findings from the PLATelet inhibition and patient Outcomes (PLATO) study. Platelets. 2018 May 31:1-10. doi: 10.1080/09537104.2018.1478404. [Epub ahead of print] PubMed PMID: 29851527.
- Viswanathan SK, Puckelwartz MJ, Mehta A, Ramachandra CJA, Jagadeesan A, Fritsche-Danielson R, Bhat RV, Wong P, Kandoi S, Schwanekamp JA, Kuffel G, Pesce LL, Zilliox MJ, Durai UNB, Verma RS, Molokie RE, Suresh DP, Khoury PR, Thomas A, Sanagala T, Tang HC, Becker RC, Knöll R, Shim W, McNally EM, Sadayappan S. Association of Cardiomyopathy With MYBPC3 D389V and MYBPC3∆25bpIntronic Deletion in South Asian Descendants. JAMA Cardiol. 2018 Jun 1;3(6):481-488. doi: 10.1001/jamacardio.2018.0618. PubMed PMID: 29641836; PubMed Central PMCID: PMC6054452.
- 47 Barnett AS, Cyr DD, Goodman SG, Levitan BS, Yuan Z, Hankey GJ, Singer DE, **Becker RC**, Breithardt G, Berkowitz SD, Halperin JL, Hacke W, Mahaffey KW, Nessel CC, Fox KAA, Patel MR, Piccini JP. Net clinical benefit of rivaroxaban compared with warfarin in atrial fibrillation: Results from ROCKET AF. Int J Cardiol. 2018 Apr 15;257:78-83. doi: 10.1016/j.ijcard.2017.06.110. PubMed PMID: 29506743.
- 48 Storey RF, Ardissino D, Vignali L, Cairns R, Becker RC, Cannon CP, Mahaffey KW, Himmelmann A, Katus HA, James SK, Wallentin L; PLATO Investigators. Ischaemic Events and Stent Thrombosis following Planned Discontinuation of Study Treatment with Ticagrelor or Clopidogrel in the PLATO Study. Thromb Haemost. 2018 Feb;118(2):427-429. doi: 10.1160/TH17-05-0355. Epub 2018 Jan 29. PubMed PMID: 29443375.
- 49 Becker RC, Sexton T, Smyth SS. Translational Implications of Platelets as Vascular First Responders. Circ Res. 2018 Feb 2;122(3):506-522. doi: 10.1161/CIRCRE-SAHA.117.310939. Review. PubMed PMID: 29420211; PubMed Central PMCID: PMC5808568.
- 50 Kochar A, Hellkamp AS, Lokhnygina Y, Jones WS, Becker RC, Berkowitz SD, Breithardt G, Fox KAA, Halperin JL, Hankey GJ, Mahaffey KW, Nessel CC, Singer DE, Piccini JP, Patel MR. Efficacy and safety of rivaroxaban compared with warfarin in patients with carotid artery disease and nonvalvular atrial fibrillation: Insights from the ROCKET AF trial. Clin Cardiol. 2018 Jan;41(1):39-45. doi: 10.1002/clc.22846. Epub 2018 Feb 1. PubMed PMID: 29389037.
- 51 Becker RC. A legacy of words. J Thromb Thrombolysis. 2018 Feb;45(2):197-199. doi: 10.1007/s11239-018-1615-4. PubMed PMID: 29368075.

- 52 Ueland T, Åkerblom A, Ghukasyan T, Michelsen AE, Aukrust P, Becker RC, Bertilsson M, Himmelmann A, James SK, Siegbahn A, Storey RF, Kontny F, Wallentin L; PLATO (Platelet Inhibition and Patient Outcomes) Trial Investigators. Osteoprotegerin Is Associated With Major Bleeding But Not With Cardiovascular Outcomes in Patients With Acute Coronary Syndromes: Insights From the PLATO (Platelet Inhibition and Patient Outcomes) Trial. J Am Heart Assoc. 2018 Jan 12;7(2). pii: e007009. doi: 10.1161/JAHA.117.007009. PubMed PMID: 29330256; PubMed Central PMCID: PMC5850148.
- 53 Chen ST, Hellkamp AS, Becker RC, Berkowitz SD, Breithardt G, Fox KAA, Hacke W, Halperin JL, Hankey GJ, Mahaffey KW, Nessel CC, Piccini JP, Singer DE, Patel MR. Outcome of Patients Receiving Thrombolytic Therapy While on Rivaroxaban for Nonvalvular Atrial Fibrillation (from Rivaroxaban Once Daily Oral Direct Factor Xa Inhibition Compared With Vitamin K Antagonism for Prevention of Stroke and Embolism Trial in Atrial Fibrillation). Am J Cardiol. 2017 Nov 15;120(10):1837-1840. doi: 10.1016/j.amjcard.2017.07.095. Epub 2017 Aug 7. PubMed PMID: 28886856.
- 54 Jiang R, Babyak MA, Brummett BH, Hauser ER, Shah SH, Becker RC, Siegler IC, Singh A, Haynes C, Chryst-Ladd M, Craig DM, Williams RB. Brain-derived neurotrophic factor rs6265 (Val66Met) polymorphism is associated with disease severity and incidence of cardiovascular events in a patient cohort. Am Heart J. 2017 Aug;190:40-45. doi: 10.1016/j.ahj.2017.05.002. Epub 2017 May 18. PubMed PMID: 28760212; PubMed Central PMCID: PMC5635658.
- 55 Washam JB, Hellkamp AS, Lokhnygina Y, Piccini JP, Berkowitz SD, Nessel CC, Becker RC, Breithardt G, Fox KAA, Halperin JL, Hankey GJ, Mahaffey KW, Singer DE, Patel MR; ROCKET AF Steering Committee and Investigators. Efficacy and Safety of Rivaroxaban Versus Warfarin in Patients Taking Nondihydropyridine Calcium Channel Blockers for Atrial Fibrillation (from the ROCKET AF Trial). Am J Cardiol. 2017 Aug 15;120(4):588-594. doi: 10.1016/j.amjcard.2017.05.026. Epub 2017 May 29. PubMed PMID: 28645473.
- 56 Lowenstern A, Storey RF, Neely M, Sun JL, Angiolillo DJ, Cannon CP, Himmelmann A, Huber K, James SK, Katus HA, Morais J, Siegbahn A, Steg PG, Wallentin L, Becker RC; PLATO Investigators. Platelet-related biomarkers and their response to inhibition with aspirin and p2y(12)-receptor antagonists in patients with acute coronary syndrome. J Thromb Thrombolysis. 2017 Aug;44(2):145-153. doi: 10.1007/s11239-017-1516-y. PubMed PMID: 28608165.
- 57 Sun Y, Hu D, Stevens S, Lokhnygina Y, Becker RC, Berkowitz SD, Breithardt G, Hacke W, Halperin JL, Hankey GJ, Mahaffey KW, Nessel CC, Piccini JP, Singer DE, Fox KAA, Patel MR. Efficacy and safety of rivaroxaban versus warfarin in patients from mainland China with nonvalvular atrial fibrillation: A subgroup analysis from the ROCKET AF trial. Thromb Res. 2017 Aug;156:184-190. doi: 10.1016/j.thromres.2017.04.010. Epub 2017 Apr 13. PubMed PMID: 28433206.

- 58 Mark J. Schulz, Guangfeng Hou, Vianessa Ng, Massoud Rabiee, Marc Cahay, Sumeet Chaud- hary, Dustin Lindley, Devika Chauhan, Michael Paine, Dineshwaran Vijayakumar, Chenhao Xu, Zhangzhang Yin, Kevin J. Haworth, Yijun Liu, Murali Sundaram, Weifeng Li, David Mast, Vesselin N. Shanov. (2017). Science to commercialization of carbon nanotube sheet and yarn. WSEAS Transactions on Applied and Theoretical Mechanics. 12:41-50.
- 59 Kenneth B. Bader, Kevin J. Haworth, Adam D. Maxwell, and Christy K. Holland. (2018). Post Hoc Analysis of Passive Cavitation Imaging for Classification of Histotripsy-induced Liq- uefaction In Vitro. IEEE Medical Imaging. 37(1):106-115 doi: 10.1109/TMI.2017.2735238
- 60 Abadi SH, Haworth KJ, Mercado-Shekhar KP, Dowling DR. Frequency-sum beamforming for passive cavitation imaging. J Acoust Soc Am. 2018 Jul;144(1):198. doi: 10.1121/1.5045328. PubMed PMID: 30075672.
- 61 Haworth KJ, Goldstein BH, Mercado-Shekhar KP, Srivastava R, Arunkumar P, Su H, Privitera EM, Holland CK, Redington AN. Dissolved Oxygen Scavenging by Acoustic Droplet Vaporization using Intravascular Ultrasound. IEEE Int Ultrason Symp. 2017 Sep;2017. doi: 10.1109/ULTSYM.2017.8091704. Epub 2017 Nov 2. PubMed PMID: 29910847; PubMed Central PMCID: PMC5999029.
- 62 Peelukhana SV, Banerjee RK, van de Hoef TP, Kolli KK, Effat M, Helmy T, Leesar M, Kerr H, Piek JJ, Succop P, Back L, Arif I. Evaluation of lesion flow coefficient for the detection of coronary artery disease in patient groups from two academic medical centers. Cardiovasc Revasc Med. 2018 Apr May;19(3 Pt B):348-354. doi: 10.1016/j.carrev.2017.08.018. Epub 2017 Sep 11. PubMed PMID: 29037762.
- 63 Jamali HK, Waqar F, Gerson MC. Cardiac autonomic innervation. J Nucl Cardiol. 2017 Oct;24(5):1558-1570. doi: 10.1007/s12350-016-0725-7. Epub 2016 Nov 14. PubMed PMID: 27844333.
- 64 Waqar F, Jamali HK, Gerson MC. Role of I-123 MIBG in sepsis-induced cardiomyopathy. J Nucl Cardiol. 2018 Apr;25(2):492-495. doi: 10.1007/s12350-016-0659-0. Epub 2016 Sep 8. PubMed PMID: 27638742.
- Robbins N, Gilbert M, Kumar M, McNamara JW, Daly P, Koch SE, Conway G, Effat M, Woo JG, Sadayappan S, Rubinstein J. Probenecid Improves Cardiac Function in Patients With Heart Failure With Reduced Ejection Fraction In Vivo and Cardiomyocyte Calcium Sensitivity In Vitro. J Am Heart Assoc. 2018 Jan 13;7(2). pii: e007148. doi: 10.1161/JAHA.117.007148. PubMed PMID: 29331959; PubMed Central PMCID: PMC5850150.
- 66 Hebbar UU, Effat MA, Peelukhana SV, Arif I, Banerjee RK, Delineation of epicardial stenosis in patients with microvascular disease using pressure drop coefficient: A pilot outcome study. World J Cardiol. 2017 Dec 26;9(12):813-821. doi: 10.4330/wjc.v9.i12.813. PubMed PMID: 29317987; PubMed Central PMCID: PMC5746623.

DISCOVER & INNOVATE Cardiovascular Health and Disease

PUBLICATIONS CONTINUED

- 67 Peelukhana SV, Banerjee RK, van de Hoef TP, Kolli KK, Effat M, Helmy T, Leesar M, Kerr H, Piek JJ, Succop P, Back L, Arif I. Evaluation of lesion flow coefficient for the detection of coronary artery disease in patient groups from two academic medical centers. Cardiovasc Revasc Med. 2018 Apr May;19(3 Pt B):348-354. doi: 10.1016/j.carrev.2017.08.018. Epub 2017 Sep 11. PubMed PMID: 29037762.
- 68 Effat MA, Peelukhana SV, Banerjee RK. Correction to "Clinical outcomes of combined flow-pressure drop measurements using newly developed diagnostic endpoint: Pressure drop coefficient in patients with coronary artery dysfunction". World J Cardiol. 2018 Jul 26;10(7):60-61. doi: 10.4330/wjc.v10.i7.60. PubMed PMID: 30079152; PubMed Central PMCID: PMC6068735.
- 69 Bateman TM, Ananthasubramaniam K, Berman DS, Gerson M, Gropler R, Henzlova M, Mendoza F, Miyamoto M, Shah M, Weiland F.Reliability of the 123I-mIBG heart/mediastinal ratio: Results of a multicenter testretest reproducibility study. J Nucl Cardiol. 2018 Jan 17. doi: 10.1007/s12350-017-1183-6. [Epub ahead of print].
- 70 Jameria ZA, Abdallah M, Dwivedi A, Washburn E, Khan N, Khaleghi M, Kalakota N, **Gerson MC**. Computer derived transient ischemic dilation ratio for identifying extensive coronary artery disease using a CZT camera and imaging in the upright position. J Nucl Cardiol 24:1702-1708, 2017.
- 71 Daly P, Kayse R, Rudick S, Robbins N, Scheler J, Harris D, O'Donnell R, Dwivedi A, Gerson M. Feasibility and safety of exercise stress testing using an anti-gravity treadmill with Tc-99m tetrofosmin single-photon emission computed tomography (SPECT) myocardial perfusion imaging: A pilot randomized controlled study. J Nucl Cardiol. 2017 Aug 31. doi: 10.1007/s12350-017-1045-2. [Epub ahead of print] PMID: 28861743
- 72 Jameria ZA, Abdallah M, Fernandez-Ulloa M, O'Donnell R, Dwivedi AK, Washburn E, Khan N, Khaleghi M, Kalakota N, Gerson MC. Analysis of stress-only imaging, comparing upright and supine CZT camera acquisition to conventional gamma camera images with and without attenuation correction, with coronary angiography as a reference. J Nucl Cardiol 25:540-549, 2018.
- 73 Gerson MC. Autonomic innervation of the heart: Role of molecular imaging. J Nucl Cardiol 24:1454-1456, 2017
- 74 Jamali HK, Waqar F, **Gerson MC**. Cardiac autonomic innervation. J Nucl Cardiol 24:1558-1570, 2017
- 75 Waqar F, Jamali HK, Gerson MC. Role of I-123 MIBG in sepsis-induced cardiomyopathy. J Nucl Cardiol 25:492-495, 2018

- 76 Koch SE, Nieman ML, Robbins N, Slone S, Worley M, Green L, Tranter M, Wang H-S, Lorenz JN, Rubinstein J. Tranilast blunts the hypertrophic and fibrotic response to increased afterload independent of cardiomyocyte transient receptor potential vanilloid 2 channels. Journal of Cardiovascular Pharmacology. (Accepted March 2018, PMID: 29688911)
- 77 Jones SM, Conrad K, Robbins N, Saum K, Hall DA, McKinney LM, Mann A, Thompson J, **Tranter M**, Mackman J, Owens AP. Protease-activated Receptor 2 Deficiency Attenuates the Formation of Atherosclerosis. ATVB. 2018. 38(6):1271-82
- 78 McLane RD, Cozzanet-Laidin LL, Boyle MS, Lanzillotta L, Taylor ZL, Anthony SR, **Tranter M**, Onorato A. Synthesis and PGE2 inhibitory activity of novel diarylheptanoids. Bioorganic & Medicinal Chemistry Letters. 2018. 28(3): 334-8

Division of

Digestive Diseases

The Digestive Diseases Division has an active research agenda across the spectrum of gastrointestinal disorders. This includes basic, translational and research studies in esophageal disorders including eosinophilic esophagitis and GERD, upper GI bleeding, pancreatobiliary disorders, inflammatory bowel disease, intestinal infections like C. difficile and liver disorders including viral hepatitis, NAFLD/NASH, PSC, PBC and liver transplantation. We anticipate even further expansion of our clinical trials program. Areas of clinical research include treatment of chronic viral hepatitis, NASH, eosinophilic esophagitis, upper GI bleeding, inflammatory bowel disease, and hepatic encephalopathy.



Kenneth E. Sherman, MD, PhD DIVISION DIRECTOR

Research Focus Areas/Types:

Currently, the Division has five active research laboratories.
These laboratories are nationally recognized for their contributions to the understanding of:

- New treatments of hepatitis C, and interaction of HIV and hepatitis C viruses
- Viral host immunology and hepatic fibrosis
- Pharmacoeconomics
- Hepatitis B clearance mechanisms
- Effects of cocaine on liver disease progression
- Hepatitis E in Immunosuppressed hosts
- Inflammatory bowel diseases and C difficile infection
- Eosinophilic esophagitis
- Liver transplantation immunosuppression

Investigators/Trainees:

We have five MD investigators engaged in clinical and translational research, three PhD investigators engaged in basic research and one PharmD. The Division has one endowed Chair (Gould) that is currently filled.

Funding types:

- National Institutes of Health
- CDC
- UC College of Medicine and Department of Internal Medicine
- Industry and public-private partnerships

Mentoring:

All Division laboratories are available to medical residents interested in an elective experience in a basic/translational research. We have an extensive and well-developed clinical research program. In addition to GI fellows, participation in the programs is also available to house staff.

Collaborations:

A joint GI training grant with pediatric gastroenterology has recently been renewed and funded. This grant provides stipends for fellows interested in basic and translational laboratory research. The Divisional faculty have active international collaborations in South Africa, Botswana, Ghana, and India and work with leading investigators at UCSF, University of Maryland, Florida International University, University of Florida, University of North Carolina, Duke University and Harvard University.

A Life's Work

Diane Daria, RN, BSN, has spent decades helping patients as a research nurse

Since joining the University of Cincinnati as a registered nurse in 1993, Diane Daria, RN, BSN, has enjoyed seeing the real-world outcomes of the research she has helped make possible. After working as a hospital nurse since the 1970s, she began assisting UC researcher Peter Frame, MD, who was focused on HIV at a time when few treatments existed for the virus. In the early 1990s, the majority of HIV patients died within six months to two years after diagnosis.

"Dr. Frame was a wonderful mentor," says Daria of Frame, a professor emeritus of infectious diseases who was the founder of the first Infectious Diseases Center in Cincinnati to treat AIDS patients. "He was excellent at working not only with his patients, but he was instrumental in bringing HIV research to UC and to the city. The patients themselves were intent on improving their lives, too. Now patients diagnosed with HIV are living normal lives. I feel privileged to have been part of that journey."

Today, Daria works with the Division of Digestive Diseases and Kenneth Sherman, MD, PhD, on projects that focus on liver diseases—particularly Hepatitis
C disease, which is now a curable
virus after years of research;
and a new emphasis on fatty
liver disease, which is a growing
problem in the United States
and worldwide, and can cause
scarring that could eventually lead
to liver transplants. Currently, no
pharmaceutical treatment exists
on the market. Daria has seen the
difference that research makes in

real patients' lives before, and as she reflects back on her career, she is hopeful once again.

"As a nurse, research gives me the opportunity to work one-on-one with patients over a long period of time. You learn so much from them," Daria says. "These are diseases that they're faced with for the rest of their lives, and through research, you can make a real difference."







Khurram Bari, MDAssistant Professor of Clinical Medicine
Division of Digestive Diseases

I studied the outcomes of Hepatitis C discordant liver transplants and published the results. I am working on an NIH proposal (R01) to further study the mechanism of HCV transmission through this approach. In addition, I am collaborating with Robert Baughman, MD, to create a database of patients with hepatic sarcoidosis for future prospective and retrospective studies in this patient population. Not currently seeking new collaborators or students.

Keywords:
• Liver transplant

Immune suppressionViral Hepatitis C

Sarcoidosis

Collaborators: Robert Baughman, MD; Tayyab Diwan, MD;

Robert Cohen, MD; Shimul Shah, MD



Jason Blackard, PhDAssociate Professor
Division of Digestive Diseases

I direct a translational research laboratory which focuses on human and mechanistic studies to understand virus-virus and virus-host interactions. Current studies involve hepatitis B virus (HBV), hepatitis C virus (HCV), hepatitis E virus (HEV), pegiviruses (HPgV; GBV-C), Zika, and HIV and include international collaborations in South Africa, Botswana, India, Mozambique, Nigeria, and Ghana.

Keywords:

Viral hepatitis

HBVHCV

HIV co-infection

Global health

Key personnel: Ling Kong, MD, PhD–Research Associate

Collaborators: Ken Sherman, MD, PhD; M. Tarek Shata, MD, PhD **Mentees:** junior faculty participating in the KL2 Scholars Program

✓ Yes, I am interested in taking on student research assistants.

http://med.uc.edu/pathobiology/faculty/Index/Pubs/blackajt/



Tiffany E. Kaiser, PharmDAssociate Research Professor
Division of Digestive Diseases

I'm currently working on transplant trials related to Technology Triggered Adherence Interventions, Use of Health Information Technology to Improve Outcomes in Liver Transplant Recipients, A Pilot Study to Evaluate the Efficacy and Safety of Budesonide as an Alternative to Prednisone for Liver Transplant Immune Suppression, A Randomized Controlled Clinical Trial of Thymoglobulin® and Extended Delay of Calcineurin Inhibitor Therapy.

Keywords:

Transplantation

Immunosuppression

Hepatitis C

Collaborators: Rita Alloway, PharmD; Shimul Shah, MD; Khurram Bari, MD

 ✓ Yes, I am interested in taking on student research assistants.

Additional keywords: Adherence; Quality Improvement; Telehealth

Mohamed Tarek M. Shata, MD, PhD

Associate Professor
Division of Digestive Diseases

Our lab is interested in basic immunology: regulation of cellular, humoral and mocosal immune response. Immunology of infectious diseases: hepatitis, HIV, salmonella, schistosomiasis. Immune regulation in infectious diseases: lymphokines, chemokines. Immunoregulation in HIV and hepatitis C: The roles of chemokines and cytotoxic immune response in HIV and hepatitis C infections. Understanding the immunopathology of Hepatitis E.

Key personnel: Enass Abdel Hameed, MD, PhD

Collaborators: Kenneth E. Sherman, MD, PhD; Dr. Jason Blackard, PhD;

Helal Hetta, PhD

Mentees: Enass Abdel Hameed, MD, PhD; Helal Hetta, PhD

✓ Yes, I am interested in taking on student research assistants.

https://www.researchgate.net/profile/Mohamed_Tarek_Shata



Keywords:

- Immune responses in viral hepatitis
- HIV
- Schistosoma infection
- Coinfection (HIV/ HCV/HBV)

Kenneth E. Sherman, MD, PhDGould Professor of Medicine, Division Director Division of Digestive Diseases

We work on modulation of hepatic fibrosis by CCR5 antagonism. We are also investigating the frequency of Hepatitis E in HIV infected populations. Other work includes evaluation of the effects of cocaine on hepatic fibrosis in those with or without HIV infection.

Key personnel: Susan Rouster

Collaborators: Jason Blackard, PhD; Tarek Shata, MD, PhD



Keywords:

- HCV
- HBV
- HEV
- HIV
- HDV
- fibrosis
- njury
- diagnostics



Bruce Yacyshyn, MDProfessor of Clinical Medicine
Division of Digestive Diseases

Keywords:

 Inflammatory bowel disease (IBD)

AngioectasiaIrritable bowel

syndrome (IBS)

• Clostridium difficile

infection (CDI)Clinical trials

Our lab is involved in translational mucosal immunology studying the etiology and treatment of angioectasia, the immune system in recurrent C. difficile infection (CDI) and development of systemic biomarkers in IBD for personalization of disease therapy and risk using proteomics. We have also developed a very productive clinical trial group, with over 20 ongoing clinical trials in IBD, CDI and GI motility disorders.

Key personnel: Jon Hudson Research Associate, Missy Randolph and

Renee Henry, Clinical research coordinators

Collaborators: Mary Beth Yacyshyn, PhD; Ian Pacquette, MD; Chip Montrose,

PhD; Eitaro Aihara, PhD; Chris Hong, PhD

Mentees: Rajat Madan, MD, PhD; Dr. Tricia Hengehold

Yes, I am interested in taking on student research assistants.



Mary Beth Yacyshyn, PhD Adjunct Associate Professor

Adjunct Associate Professor

Division of Digestive Diseases

Keywords:
• Clostridium difficile

• Inflammatory bowel diseases

Angioectasia

The Mary Beth & Bruce Yacyshyn lab is involved in human translational research projects in the area of mucosal immunology. Current projects include, the role of non-immune inflammation and microbiota in angioectasia formation and possible therapy), the immune response in recurrent C. difficile infected patients and the development of biomarkers for inflammatory bowel disease, both for therapeutic failure and risk for disease development.

Key personnel: Jon Hudson

Collaborators: Bruce Yacyshyn, MD; Dan Hassett, PhD; Senu Apewokin, MD;

Rajat Madan, MD, PhD; Mayur Sarangdhur, PhD;

Bruce Aranow, PhD; Mindy Engevik, PhD

Yes, I am interested in taking on student research assistants.

- Mbangiwa T, Kasvosve I, Anderson M, Thami PK, Choga WT, Needleman A, Phinius BB, Moyo S, Leteane M, Leidner J, Blackard JT, Mayondi G, Kammerer B, Musonda RM, Essex M, Lockman S, Gaseitsiwe S. Chronic and Occult Hepatitis B Virus Infection in Pregnant Women in Botswana. Genes (Basel). 2018 May 17;9(5). pii: E259. doi: 10.3390/genes9050259. PMID: 29772814
- 2 N'Guessan KF, Boyce C, Kwara A, Archampong TNA, Lartey M, Sagoe KW, Kenu E, Obo-Akwa A, Blackard JT. Human pegivirus (HPgV) infection in Ghanaians co-infected with human immunodeficiency virus (HIV) and hepatitis B virus (HBV). Virus Genes. 2018 Jun;54(3):361-367. doi: 10.1007/s11262-018-1555-2. Epub 2018 Mar 17. PMID: 29551002
- 3 Gededzha MP, Sondlane TH, Malinga LA, Burnett RJ, Lebelo RL, Blackard JT, Mphahlele MJ, Selabe SG. Molecular characterization of hepatitis B virus X gene in HIV-positive South Africans. Virus Genes. 2018 ;54(2):190-198. doi: 10.1007/s11262-018-1536-5. Epub 2018 Feb 6. PMID: 29411271
- 4 **Blackard JT**, Kong L, Lombardi A, Homann D, Hammerstad SS, Tomer Y. Virol J. A preliminary analysis of hepatitis C virus in pancreatic islet cells. 2017 Dec 20;14(1):237. doi: 10.1186/s12985-017-0905-3. PMID: 29258547
- 5 N'Guessan KF, Anderson M, Phinius B, Moyo S, Malick A, Mbangiwa T, Choga WT, Makhema J, Marlink R, Essex M, Musonda R, Gaseitsiwe S, Blackard JT. The Impact of Human Pegivirus on CD4 Cell Count in HIV-Positive Persons in Botswana. Open Forum Infect Dis. 2017 Oct 10;4(4):ofx222. doi: 10.1093/ofid/ofx222. eCollection 2017 Fall. PMID: 29255726
- 6 Singh S, Blackard JT. Human pegivirus (HPgV) infection in sub-Saharan Africa-A call for a renewed research agenda.Rev Med Virol. 2017 Nov;27(6). doi: 10.1002/ rmv.1951. Epub 2017 Nov 17. Review. PMID: 29148108
- 7 White MT, Satterfield CA, Blackard JT. Response to: Comment on: Essential competencies in global health research for medical trainees: A narrative review. Med Teach. 2018 Mar;40(3):319-320. doi: 10.1080/0142159X.2017.1392676. Epub 2017 Oct 24. No abstract available. PMID: 29065745
- 8 Ryan K, Anderson M, Gyurova I, Ambroggio L, Moyo S, Sebunya T, Makhema J, Marlink R, Essex M, Musonda R, Gaseitsiwe S, **Blackard JT**. Open Forum Infect Dis. 2017 Sep 13;4(4):ofx195. doi: 10.1093/ofid/ ofx195. eCollection 2017 Fall. PMID: 2906286
- 9 Boyce CL, Ganova-Raeva L, Archampong TNA, Lartey M, Sagoe KW, Obo-Akwa A, Kenu E, Kwara A, Blackard JT. Identification and comparative analysis of hepatitis B virus genotype D/E recombinants in Africa. Virus Genes. 2017 Aug;53(4):538-547. doi: 10.1007/s11262-017-1469-4. Epub 2017 May 31. PMID: 28567562

- 10 White MT, Satterfield CA, Blackard JT. Efficacy and safety of ridinilazole compared with vancomycin for the treatment of Clostridium difficile infection: a phase 2, randomised, double-blind, active-controlled, noninferiority study. Med Teach. 2017 Sep;39(9):945-953. doi: 10.1080/0142159X.2017.1324139. Epub 2017 May 14. Review.PMID: 28504028
- 11 **Blackard JT**, Ma G, Welge JA, Taylor LE, Mayer KH, Klein RS, Celentano DD, Sobel JD, Jamieson DJ, King CC. Cytokine/chemokine expression associated with Human Pegivirus (HPgV) infection in women with HIV.J Med Virol. 2017 Nov;89(11):1904-1911. doi: 10.1002/jmv.24836. Epub 2017 Aug 28.PMID: 28460153
- 12 Coffing HP, Priyamvada S, Natarajan Anbazhagan A, Salibay C, Engevik MA, Versalovic J, Yacyshyn MB, Yacyshyn BR, Tyagi S, Saksena S, Gill RK, Alrefai WA, Dudeja PK. Am Clostridium difficile Toxins A and B Decrease Intestinal SLC26A3 Protein Expression. J Physiol Gastrointest Liver Physiol. 2018 Mar 29. doi: 10.1152/ajpgi.00307.2017. [Epub ahead of print] PMID: 29597352
- 13 Gerding DN, Kelly CP, Rahav G, Lee C, Dubberke ER, Kumar PN, Yacyshyn B, Kao D, Eves K, Ellison MC, Hanson ME, Guris D, Dorr MB. Bezlotoxumab for prevention of recurrent C. difficile infection in patients at increased risk for recurrence. Clin Infect Dis. 2018 Mar 10. doi: 10.1093/cid/ciy171. [Epub ahead of print] PMID: 29538686
- 14 Vickers RJ, Tillotson GS, Nathan R, Hazan S, Pullman J, Lucasti C, Deck K, Yacyshyn B, Maliakkal B, Pesant Y, Tejura B, Roblin D, Gerding DN, Wilcox MH; CoDIFy study group. Efficacy and safety of ridinilazole compared with vancomycin for the treatment of Clostridium difficile infection: a phase 2, randomised, double-blind, active-controlled, non-inferiority study Lancet Infect Dis. 2017 Jul;17(7):735-744. doi: 10.1016/S1473-3099(17)30235-9. Epub 2017 Apr 28. PMID: 28461207
- 15 Kim Y, Stahl CC, Makramalla A, Olowokure OO, Ristagno RL, Dhar VK, Schoech MR, Chadalavada S, Latif T, Kharofa J, Bari K, Shah SA.Surgery. Downstaging therapy followed by liver transplantation for hepatocellular carcinoma beyond Milan criteria. 2017 Dec;162(6):1250-1258. doi: 10.1016/j.surg.2017.08.007. Epub 2017 Oct 13.PMID: 29033224
- Boschuetz N, Gray M, Bari K. Portal Vein Thrombosis After Percutaneous Liver Biopsy. Clin Gastroenterol Hepatol. 2018 Jan;16(1):e5-e6. doi: 10.1016/j. cgh.2017.07.027. Epub 2017 Aug 2. No abstract available. PMID: 28780205
- 17 **Blackard JT, Sherman KE**. Hepatitis B virus (HBV) reactivation-The potential role of direct-acting agents for hepatitis C virus (HCV).Rev Med Virol. 2018 May 15:e1984. doi: 10.1002/rmv.1984. [Epub ahead of print] Review.PMID: 29761585
- 18 Safaie P, Razeghi S, Rouster SD, Privitera I, **Sherman KE**. Hepatitis D diagnostics:Utilization and testing in the United States. Virus Res. 2018 May 2;250:114-117. doi: 10.1016/j.virusres.2018.03.013. Epub 2018 Mar 27.PMID: 29596839

DISCOVER & INNOVATE

Digestive Diseases

PUBLICATIONS CONTINUED

- 19 Rockstroh JK, Lacombe K, Viani RM, Orkin C, Wyles D, Luetkemeyer AF, Soto-Malave R, Flisiak R, Bhagani S, Sherman KE, Shimonova T, Ruane P, Sasadeusz J, Slim J, Zhang Z, Samanta S, Ng Tl, Gulati A, Kosloski MP, Shulman NS, Trinh R, Sulkowski M. Efficacy and Safety of Glecaprevir/Pibrentasvir in Patients Co-infected with Hepatitis C Virus and Human Immunodeficiency Virus-1: the EXPEDITION-2 Study. Clin Infect Dis. 2018 Mar 16. doi: 10.1093/cid/ciy220. [Epub ahead of print] PMID: 29566246
- 20 Wang GP, Terrault N, Reeves JD, Liu L, Li E, Zhao L, Lim JK, Morelli G, Kuo A, Levitsky J, Sherman KE, Frazier LM, Ramani A, Peter J, Akuskevich L, Fried MW, Nelson DR. Prevalence and impact of baseline resistance-associated substitutions on the efficacy of ledipasvir/sofosbuvir or simeprevir/sofosbuvir against GT1 HCV infection. Sci Rep. 2018 Feb 16;8(1):3199. doi: 10.1038/s41598-018-21303-2. PMID: 29453451
- 21 Bari K, Luckett K, Kaiser T, Diwan T, Cuffy M, Schoech MR, Safdar K, Blackard JT, Apewokin S, Paterno F, Sherman KE, Zucker SD, Anwar N, Shah SA. Hepatitis C transmission from seropositive, nonviremic donors to non-hepatitis C liver transplant recipients. Hepatology. 2018 May;67(5):1673-1682. doi: 10.1002/ hep.29704. Epub 2018 Mar 26. PMID: 29205441
- 22 Abdel-Hameed EA, Rouster SD, Boyce CL, Zhang X, Biesiada J, Medvedovic M, **Sherman KE**. Ultra-Deep Genomic Sequencing of HCV NS5A Resistance-Associated Substitutions in HCV/HIV Coinfected Patients. Dig Dis Sci. 2018 Mar;63(3):645-652. doi: 10.1007/s10620-017-4895-1. Epub 2018 Jan 12. PMID: 29330726
- 23 Shive CL, Judge CJ, Clagett B, Kalayjian RC, Osborn M, Sherman KE, Fichtenbaum C, Gandhi RT, Kang M, Popkin DL, Sieg SF, Lederman MM, Rodriguez B, Anthony DD. Pre-vaccine plasma levels of soluble inflammatory indices negatively predict responses to HAV, HBV, and tetanus vaccines in HCV and HIV infection. Vaccine. 2018 Jan 25;36(4):453-460. doi: 10.1016/j. vaccine.2017.12.018. Epub 2017 Dec 16. PMID: 29254840
- 24 Sherman KE, Shah VH. Viral Hepatitis: Knowledge and Treatments for Hepatitis B and C Virus and Associated Transplantation and Neoplasia. Gastroenterology. 2018 Feb;154(3):453-456. doi: 10.1053/j.gastro.2017.10.047. Epub 2017 Nov 14. No abstract available. PMID: 29154778
- 25 Kiser JJ, Lu D, Rosenkranz SL, Morse GD, DiFrancesco R, **Sherman KE**, Butt AA; ACTG A5309s study team. Boceprevir and Antiretroviral Pharmacokinetic Interactions in HIV/HCV Co-infected Persons: AIDS Clinical Trials Group Study A5309s. Drugs R D. 2017 Dec;17(4):557-567. doi: 10.1007/s40268-017-0205-9. PMID: 28875397
- 26 Murrison LB, **Sherman KE**. The Enigma of Hepatitis E Virus. Gastroenterol Hepatol (N Y). 2017 Aug;13(8):484-491. PMID: 28867980

27 Judge CJ, Kostadinova L, **Sherman KE**, Butt AA, Falck-Ytter Y, Funderburg NT, Landay AL, Lederman MM, Sieg SF, Sandberg JK, Anthony DD. CD56bright NK IL-7Rα expression negatively associates with HCV level, and IL-7-induced NK function is impaired during HCV and HIV infections. J Leukoc Biol. 2017 Jul;102(1):171-184. doi: 10.1189/jlb.5A1116-456R. Epub 2017 Apr 11. PMID: 28400540 Division of

Endocrinology, Diabetes and Metabolism

The Division of Endocrinology, Diabetes and Metabolism is committed to improving the health of our region with excellence in clinical care, translating insights from innovative research, education of patients, the community and health care providers and training the next generation of physician-scientists. Clinical trials in the Division focus on new treatments for diabetes and pituitary disorders. Our overall goal is to build a robust, multi-disciplinary program that supports both laboratory-based and patient-based research.



Shailendra B. Patel, BM, ChB, DPhil DIVISION DIRECTOR

Research Focus Areas/Types:

Current research interests range from exploring the neuro-humoral integrated pathways using animal models of diabetes and obesity, lipid disorders affecting development and atherosclerosis to clinical research comparing effectiveness of various therapies for diabetes. Examples are:

- Mechanisms important in hypoglycemia responses in subjects with diabetes
- Rare lipid disorders and integrated cholesterol metabolism in animal models
- The role of cholesterol in embryonic development
- Mechanisms by which the toxic proteins, causing Alzheimer's disease, are excreted by the brain

Investigators/Trainees:

We have two MD investigators engaged in clinical and translational research, three PhD investigators engaged in basic research, three basic research labs and three clinical trials. There is one endowed chair. Robert Cohen, MD, is a co-investigator in a National Institutes of Diabetes and Digestive and Kidney Disease sponsored multi-center trial called GRADE (Glycemia Reduction Approaches in Diabetes).

Funding types:

- National Institutes of Health
- UC College of Medicine and Department of Internal Medicine
- Industry and public-private partnerships

Mentoring:

We host undergraduate, graduate and medical students for their research rotations in our research laboratories and offer summer volunteer internships for experience in laboratory-based research.

Collaborations:

Our faculty has many collaborative research efforts with other disciplines including adult and pediatric hematology, Pediatric Gastroenterology, Hepatology and Nutrition, Pediatric Human Genetics, and the Department of Pathology and Laboratory Medicine.

Fighting Diabetes Complications

Jason Winnick, PhD, is on the front lines of improving life for patients with Type 1 diabetes



became my major. I could relate many of my experiences doing labor when I was in the Marine Corps to exercise physiology. That was when I got hooked on science."


While earning his master's degree at the University of South Carolina, Winnick was introduced to carbohydrate metabolism while conducting Gatorade exercise studies, and thought he had found his area of focus. When he transitioned to Ohio State University for his PhD, however, he started reading about Type 2 diabetes, which eventually led him to focus specifically on liver glucose metabolism. "The liver is a dynamic organ because it's regulated by so many different hormones and substrates," Winnick says. "That was when I realized I wanted to focus on it for my research career."

Jason Winnick, PhD, was attracted to UC for its rich tradition of diabetes research. "Cincinnati seemed to offer the best combination of resources and collaborative potential," says the New York native.

With his path chosen, Winnick was attracted to UC for its rich tradition of diabetes research. "Cincinnati seemed to offer the best combination of resources and collaborative potential," says the New York native.

Today, Winnick's research focuses on how alterations in liver glycogen stores influences diabetic patients' ability to respond to the low blood sugar that results when too much insulin is self-administered to combat high blood sugar. The responses to low blood sugar are diminished in people with Type 1 diabetes.

"By learning more about patients' responses, we can potentially reduce complications associated with diabetes," Winnick says. ●





Robert Cohen, MDProfessor of Medicine
Division of Endocrinology, Diabetes and Metabolism

A new project relates to my Senior Faculty Pilot Project Award: "A Paradigm Shift: HbS1c and HbA1c to Measure RBC Turnover in Sickle Cell." I have a collaborative project with Drs. Diwan, Schauer and Bari on bariatric surgery in the setting of liver transplantation due to non-alcoholic fatty liver disease. Finally, I am working with Drs. Higgins and Nathan, Harvard Medical School, to obtain funding to improve HbA1c interpretation.

Keywords:

• HbA1c

Diabetes

 Biotinylated red blood cells

Blood glucose

• Hemoglobin A1c

Key personnel: Shahriar Arbabi, MD

Collaborators: Robert S. Franco, MD; Eric P. Smith, MD; Daniel P. Schauer, MD;

Khurram Bari, MD

https://med.uc.edu/intmed/divisions/endocrinology-diabetes-metabolism/endocrnology-diabetes-metabolism/endocrinology-directory/faculty-directory/Index/Pubs/cohenrm/



Mercedes Falciglia, MD Professor of Clinical Medicine

Division of Endocrinology, Diabetes and Metabolism

Recently I presented outcomes at the American Diabetes Association demonstrating reduced hospital readmission rates and sustained reductions in HbA1c after participation in our UCMC clinical program , "Sweet Transitions". I am always interested in working with others who share similar interest in health -services research

Keywords:

Hyperglycemia

Diabetes

Hospital

✓ Yes, I am interested in taking on student research assistants.

Additional keywords: Transitions, Readmissions, Health-services



Shailendra B. Patel, BM, ChB, DPhil

Professor of Medicine and Division Director, Albert W. Vontz Jr. Chair in Diabetes Division of Endocrinology, Diabetes and Metabolism

New projects on Alzheimer's mouse models in addition to cholesterol trafficking projects

Key personnel: Nageshwar BabuRao, PhD (post-doc), Research Associates–Min

Jiang, Casey Crane, Vickie Horton Rolf Stotmann, PhD; David Hui, PhD

Collaborators: Rolf Stotmann, PhD; David Hui, PhD

Mentees: Yufei Dai, MD (Endocrinology Fellow), Zach Briggs (Medical

Student)

 ✓ Yes, I am interested in taking on student research assistants.

Keywords:

Atherosclerosis

• Embryonic development

Cholesterol

Genetic disorders

Diego Perez-Tilve, PhDResearch Associate Professor

Division of Endocrinology, Diabetes and Metabolism

Ongoing projects in the lab include the contribution of neural mechanisms involved in the control of energy balance to the benefits of time-restricted feeding on metabolic control. We are also investigating the mechanisms whereby vagal efferent signals contribute to the increase in fat following high fat diet feeding.

Key personnel: Lab Manager: Emily Yates; Research Assistants: Jenna Holland,

Joyce Sorrell, Kathleen Smith, Marita Rivir.

Collaborators: Eric Wohleb, PhD; James Herman, PhD; Jason Winnick, PhD;

Joan Sanchez-Gurmaches, PhD; Takahisha Nakamura, PhD

✓ Yes, I am interested in taking on student research assistants.

http://med.uc.edu/intmed/divisions/endocrinology-diabetes-metabolism/research



Keywords:

- Energy balance
- Food intake
- Obesity
- Diabetes

Jason J. Winnick, PhD

Assistant Professor

Division of Endocrinology, Diabetes and Metabolism

Our currently funded studies are those examining the relationship between liver glycogen content and hormonal responses to insulin-induced hypoglycemia in healthy controls and patients with type 1 diabetes. We are also interested in the physiology of sleep and the study of interventions (e.g., exercise, bariatric surgery) that improve whole-body glucose metabolism.

Key personnel: Sheri Schmutte (study nurse)

Collaborators: Diego Perez-Tilve, PhD; Jason Heikenfeld, PhD

Mentees: Michael Yao, MD

 ✓ Yes, I am interested in taking on student research assistants.



- Hepatic glucose metabolism
- Hypoglycemia
- Diabetes
- Glucagon
- Exercise
- Bariatric surgery

DISCOVER & INNOVATE

Endocrinology, Diabetes and Metabolism

PUBLICATIONS July 1, 2017 thru June 30, 2018

- Kim T, Nason S, Holleman C, Pepin M, Wilson L, Berryhill TF, Wende AR, Steele C, Young ME, Barnes S, Drucker DJ, Finan B, DiMarchi R, Perez-Tilve D, Tschoep M, Habegger KM. Glucagon-receptor Signaling Regulates Energy Metabolism Via Hepatic Farnesoid X Receptor and Fibroblast Growth Factor 21. Diabetes. 2018 Jun 20. pii: db171502. doi: 10.2337/db17-1502. [Epub ahead of print] PMID: 29925501
- Peng J, Li Y, Wang X, Deng S, Holland J, Yates E, Chen J, Gu H, Essandoh K, Mu X, Wang B, McNamara RK, Peng T, Jegga AG, Liu T, Nakamura T, Huang K, Perez-Tilve D, Fan GC. An Hsp20-FBXO4 Axis Regulates Adipocyte Function through Modulating PPARy Ubiquitination. Cell Rep. 2018 Jun 19;23(12):3607-3620. doi: 10.1016/j.celrep.2018.05.065. PMID: 29925002
- Agrawal A, Parlee S, Perez-Tilve D, Li P, Pan J, Mroz PA, Kruse Hansen AM, Andersen B, Finan B, Kharitonenkov A, DiMarchi RD. Molecular elements in FGF19 and FGF21 defining KLB/FGFR activity and specificity. Mol Metab. 2018 Jul;13:45-55. doi:10.1016/j. molmet.2018.05.003. Epub 2018 May 11. PMID: 29789271
- 4 Mahbod P, Smith EP, Fitzgerald ME, Morano RL, Packard BA, Ghosal S, Scheimann JR, Perez-Tilve D, Herman JP, Tong J. Desacyl Ghrelin Decreases Anxiety-like Behavior in Male Mice. Endocrinology. 2018 Jan 1;159(1):388-399. doi: 10.1210/en.2017-00540. PMID: 29155981
- Knerr PJ, Finan B, Gelfanov V, Perez-Tilve D, Tschöp MH, DiMarchi RD. Optimization of peptide-based polyagonists for treatment of diabetes and obesity. Bioorg Med Chem. 2018 Jun 1;26(10):2873-2881. doi: 10.1016/j.bmc.2017.10.047. Epub 2017 Nov 2. No abstract available. PMID: 29153547
- 6 Ryan KK, Packard AEB, Larson KR, Stout J, Fourman SM, Thompson AMK, Ludwick K, Habegger KM, Stemmer K, Itoh N, Perez-Tilve D, Tschöp MH, Seeley RJ, Ulrich-Lai YM. Dietary Manipulations That Induce Ketosis Activate the HPA Axis in Male Rats and Mice: A Potential Role for Fibroblast Growth Factor-21. Endocrinology. 2018 Jan 1;159(1):400-413. doi: 10.1210/en.2017-00486. PMID: 29077838
- Quarta C, Clemmensen C, Zhu Z, Yang B, Joseph SS, Lutter D, Yi CX, Graf E, García-Cáceres C, Legutko B, Fischer K, Brommage R, Zizzari P, Franklin BS, Krueger M, Koch M, Vettorazzi S, Li P, Hofmann SM, Bakhti M, Bastidas-Ponce A, Lickert H, Strom TM, Gailus-Durner V, Bechmann I, Perez-Tilve D, Tuckermann J, Hrabë de Angelis M, Sandoval D, Cota D, Latz E, Seeley RJ, Müller TD, DiMarchi RD, Finan B, Tschöp MH. Molecular Integration of Incretin and Glucocorticoid Action Reverses Immunometabolic Dysfunction and Obesity. Cell Metab. 2017 Oct 3;26(4):620-632.e6. doi: 10.1016/j.cmet.2017.08.023. Epub 2017 Sep 21. PMID: 28943448
- Angellotti E, D'Alessio D, Dawson-Hughes B, Nelson J, Cohen RM, Gastaldelli A, Pittas AG. Vitamin D Supplementation in Patients With Type 2 Diabetes: The Vitamin D for Established Type 2 Diabetes (DDM2) Study. J Endocr Soc. 2018 Feb 26;2(4):310-321. doi: 10.1210/ js.2018-00015. eCollection 2018 Apr 1. PMID: 29577107

- Freedman BI, Sink KM, Hugenschmidt CE, Hughes TM, Williamson JD, Whitlow CT, Palmer ND, Miller ME, Lovato LC, Xu J, Smith SC, Launer LJ, Barzilay JI, Cohen RM, Sullivan MD, Bryan RN, Wagner BC, Bowden DW, Maldjian JA, Divers J; AA-DHS MIND and ACCORD MIND Investigators. Associations of Early Kidney Disease With Brain Magnetic Resonance Imaging and Cognitive Function in African Americans With Type 2 Diabetes Mellitus. Am J Kidney Dis. 2017 Nov;70(5):627-637. doi: 10.1053/j.ajkd.2017.05.006. Epub 2017 Jun 23. PMID: 28648301
- Tang AL, Falciglia M, Yang H, Mark JR, Steward DL. Validation of American Thyroid Association Ultrasound Risk Assessment of Thyroid Nodules Selected for Ultrasound Fine-Needle Aspiration. Thyroid. 2017 Aug;27(8):1077-1082. doi: 10.1089/thy.2016.0555. Epub 2017 Jul 18. PMID: 28657511
- 11 Patel SB, Graf GA, Temel RE. ABCG5 and ABCG8: more than a defense against xenosterols. J Lipid Res. 2018 Jul;59(7):1103-1113. doi: 10.1194/jlr.R084244. Epub 2018 May 4.PMID: 29728459
- Bazerbachi F, Conboy EE, Mounajjed T, Watt KD, Babovic-Vuksanovic D, Patel SB, Kamath PS. Cryptogenic Cirrhosis and Sitosterolemia: A Treatable Disease If Identified but Fatal If Missed. Ann Hepatol. 2017 November-December,;16(6):970-978. doi: 10.5604/01.3001.0010.5290. PMID: 29055934
- 13 Dodacki A, Wortman M, Saubaméa B, Chasseigneaux S, Nicolic S, Prince N, Lochus M, Raveu AL, Declèves X, Scherrmann JM, **Patel SB**, Bourasset F. Expression and function of Abcg4 in the mouse blood-brain barrier: role in restricting the brain entry of amyloid-β peptide.Sci Rep. 2017 Oct 17;7(1):13393. doi: 10.1038/s41598-017-13750-0. PMID: 29042617

The focal point for research within the Division is our Center for Clinical Effectiveness. The Center provides a place for investigators from multiple divisions, departments, and professions to share ideas. Many projects have arisen through such interprofessional collaborations. A major goal has been the development of decision support tools.



Mark H. Eckman, MD
DIVISION DIRECTOR

Research Focus Areas/Types:

Primary areas of interest include the Decision Sciences, Outcomes Research, Health Services Research, Clinical Informatics, Performance Improvement and Innovations in Medical Education, and System Redesign. Current projects include:

- Evaluation of the impact of an Atrial Fibrillation Decision Support Tool, available to clinicians throughout UC Health as a tool embedded in our Epic electronic health record
- A randomized trial evaluating the impact of shared decisionmaking tools for patients with cystic fibrosis compared with usual care
- The impact of bariatric surgery on the incidence of a variety of cancers and issues surrounding bariatric surgery in obese patients being considered for solid organ transplantation
- Cost-effectiveness of using hepatitis C-infected kidneys for transplantation into hepatitis C-infected recipients

Investigators/Trainees:

We have five MD investigators engaged in clinical and translational research; two endowed chairs, the Posey Chair and the Vilter Chair. Faculty in our Division have made major contributions to research in the decision sciences, cancer epidemiology related to obesity, headache, and innovations in medical education.

Funding types:

- National Institutes of Health
- UC College of Medicine and Department of Internal Medicine
- Industry and public-private partnerships

Mentoring:

Our researchers are currently mentoring one PhD candidate, five junior faculty researchers, and 15 internal medicine residents.

Collaborations:

Our projects have involved collaborations across a diverse group, including Digestive Diseases, Transplant Surgery, Cardiology, Neurology, Nephrology, Pulmonary, Center for Health Informatics, the Center for Continuing Professional Development, the Department of English, the College of Design, Architecture, Art and Planning, UC Health Information Technology, and the UC Health Primary Care Network, Massachusetts General Hospital, the University of California San Francisco, the Cleveland Clinic, and McMaster University in Hamilton, Ontario.

Moving Migraine Research Ahead

Studies by Vincent Martin, MD, provide potential promise of relief for patients

The familiar ache above isn't, well, completely in your head, says Vincent Martin, MD, professor in the Division of General Internal Medicine and director of the UC Headache and Facial Pain Center.

Martin, who has spent his career at UC, first as a medical student and clinician, decided to delve into headache research in the mid-1990s. He has since become dedicated to exploring the various causes of headaches and migraines—afflictions he also suffered from himself—and has discovered that many of its triggers stem from factors outside of the head.

Indeed, part of the reason
Martin's research has garnered so
much media attention is the
prevalence of his focus: 12 percent
of the U.S. population suffers from
migraines, according to the
Migraine Research Foundation.
This migraine-suffering population
is 18 percent female, and some of
Martin's most prominent research
focuses on the effects of estrogen
and progesterone on migraines in

Dedicated to exploring the various causes of headaches and migraines, Martin has discovered that many triggers stem from factors outside of the head.

women of all ages.

"One of the key findings from these studies has been the varying effects of estrogen," Martin says. "The prevailing belief used to be that estrogen was always bad for people, but the reality is that it depends on the situation. For instance, low estrogen levels encountered during menopause can be provocative for migraine in one person, but preventive in


another."

Other studies look at the connection between migraines and disorders such as irritable bowel syndrome, anxiety,

depression and fibromyalgia, which are more common in migraine patients than the general population. Throughout, Martin remains focused on the most important aspect of medicine: the patient.

Recently, Martin has been examining the effects weather and barometric pressure might have on migraine. "I think it's possible that we could predict migraine in some people with fairly high accuracy using weather data and provide preventative therapies to help them during those times as opposed to daily medication," Martin says. "It could change the way we think about migraines."







Tiffiny Diers, MDAssociate Professor, Internal Medicine-Pediatrics
Division of General Internal Medicine

Keywords:

- Implementation research
- Quality improvement
- · Health equity
- Sickle cell
- Chronic pain
- Centering
- Group visits
- Perinatal opioid addiction

Healthcare Institute and we are evaluating their impact with support from Anthem Foundation. I am interested in studying outcomes of our Centering Care and Recovery group visit, focused on moms and babies with perinatal opioid addiction in partnership with Addiction Sciences. I also collaborate with AHC faculty in interprofessional curricular development and evaluation.

UC Health group visits are expanding with implementation grants from Centering

Collaborators: Elizabeth Kelly, MD; Pamposh Kaul, MD; Ruth Anne Van Loon, PhD; Chris White, JD, MD, MHA; Christine Wilder, MD

✓ Yes, I am interested in taking on student research assistants.

https://med.uc.edu/intmed/directory/entire-directory/Index/Pubs/dierstl/



Mark H. Eckman, MD

Professor of Clinical Medicine, Division Director, Posey Chair Division of General Internal Medicine

My interests include the development of patient-specific decision support tools, clinical informatics, cost-effectiveness analysis, and the continued study and development of new decision analytic methods. An example of work pulling together threads of decision sciences, clinical informatics and outcomes research has been our work on the Atrial Fibrillation Decision Support Tool (AFSDT), now available in EPIC in the UC Health System.

Keywords:

Decision sciences

 Patient-centered outcomes research

- Clinical informatics
- Implementation science
- Atrial fibrillation

Key personnel: Ruth Wise, Carol Knochelman **Collaborators:** Dan Schauer, MD; Alex Costea, MD

Mentees: Adam Rose, MD; Ashley Jenkins, MD; Silvi Shah, MD

 ✓ Yes, I am interested in taking on student research assistants.

https://med.uc.edu/intmed/divisions/general-internal-medicine/general-directory/entire-directory/index/pubs/eckmanmh

Ashley Jenkins, MD
Clinical Instructor
Division of General Internal Medicine

Funded by a CCTST Partnership Development Grant, I am leading a mixed methods community-based participatory research study evaluating the needs of individuals with spina bifida to successfully transition to adult care. I am co-leading an interdisciplinary team conducting a participatory qualitative needs assessment to determine facilitators and barriers of communication on the inpatient medicine wards. Our overall objective is to improve patient care by having more effective geographic inpatient medicine ward design and communication infrastructure.

Collaborators: Kathy Auger, MD; Mark Eckman, MD; Brian Herbst, MD;

Patricia Joseph, MD; Adam Rose, MD; Lisa Vaughn, PhD;

Danielle Weber, MD; Jason Woodward, MD

https://researchdirectory.uc.edu/p/jenkinal



Keywords:

- Participatory research
- Community engagement
- Mixed methods
- Qualitative research
- Health systems navigation
- Transitions of care
- Quality improvement

Vincent T. Martin, MD Professor of Medicine Division of General Internal Medicine

We are currently trying to develop mathematical models of weather variables to predict the onset of headache in persons with migraine. We plan on continuing our weather modeling in the upcoming year and applying it to other disease states such as stroke. Our group won the Wolfe award for the top research submission in the headache field. We would be willing to have collaborators or students to help us work on our projects.

Collaborators: Jonathan Bernstein, MD; Richard Lipton, MD; Rob Nicholson, PhD

✓ Yes, I am interested in taking on student research assistants.



- Migraine
- Ehlers Danlos syndrome
- Weather
- Ovarian hormones
- Migraine comorbidities



Keywords:
• Quality
improvement

Adam Rose, MD
Assistant Professor
Division of General Internal Medicine

I recently organized a group of inpatient health care collaborators who are interested in leading quality improvement projects at UC Medical Center. Members of this group want to take advantage of the opportunity for interdisciplinary teambased improvement interventions created by a planned switch to a geographic unit-based care team model, planned for early 2019. Our current focus is on adopting a framework for prioritizing and implementing QI activities in the inpatient setting.

Collaborators: Mark Eckman, MD; Brad Mathis, MD; Eric Warm, MD; Amy

Costanzo, PhD; Jamie Tu, Beth Stacey, Ashley Jenkins, MD; Danielle Clark, MD; Truc Nguyen, MD, PhD; Jack Kues, PhD

https://med.uc.edu/intmed/directory/entire-directory/Index/Pubs/rosea3/



Keywords:

- Obesity
- Bariatric surgery
- Cancer
- Decision analysis
- Outcomes research

Daniel P. Schauer, MD, MScAssociate Professor of Clinical Medicine
Division of General Medicine

I am the Principal Investigator on an R01 that was funded by the NCI that examines the relationship between obesity, cancer and intentional weight loss. As associate program director for resident research, I oversee all of the resident research in the Department of Internal Medicine.

Collaborators: Mark Eckman, MD; Eric Warm, MD; Tayab Diwan, MD **Mentees:** Muhammad Zafar, MD, MS; Ashley Jenkins, MD; Elizabeth

Hellman

 ✓ Yes, I am interested in taking on student research assistants.

https://med.uc.edu/intmed/divisions/general-internal-medicine/general-directory/entire-directory/index/pubs/schauedp

Eric J. Warm, MDRichard W. and Sue P. Vilter Chair, Professor of Medicine
Division of General Internal Medicine

Our group has been focused on developing a validity map for work-based assessment of residents. We have created and participated in multiple quantitative and qualitative studies within the medical center, nationally, and internationally to further our understanding of how to best collect and distribute information to foster resident progression towards competence.

Key personnel: Jillian Nolte, Liz Bauke, Amanda Kramer

Collaborators: Benjamin Kinnear, MD; Dana Sall, MD; Matt Kelleher, MD;


Daniel Schauer, MD, MSc; Jennifer O'Toole, MD

Mentees: Elyse Harris, Greg Wigger, Elliot Welford, Robert (Bo) Franklin,

Nikki Boschuetz, Brian May

✓ Yes, I am interested in taking on student research assistants.

http://med.uc.edu/intmed/education/residency/internal-medicine/director-welcome



Keywords:

- Medical education
- Assessment
- Resident training

Danielle Weber, MD

Assistant Professor of Medicine, Instructor of Pediatrics Division of General Internal Medicine, Hospital Medicine

I am interested in improving the quality of clinical documentation via implementation of a curriculum and an assessment system for trainees and examining the effectiveness of these interventions through educational research. I am currently working on improving H&Ps and progress notes. In the future, I plan to work on improving discharge summaries and will be looking to collaborate with a larger group of stakeholders for this research.

Key personnel: Roman Jandarov (statistician)

Collaborators: Jen O'Toole, MD; Ben Kinnear, MD; Matt Kelleher, MD;

Dana Sall, MD; Justin Held, MD; Eric Warm, MD



- Clinical documentation
- Assessment
- Curriculum development
- Educational research

DISCOVER & INNOVATE

General Internal Medicine

PUBLICATIONS July 1, 2017 thru June 30, 2018

- McGrady ME, Eckman MH, O'Brien MM, Pai ALH. Cost-Effectiveness Analysis of an Adherence-Promotion Intervention for Children With Leukemia: A Markov Model-Based Simulation. J Pediatr Psychol. 2018 May 15. doi: 10.1093/jpepsy/jsy022.
- 2 Chidambaran V, Subramanyam R, Ding L, Sadhasivam S, Geisler K, Stubbeman B, Sturm P, Jain V, Eckman MH. Cost-effectiveness of intravenous acetaminophen and ketorolac in adolescents undergoing idiopathic scoliosis surgery. Paediatr Anaesth. 2018 Mar;28(3):237-248. doi: 10.1111/pan.13329. Epub 2018 Jan 29.
- 3 Eckman MH, Costea A, Attari M, Munjal J, Wise RE, Knochelmann C, Flaherty ML, Baker P, Ireton R, Harnett BM, Leonard AC, Steen D, Rose A, Kues J. Atrial fibrillation decision support tool: Population perspective. Am Heart J. 2017 Dec;194:49-60. doi: 10.1016/j. ahj.2017.08.016. Epub 2017 Aug 23.
- 4 Eckman MH, Costea A, Attari M, Munjal J, Wise RE, Knochelmann C, Flaherty ML, Baker P, Ireton R, Harnett BM, Leonard AD, Steen D, Rose A, Kues J. Atrial fibrillation decision support tool: Population perspective. Am Heart J. 2017 Dec;194:49-60. doi: 10.1016/j. ahj.2017.08.016. Epub 2017 Aug 23. PMID: 29223435.
- 5 Schauer DP, Feigelson HS, Koebnick C, Caan B, Weinmann S, Leonard AC, Powers JD, Yenumula PR, Arterburn DE. Association Between Weight Loss and the Risk of Cancer after Bariatric Surgery. Obesity (Silver Spring). 2017 Nov;25 Suppl 2:S52-S57. doi: 10.1002/oby.22002.
- 6 Schauer DP, Feigelson HS, Koebnick C, Caan B, Weinmann S, Leonard AC, Powers JD, Yenumula PR, Arterburn DE. Bariatric Surgery and the Risk of Cancer in a Large Multisite Cohort. Ann Surg. 2017 Sep 21. doi: 10.1097/SLA.0000000000002525. [Epub ahead of print]
- Kim Y, Jung AD, Dhar VK, Tadros JS, Schauer DP, Smith EP, Hanseman DJ, Cuffy MC, Alloway RR, Shields AR, Shah SA, Woodle ES, Diwan TS. Laparoscopic sleeve gastrectomy improves renal transplant candidacy and posttransplant outcomes in morbidly obese patients. Am J Transplant. 2018 Feb;18(2):410-416. doi: 10.1111/ ajt.14463. Epub 2017 Sep 12.
- Warm E, Arora VM, Chaudhry S, Halvorsen A, Schauer D, Thomas K, McDonald FS. Networking Matters: A Social Network Analysis of the Association of Program Directors of Internal Medicine. Teach Learn Med. 2018 Mar 22:1-8. doi: 10.1080/10401334.2018.1441715. [Epub ahead of print]
- 9 Schauer DP. Impact of Bariatric Surgery on Life Expectancy in Severely Obese Patients With Diabetes. Ann Surg. 2017 Dec;266(6):e57-e58. doi: 10.1097/SLA.0000000000001398. ACM.0000000000001457.
- Warm E, Kelleher M, Kinnear B, Sall D. Feedback on Feedback as a Faculty Development Tool. J Grad Med Educ. 2018 Jun;10(3):354-355. doi: 10.4300/JGME-D-17-00876.1. No abstract available.

- 11 Kinnear B, Warm EJ, Hauer KE. Twelve tips to maximize the value of a clinical competency committee in postgraduate medical education. Med Teach. 2018 Jun 26:1-6. doi: 10.1080/0142159X.2018.1474191. [Epub ahead of print]
- Warm E, Arora VM, Chaudhry S, Halvorsen A, Schauer D, Thomas K, McDonald FS. Networking Matters: A Social Network Analysis of the Association of Program Directors of Internal Medicine. Teach Learn Med. 2018 Mar 22:1-8. doi: 10.1080/10401334.2018.1441715. [Epub ahead of print]
- Desai SV, Asch DA, Bellini LM, Chaiyachati KH, Liu M, Sternberg AL, Tonascia J, Yeager AM, Asch JM, Katz JT, Basner M, Bates DW, Bilimoria KY, Dinges DF, Even-Shoshan O, Shade DM, Silber JH, Small DS, Volpp KG, Shea JA; iCOMPARE Research Group..Education Outcomes in a Duty-Hour Flexibility Trial in Internal Medicine. N Engl J Med. 2018 Apr 19;378(16):1494-1508. doi: 10.1056/NEJMoa1800965. Epub 2018 Mar 20. ACM.00000000000001457.
- 14 Warm EJ, Englander R, Pereira A, Barach P. Improving Learner Handovers in Medical Education. Acad Med. 2017 Jul;92(7):927-931. doi: 10.1097/

Division of

Hematology Oncology

The scientists and clinical investigators within the Division strive to gain a better understanding of cancer's molecular basis with the overall goal of developing improved cancer treatments. Over the past year, 214 patients were enrolled in trials offered by the Division, which is the highest enrollment of any division in the University of Cincinnati Cancer Institute. Examples of our successful research programs include discovery of the SapC-DOPS compound by Dr. Xiaoyang Qi, a phase I trial by Dr. Morris of the humanized version (BXQ-350) of that compound, as well as the determination that cancer immunotherapy dramatically improves the effects of radiotherapy in head and neck cancer by Dr. Wise-Draper.



Pier Paolo Scaglioni, MD
DIVISION DIRECTOR

Research Focus Areas/Types: BASIC RESEARCH:

The Division has eight independent laboratory programs.
Examples include:

- Oncogene-dependent intracellular signaling
- Cancer metabolism
- Cancer immunotherapy
- Role of tissue factor in cancer biology
- Proteasome biology in multiple myeloma
- mTOR signaling
- Identification of novel therapeutic targets
- Biology of primary and metastatic brain tumors.
 CLINICAL RESEARCH:
 We have a portfolio of 52 open phase I-III trials for a wide array cancer types. Our experimental

phase I-III trials for a wide array of cancer types. Our experimental therapeutic program is one of a kind in the region providing patients access to emerging promising therapies tested in man for the first time.

Investigators/Trainees:

Three clinical investigators dedicated to execution of phase I and phase Ib trials staff the experimental therapeutic program; eight additional clinical faculty members contribute to our clinical research mission through clinical trials or outcome research.

The Division has 13 Hematology and Oncology fellows, several of which are engaged in original research in the Experimental Therapeutic program or in the divisional labs.

Funding types:

- National Institutes of Health
- UC College of Medicine and Department of Internal Medicine
- VA Medical Center
- Industry and public-private partnerships
- Department of Defense

Mentoring:

Our researchers are currently mentoring six post-doctoral fellows in addition to several graduate and undergraduate students. Educational activities include research seminars and Cancer Grand Rounds.

Collaborations:

We maintain close interactions with other clinical and basic science departments through the framework provided by the UC Cancer Institute and the Cincinnati Cancer Center within the UC Academic Health Center, Cincinnati Children's Hospital Medical Center and the Cincinnati VA Medical Center.

Fighting Cancer, Clinically

Why don't clinical treatments work the same for all patients, asks Sarah Palackdharry, MS

The current daily work of Sarah Palackdharry, MS, a senior research assistant in the Division of Hematology Oncology, focuses on head and neck cancer in humans.

Her work in a laboratory in the Vontz Center for Molecular Studies on UC's medical campus is translational and designed to explore why and how certain patients with head and neck cancer do respond to treatment and others don't. Palackdharry works closely with Trisha Wise-

Draper, MD, PhD, a medical oncologist and Vinita Takiar, MD, PhD, a radiation oncologist. Wise-Draper and Takiar both see patients at UC Health Barrett Cancer Center.

"We have many ongoing projects looking at everything from cancer metabolism to the immune response to cancer," says Palackdharry. "One of our projects revolves around the human oncogene DEK. It is involved in numerous biological process

"High [human oncogene] DEK expression in the tumor correlates with aggressive disease and poor patient survival. Interestingly, when DEK plasma levels are high, it correlates with the exact opposite. We believe DEK is able to manipulate the anti-tumor immune response and are trying to figure out how."



impacting DNA replication and repair.

"High DEK expression in the tumor correlates with aggressive disease and poor patient survival," says Palackdharry. "Interestingly, when DEK plasma levels are high, it correlates with the exact opposite. We believe DEK is able to manipulate the anti-tumor immune response and are trying to figure out how it is happening."

Palackdharry also uses correlative science for principal investigator trials to identify biomarkers to predict patient response to treatments. She serves as the correlative science specialist on the IIT Committee set up by the UC Cancer Institute to make sure clinical trial protocols incorporate laboratory science that will strengthen the overall impact.

Three years after joining the department, Palackdharry says she is loving her work and has found a mentor in Wise-Draper, an assistant professor in the Division of Hematology Oncology.

"In my time here, I've found that my heart really lies in working with clinical trials. Dr. Wise-Draper pushes me to become the best person I can be, to exceed in what interests me and to pursue what I really enjoy," Palackdharry says.
"Our main goal is to eventually identify treatments for head and neck cancer that will be more personalized and effective for patients.".





Keywords:

- Coagulation system and cancer
- Thrombotic disorders

Vladimir Bogdanov, PhD Associate Professor of Internal Medicine Division of Hematology Oncology

Research in our laboratory spans basic and translational cancer research, vascular biology, and post-transcriptional regulation of gene expression. Currently, the first area of focus comprises biological functions of Tissue Factor splice variants, as well as the roles they play in the progression of solid malignancies and in cancer-associated thrombotic disorders. The second area of focus comprises mechanistic contributions of erythrocytes to the development and propagation of systemic pro-inflammatory states in such settings as diet-induced obesity.

Key personnel: Clayton S. Lewis, PhD, post-doctoral fellow

Collaborators: Nigel Mackman, PhD; Henri Versteeg, PhD; Neal Weintraub, MD

Mentees: Clayton S. Lewis, PhD

✓ Yes, I am interested in taking on student research assistants.



Mahmoud Charif, MD

Associate Professor of Clinical Medicine Division of Hematology Oncology

I am collaborating with the breast cancer multidisciplinary team (Drs. Lower, Zhang, Khan, and Wong) on the study 'MED1 Estrogen Receptor Coactivator and Breast Cancer.' I am a member of the American Society of Clinical Oncology (ASCO) and the principal investigator on five clinical trials. I had an abstract presented at the College of American Pathologists Annual Meeting.

Keywords:

Breast cancer

· Dieast Calicei

• Hormone resistance Mentees:

• Her-2

Collaborators: Elyse Lower, MD; Xiaoting Zhang, PhD; Shagufta Khan, MD;

Dr. Wong

Mentees: Dr. Connolly, Dr. Elyse Harris, Dr. Phan

 ✓ Yes, I am interested in taking on student research assistants.

https://med.uc.edu/intmed/directory/entire-directory/Index/Pubs/charifm/

Rekha Chaudhary, MD

Adjunct Associate Professor of Medicine; Director of Hematology Oncology Fellowship Division of Hematology Oncology

I have been practicing neuro-oncology since 2010. I am a PI on multiple industry and cooperative group sponsored clinical trials. I am also Chairperson of the UC Brain Tumor Marketing Committee and Co-Chairperson of the UC Brain Tumor Clinical Trials Committee. Since I also have an interest in integrative oncology, I am writing and have received funding for a prospective trial looking at the feasibility of ketogenic diet in glioblastoma multiforme.

Collaborators: Robert Krikorian, PhD (Psychiatry); Amanda Stein, PhD

(Psychiatry); Tammy Ward, RD (UC Cancer Institute)

✓ Yes, I am interested in taking on student research assistants.

http://med.uc.edu/intmed/divisions/hematology-oncology/hematology-oncology-directory/faculty-directory/Index/Pubs/tripatrr/



Keywords:

- Neuroncology
- Ketogenic diet
- Integrative oncology

Tahir Latif, MBBS, MBA, FACPProfessor of Clinical Medicine

Division of Hematology Oncology

I joined UC in 2010 after 6 years in private practice. Since then I have served as the institutional PI of several clinical trials in the area of malignant hematology. I also play a major role in patient enrollment in the area of solid tumor oncology for lung, head and neck and GI cancer patients. My personal focus over the last couple of years has been on the prevention and treatment of CNS involvement by diffuse large B cell lymphoma. I am also Director, Infusion Services, UC Medical Center.

Collaborators: James Driscoll, MD, PhD; Imran Arif, MD; Mohammad

Azam, PhD (Cincinnati Children's Hospital Medical Center Experimental Hematology); Steve Woodle, MD (UC Transplant

Surgery)

 ✓ Yes, I am interested in taking on student research assistants.

http://med.uc.edu/intmed/divisions/hematology-oncology/hematology-oncology-directory/faculty-directory/Index/Pubs/latiftr/



- Solid tumor oncology
- Central nervous system
- Diffuse large b cell lymphoma



Carol Mercer, PhD
Research Assistant Professor
Division of Hematology Oncology

This year, we published two papers on autophagy, mTOR inhibitors and phenformin in HCC. We are currently working on a project that extends this work, looking at the mechanism and therapeutic importance of phospholipid metabolism at mitochondria-associated membranes (MAMs). In a new project funded by RIDE Cincinnati, we are studying selective autophagy and the role of CALCOCO1 in breast cancer.

Keywords:

Autophagy

Mitophagy

mTOR

Metabolism

Phospholipids

Collaborators: Xiaoting Zhang, PhD (Cancer Biology), Kenneth Setchell, PhD

(Director of the Division of Mass Spectrometry, CCHMC); Joshua

J Coon

 ✓ Yes, I am interested in taking on student research assistants.



John C. Morris, MD
Professor of Medicine
Division of Hematology Oncology

We have been studying interleukin-15 (IL-15) expressing tumors cells as an approach to antitumor vaccination. While active against pre-established mouse lung tumors, this approach is not curative. To enhance the effect of the vaccine we are examining the use of antibodies and decoy molecules that up-regulate NK cell function. I am also Director of Thoracic Oncology Programs and of Experimental Therapeutics and Co-Director, UC Lung Cancer Center.

Keywords:

Lung cancer

 Head and neck cancer

Vaccines

• Interleukin-15

NK Cells

Immunotherapy

Key personnel: Donatien Kamdem Toukam, PhD

Collaborators: Sandra L. Starnes, MD; Thomas A. Waldmann, MD (NCI,

Bethesda, MD); Jason Steel, PhD (Queensland University, Australia); Lt. Brain J. Morrison, PhD (Naval Medical Research

Center, Silver Spring, MD); Joo-Youp Lee, PhD

Mentees: Donatien Kamdem Toukam, PhD

✓ Yes, I am interested in taking on student research assistants.

https://uchealth.com/physician/john-morris/?ref=635&site=2

Olugbenga O. Olowokure, MD Associate Professor of Clinical Medicine Division of Hematology Oncology

I specialize in gastrointestinal cancers such as malignancies of the pancreas, colon, rectum, anus, esophagus, stomach, small intestine, GIST tumors, carcinoid tumors, liver, gallbladder, and bile ducts/ cholangiocarcinomas. As our most senior GI oncologist, I am the principal investigator or sub PI on all GI related malignancy protocols at the University of Cincinnati Cancer Institute. I am also Director, Inpatient Service, UC Medical Center.

Collaborators: Xiaoyang Qi, PhD

 ✓ Yes, I am interested in taking on student research assistants.

http://med.uc.edu/intmed/divisions/hematology-oncology/hematology-oncology-directory/faculty-directory/Index/Pubs/olowokoo/



Keywords:

- Gastrointestinal cancers
- Immunotherapy
- Cholangiocarcinoma
- Novel chemotherapy modalities
- Biliary cancers
- Hepatocellular carcinoma
- Pancreatic cancer

Xiaoyang Qi, PhD
Professor of Medicine
Division of Hematology Oncology

Our biggest accomplishment this year is completion of the phase 1a clinical trial for BXQ-350 (SapC-DOPS) by Bexion Pharmaceuticals. Media coverage included the *Cincinnati Enquirer*, "Patient No. 1 and the cancer trial here that just might change everything", in August 2018. https://www.cincinnati.com/story/news/2018/08/08/possible-answer-cancer-made-cincinnati/879696002/ and in *USA Today*, "The first human trials of this experimental, cancer-killing drug could change everything", August 13, 2018. https://www.usatoday.com/story/news/nation-now/2018/08/09/researchers-test-experimental-drug-could-answer-cancer/948394002/

Key personnel: Subrahmanya Duttu Vallabhapurapu, PhD;

Harold W. Davis, PhD

Collaborators: Vladimir Bogdanov, PhD; David Plas, PhD; Ying Sun, PhD;

John Morris, MD; Olugbenga Olowokure, MD; Syed Ahmed, MD

Mentees: Kombo N'Guessan, BS; Ahmet Kaynak, BS, MS



- Anti-cancer drug development
- SapC-DOPS
- Molecular targeting
- Translational research
- Tumor modeling



Neetu Radhakrishnan, MDAssistant Professor of Clinical Medicine
Division of Hematology Oncology

as data on these ethnicities are rare in the US.

Keywords:

- Breast cancer
- Lymphomas
- Myeloproliferative disorders
- aHUS
- TTP
- Multiple Sclerosis

✓ Yes, I am interested in taking on student research assistants.

http://med.uc.edu/intmed/divisions/hematology-oncology/hematology-oncology-directory/faculty-directory/Index/Pubs/radhaknu/

My main areas of interest are breast cancer, lymphomas, myeloproliferative disorders, aHUS, and TTP. I am also interested in assessing the response of multiple sclerosis patients to taxane and platinum containing chemotherapy. I am also interested in identifying, quantifying and characterizing the prevalence of breast and prostate cancer in the Asian, Southeast Asian and Middle Eastern populations



Energetics

Metabolism

· Signaling in

cancers

Atsuo Sasaki, PhD
Associate Professor
Division of Hematology Oncology

We are very proud that Dr. Satoshi Kofuji and Dr. Hirofumi Yoshino get tenuretrack assistant professor after training in our lab, and that Ms. Kara Wolfe and Dr. Sasaki both have received fellowship for research abroad.

Key personnel: Sho Tabata, PhD; Mika Sasaki, MS

Collaborators: Carol Mercer, PhD; Trisha Wise-Draper, MD, PhD; David Plas,

PhD; Tom Cunningham, PhD; Maria Czyzyk-Krzeska, MD, PhD;

Pankaj Desai, PhD

Mentees: Kara Wolfe, Hongyang Yu, Mitsuo Hinoi, Mio Harachi,

Jared Iding

http://www.thesasakilab.org/

Pier Paolo Scaglioni, MD Professor and Division Director Division of Hematology Oncology

We study the KRAS and MYC oncogenes using mouse models, cell lines, small molecule inhibitors, RNAi and CRISPR/CAS9 to identify novel targets for therapy in lung cancer and leukemia. We identified focal adhesion kinase, the XPOI nuclear export receptor and fatty acid metabolism as novel therapeutic targets. We also identified the SUMO E3 ligase PIAS1 a critical regular of MYC. These findings led to several clinical trials. We welcome new trainees.

Key personnel: Caterina Bartolacci, PhD (post-doc); Cristina Andreani, PhD

(post-doc); Margherita Melegari, MD, PhD (Research Associate);

Rebecca Holmes (Research Technician)

Collaborators: Jun-Lin Guan, PhD

Mentees: Caterina Bartolacci, PhD (post-doc), Cristina Andreani, PhD

(post-doc)

✓ Yes, I am interested in taking on student research assistants.

https://med.uc.edu/intmed/divisions/hematology-oncology/about



Keywords:

- Mutant KRAS
- MYC
- PML tumor suppressor
- Lung cancer
- Lipid metabolism in cancer
- cancer
- Sumoylation
- Promyelocytic leukemia

Trisha Wise-Draper MD, PhD

Assistant Professor of Clinical Medicine Medical Director UCCI Clinical Trials Office Division of Hematology Oncology

I run a co-PI laboratory with Vinita Takiar, MD, PhD, exploring mechanisms of treatment resistance in head and neck cancer. We design and execute investigator initiated clinical trials with correlative analysis to better understand how drugs including immunotherapy impact the patient. This translational research allows for development of future trials using new combinations to overcome treatment resistance achieving better patient outcomes. A recent study, UCCI-HN-15-01, was highlighted at ASCO in 2018 underscoring the importance of these investigations.

Key personnel: Sarah Palackdharry, Rachel Vachon, Melissa Asman, Alison

Kastl, Nicky Kurtzweil, Barbara Burke, Benjamin Quast

Collaborators: Vinita Takiar, MD, PhD; Laura Conforti, PhD; Edith Janssen,

PhD; Scott Langevin, PhD; Senu Apewokin, MD; Jun Lin Guan,

PhD; Lisa Privette, PhD; Kakajan Komurov, PhD

Mentees: Vidhya Karivedu, Jen Leddon, Eejung Kim, Matt Cortese,

Logan Roof, Eric Vick, Elyse Harris, Lauren McKenzie

 ✓ Yes, I am interested in taking on student research assistants.



- Head and neck cancer
- Experimental therapeutics
- Immunotherapy
- Drug resistance
- DEK oncogene

DISCOVER & INNOVATE

Hematology Oncology

PUBLICATIONS July 1, 2017 thru June 30, 2018

- A single high-fat meal provokes pathological erythrocyte remodeling and increases myeloperoxidase levels: implications for acute coronary syndrome. Benson TW, Weintraub NL, Kim HW, Seigler N, Kumar S, Pye J, Horimatsu T, Pellenberg R, Stepp DW, Lucas R, Bogdanov VY, Litwin SE, Brittain JE, Harris RA.Lab Invest. 2018 Mar 23. doi: 10.1038/s41374-018-0038-3. [Epub ahead of print] PMID: 29572498
- Deletion of the Duffy antigen receptor for chemokines (DARC) promotes insulin resistance and adipose tissue inflammation during high fat feeding. Benson TW, Weintraub DS, Crowe M, Yiew NKH, Popoola O, Pillai A, Joseph J, Archer K, Greenway C, Chatterjee TK, Mintz J, Stepp DW, Stansfield BK, Chen W, Brittain J, Bogdanov VY, Gao Y, Wilson JG, Tang Y, Kim HW, Weintraub NL. Mol Cell Endocrinol. 2018 Jan 16. pii: S0303-7207(18)30015-7. doi: 10.1016/j.mce.2018.01.006. [Epub ahead of print] PMID: 29341885
- Tissue factor variants induce monocyte transformation and transdifferentiation into endothelial cell-like cells. Arderiu G, Espinosa S, Peña E, Crespo J, Aledo R, Bogdanov VY, Badimon L. J Thromb Haemost. 2017 Aug;15(8):1689-1703. doi: 10.1111/jth.13751. PMID: 28585414
- 4 Interplay between alternatively spliced Tissue Factor and full length Tissue Factor in modulating coagulant activity of endothelial cells. Ünlü B, **Bogdanov VY**, Versteeg HH. Thromb Res. 2017 Aug;156:1-7. doi: 10.1016/j.thromres.2017.05.028. PMID: 28570958
- 5 Orr-Asman MA, Chu Z, Jiang M, Worley M, LaSance K, Koch SE, Carrelra VS, Dahche HM, Plas DR, Komurov D, Qi X, Mercer CA, Anthony LB, Rubinstein J, Thomas HE, mTOR Kinase Inhibition Effectively Decreases Progression of a Subset of Neuroendocrine Tumors that Progress on Rapalog Therapy and Delays Cardiac Impairment. Molecular Cancer Therapeutics, 2017 Nov, 16(11):2432-2441
- Veiga SR, Ge X, Mercer CA, Hernandez-Alvarez MI, Thomas HE, Hernandez-Lopez J, Cajal SR, Zorzano A, Thomas G, Kozma SC, Phenformin-Induced Mitochondrial Dysfunction Sensitizes Hepatocellular Carcinoma for Dual Inhibition of mTOR, Clinical Cancer Research, 2018 April 24
- 7 R-2HG Exhibits Anti-tumor Activity by Targeting FTO/m6A/MYC/CEBPA Signaling. Su R, Dong L, Li C, Nachtergaele S, Wunderlich M, Qing Y, Deng X, Wang Y, Weng X, Hu C, Yu M, Skibbe J, Dai Q, Zou D, Wu T, Yu K, Weng H, Huang H, Ferchen K, Qin X, Zhang B, Qi J, Sasaki AT, Plas DR, Bradner JE, Wei M, Marcucci G, Jiang X, Mulloy JC, Jin J, He C, Chen J. Cell. 2018;172(1-2):90-105. e23. doi: 10.1016/j.cell.2017.11.031. Epub 2017 Dec 14. PMID: 29249359
- Pharmacologic Targeting of S6K1 in PTEN-Deficient Neoplasia. Liu H, Feng X, Ennis KN, Behrmann CA, Sarma P, Jiang TT, Kofuji S, Niu L, Stratton Y, Thomas HE, Yoon SO, Sasaki AT, Plas DR. Cell Rep. 2017 ;18(9):2088-2095. doi: 10.1016/j.celrep.2017.02.022. PMID: 28749155

- M. Orr-Asman, Z. Chu, M. Jiang, M. Worley, K. LaSance, S.E. Koch, V.S. Carreira, H.M. Dahche, D.R. Plas, K. Komurov, X. Qi, C.A. Mercer, L.B. Anthony, J. Rubinstein, and H.E. Thomas, mTOR Kinase Inhibition Effectively Decreases Progression of a Subset of Neuroendocrine Tumors that Progress on Rapalog Therapy and Delays Cardiac Impairment. Mol. Cancer Ther. (2017) 16:2432-2441. PMID: 28864682.
- N. Shukla, H.W. Davis, S.D. Vallabhapurapu, and X. Qi, AS1411 enhances cytotoxicity of SapC-DOPS via surface phosphatidylserine elevation in glioblastoma, UC Research Day, (September 20, 2017) Cincinnati, OH, USA. Outstanding Clinical Viginette Presentation.
- N. Shukla, H.W. Davis, S.D. Vallabhapurapu, and X. Qi, AS1411 enhances cytotoxicity of SapC-DOPS via surface phosphatidylserine elevation in glioblastoma, Neuro-Oncology, (2017) 19(Suppl 6): Pages vi87.
- N. Shukla, H.W. Davis, S.D. Vallabhapurapu, O. Brijawi, and X. Qi, AS1411 enhances cytotoxicity of SapC-DOPS via surface phosphatidylserine elevation in glioblastoma, The 22nd Annual Scientific Meeting of the Society for Neuro-Oncology (SNO), (November 16-19, 2017) San Francisco, CA, USA.
- Y. Sun, B. Liou, Z. Chu, V. Inskeep, R. Blackwood, H.W. Davis, and X. Qi, Systemic CNS-delivery of glucocerebrosidase by SapC-DOPS nanovesicles for neuronopathic Gaucher disease therapy, Molecular Genetics and Metabolism (2018) 123: S137–S138. DOI:10.1016/j. ymgme.2017.12.377.
- X. Qi, H.W. Davis, Z. Chu, S.D. Vallabhapurapu, N. Hussain, R.S. Franco, J.C. Morris, A. Johnson, O.O. Olowokure, Combined effect of gemcitabine (GEM) and SapC-DOPS nanovesicles on pancreatic ductal adenocarcinoma (PDAC) in mice, the 2018 American Society of Clinical Oncology (ASCO) Annual Meeting, (June 1-5, 2018) Chicago, IL, USA. J. Clin. Oncol. (2018) 36(Suppl): e16209.
- O. Rixe, J.C. Morris, V.K. Puduvalli, J.L. Villano, T.M. Wise-Draper, C. Muller, A. Johnson, R. Wesolowski, X. Qi, First-in-human, first-in-class phase 1a study of BXQ-350 for solid tumors and gliomas, the 2018 American Society of Clinical Oncology (ASCO) Annual Meeting, (June 1-5, 2018) Chicago, IL, USA. J. Clin. Oncol. (2018) 36(Suppl): 2517
- Zhao, D, Wang, T, Nahan, K, Guo, X, Zhang, Z, Dong, Z, Chen, S, Chou, D, Hong, D, Kumta, P, and W, Heineman. In vivo characterization of magnesium alloy biodegradation using electrochemical H2 monitoring, ICP-MS, and XPS. Acta Biomaterialia. 50:556-565, 2017.
- 17 Lu, S. and Z. Dong. Overexpression of secretory phospholipase A2-lla supports cancer stem cell phenotype via HER/ERBB-elicited signaling in lung and prostate cancer cells. Int J Oncol, 50:2113-2122, 2017
- 18 Koo, Y, Lee H, Dong Z, Kotoka R, Sankar J, Huang and Yun Y. The Effects of Static and Dynamic Loading on Biodegradable Magnesium Pins In Vitro and In Vivo. Scientific Reports. 7:14710, 2017
- 19 Zandvakili I, Lin Y, Morris JC, Yi Zheng Y. (2017) Rho GTPases: Anti- or pro- neoplastic targets? Oncogene. 36:3213-3222.

- Sarantopoulos J, Mita AC, He A, Wade JL, Hsueh C-T, Morris JC, Lockhart AC, Quinn DI, Hwang J, Mier J, Zhang W, Wack C, Yin J, Clot P-F, Rixe, O. (2017) Safety and pharmacokinetics of cabazitaxel in patients with hepatic impairment: A phase I dose-escalation study. Cancer Chemother Pharmacol. 79:339-351.
- 21 Wise-Draper TM, Moorthy G, Salkeni MA, Abdel Karim N, Thomas HE, Mercer CA, Beg MS, O'Gara S, Olowokure O, Fathallah H, Kozma SC, Thomas G, Rixe O, Desai P, Morris JC. (2017) A phase Ib study of the dual PI3K/mTOR inhibitor BEZ235 combined with everolimus in patients with advanced solid malignancies. Targ Oncol. 12; 323–332.
- 22 Haque S, **Morris JC**. (2017). Transforming growth factor-b: A therapeutic target for cancer. Human Vaccine Immunother. 13:1741-1750.
- 23 Berzofsky JA, Terabe M, Trepel JB, Pastan I, Stroncek DF, Morris JC, Wood LV. (2017) Cancer vaccine strategies: Translation from mice to human clinical trials. Cancer Immunol Immunother. [E-published ahead of print].
- 24 Wise-Draper T, Sendilnathan A, Palackdharry S, Nicholas Pease N, Qualtieri J, Butler R, Hashemi-Sadraei N, Morris JC, Patil Y, Wilson K, Mark J, Casper KA, Takiar V, Lane A, Lisa Marie Privette-Vinnedge LM. (2018) Decreased plasma DEK oncogene levels correlate with p16-negative disease and advanced tumor stage in a case-control study of patients with head and neck squamous cell carcinoma Transl Oncol. 11:168-174.
- 25 Abdel Karim N, Schuster J, Eldessouki I, Garber, O, Namad T, Wang J, Xie C, Morris JC. (2018) Pulmonary sarcomatoid carcinoma: The University of Cincinnati experience. Oncotarget. 9:4102-4108.
- 26 Ferris RL, Saba NF, Gitlitz B, Haddad R, Sukari A, Neupane P, Morris JC, Misiukiewicz M, Bauman JE, Fenton M, Jimeno A, Adkins DR, Guarino M, Sacco AG, Shirai K, Bowles D, Gibson M, Nwizu T, Gottardo R, Manjarrez KL, Dietsch GN, Bryan JK, Hershberg RM, Cohen EE. (2018) Active8: Results of a randomized, double- blind, placebo-controlled Phase 2 study of chemotherapy plus cetuximab in combination with motolimod immunotherapy in patients with recurrent or metastatic squamous cell carcinoma of the head and neck. JAMA Oncol. 2018. (E-published ahead of print).
- 27 Morrison, BJ, Steel JC, Morris JC. (2018) Reduction in MHC-I expression limits T- lymphocyte-mediated killing of cancer-initiating cells. BMC Cancer. 18:469.
- 28 Morrison, BJ, Mones A-A, Morris, JC, Steel, JC. Localization of human recombinant adenoviral vectors to the mitochondria following transduction of human cell lines. Acta Virologica (In press).
- 29 Savona MR, Kolibaba K, Conkling P, Kingsley EC, Becerra C, Morris JC, Rifkin RM, Laille E, Kellerman A, Stacey M, Ukrainsky M, Dong Q, Barry S. Skikne B. Extended dosing with CC-486 (oral azacitidine) in patients with hematologic malignancies. Am J Hematol. (In press).

- 30 Pal SKM, Forero-Torres A, Kolibaba K, Thomson J, Morris JC, MD5, Chhabra S, Hoimes C, Vogelzang N, Boyd T, Gartner E, Carret A-S10, Smith DC. A phase 1 trial of SGN-CD70A in patients with CD70-positive renal cell carcinoma. (Submitted).
- 31 Garber O, Eldessouki I, Bahassi E, Morris JC, Abdel-Karim N. Exosomes as a surrogate marker for autophagy. (Submitted)
- 32 V. Ribrag, D.E. Avigan, D.J. Green, T. Wise-Draper, J.G. Posada, R. Vij, Y. Zhu, M.Z.H. Farooqui, P. Marinello, D.S. Siegel. Phase 1b Trial of Pembrolizumab Monotherapy for Relapsed/Refractory Multiple Myeloma: KEYNOTE-013. (manuscript in preparation).
- 33 Sulsal Haque, Muhammed K. Riaz, Sarah Z. Hassan, Vidhya Karivedu, Jun Ying, Vinita Takiar, Trisha Wise-Draper. Outcomes in patients with head and neck squamous cell carcinoma requiring salvage surgery after definitive therapy. (manuscript in preparation).
- Satoshi Kofuji, Akiyoshi Hirayama, Kazutaka Sumita, Hirofumi Yoshino, Mikako Warren, Risa Kawaguchi, Tatsuya Ozawa, Nobuyuki Onishi, Kara Wolfe, Koichi Okumura, Annmarie Ramkissoon, Lionel M.L. Chow, Akshiv Malhotra, Jumpei Terakawa, Takiko Daikoku, Trisha Wise-Draper, Nazanin Majd, Kaori Kofuji, Mika Sasaki, Masaru Mori, Dimitrios Anastasiou, Hiroaki Wakimoto, Holger Bierhoff, Craig Horbinski, Eric Holland, Hideyuki Saya, Ingrid Grummt, Paul S. Mischel, Tomoyoshi Soga, and Atsuo T. Sasaki. IMPDH2 requirement for anabolic GTP metabolism and tumor formation in glioblastoma. (manuscript submitted to Cancer Cell).
- 35 Laura Agresta, Cassandra M. Hennies, Rachel L. Cantrell, Maria A. Lehn, Laura Conforti, **Trisha M. Wise-Draper**, Kasper H.N. Hoebe, Edith M. Janssen. The Emerging Role of CD244 Signaling in Immune Cells of the Tumor Microenvironment. (manuscript submitted to Oncoimmunology).
- 36 Ameet A. Chimote, Andras Balajthy, Michael J. Arnold, Hannah Newton, Peter Hajdu, Julianne Qualtieri, Trisha Wise-Draper and Laura Conforti. Activation of KCa3.1 channels enhances the ability of circulating CD8+ T cells of head and neck cancer patients to infiltrate an adenosine-rich microenvironment. (manuscript accepted in Science Signaling).
- 37 Haque SU, Niu L, Kuhnell D, Hendershot J, Biesiada J, Niu W, Hagan MC, Kelsey KT, Casper KA, Wise-Draper TM, Medvedovic M, Langevin SM. Differential expression and prognostic value of long non-coding RNA in HPV-negative head and neck squamous cell carcinoma. Head Neck. 2018 Mar 25. PMID: 29575229.
- 38 Wise-Draper T, Sendilnathan A, Palackdharry S, Pease N, Qualtieri J, Butler R, Sadraei NH, Morris JC, Patil Y, Wilson K, Mark J, Casper K, Takiar V, Lane A, Privette Vinnedge L. Decreased plasma DEK Oncogene Levels Correlate with p16-Negative Disease and Advanced Tumor Stage in a Case-Control Study of Patients with Head and Neck Squamous Cell Carcinoma. Transl Oncol. 2017 Dec 28;11(1):168-174. PMID: 29289845.

DISCOVER & INNOVATE

Hematology Oncology

PUBLICATIONS CONTINUED

- 39 Langevin S, Kuhnell D, Parry T, Biesiada J, Huang S, Wise-Draper T, Casper K, Zhang X, Medvedovic M, Kasper S. Comprehensive microRNA-sequencing of exosomes derived from head and neck carcinoma cells in vitro reveals common secretion profiles and potential utility as salivary biomarkers. Oncotarget. 2017 Jul 27;8(47):82459-82474 PMID: 29137278
- 40 Liau LM, Ashkan K, Tran DD, Campian JL, Trusheim JE, Cobbs CS, Heth JA, Salacz M, Taylor S, D'Andre SD, Iwamoto FM, Dropcho EJ, Moshel YA, Walter KA, Pillainayagam CP, Aiken R, Chaudhary R, Goldlust SA, Bota DA, Duic P, Grewal J, Elinzano H, Toms SA, Lillehei KO, Mikkelsen T, Walpert T, Abram SR, Brenner AJ, Brem S, Ewend MG, Khagi S, Portnow J, Kim LJ, Loudon WG, Thompson RC, Avigan DE, Fink KL, Geoffroy FJ, Lindhorst S, Lutzky J, Sloan AE, Schackert G, Krex D, Meisel HJ, Wu J, Davis RP, Duma C, Etame AB, Mathieu D, Kesari S, Piccioni D, Westphal M, Baskin DS, New PZ, Lacroix M, May SA, Pluard TJ, Tse V, Green RM, Villano JL, Pearlman M, Petrecca K, Schulder M, Taylor LP, Maida AE, Prins RM, Cloughesy TF, Mulholland P, Bosch ML. First results on survival from a large Phase 3 clinical trial of an autologous dendritic cell vaccine in newly diagnosed glioblastoma. J Transl Med. 2018 May 29;16(1):142. doi: 10.1186/s12967-018-1507-6. PubMed PMID: 29843811; PubMed Central PMCID: PMC5975654.
- 41 Lower EE, Charif M, Bartelt M. Reduced dose pegfilgrastim is associated with less bone pain without increased neutropenia: a retrospective study. Cancer Chemother Pharmacol. 2018 Jul;82(1):165-170. doi: 10.1007/s00280-018-3607-7. Epub 2018 Jun 5. PMID: 29869680.
- 42 Yang Y, Leonard M, Zhang Y, Zhao D, Charif M, Khan S, Wang J, Lower EE, Zhang X. HER2-Driven Breast Tumorigenesis Relies upon Interactions of the Estrogen Receptor with Coactivator MED1. Cancer Res. 2018 Jan 15;78(2):422-435. doi: 10.1158/0008-5472. CAN-17-1533. Epub 2017 Nov 29. PMID: 29187405
- 43 Randhawa J, Charif M, Deeb A, Haque S-U, Spiro T, Haddad A, Jia X, Onyshchenko M, Shafiei S, Sakruti S, Garje R, Venur VA, Daw H. Predictive Factors for Late (>5 Years) Distant Recurrences in Hormone Receptor (HR) Positive, Human Epidermal Growth Factor Receptor 2 (HER2) Negative Breast Cancer Patients: >20 Year Follow Up. Austin J Clin Case Rep. 2017; 4(2): 1119.
- 44 Baughman RP, **Lower EE**. Steroids for sarcoidosis: How much and for how long? Respir Med. 2017 Dec 15. pii: S0954-6111(17)30419-5. doi: 10.1016/j. rmed.2017.12.009 [Epub ahead of print].
- 45 Yang Y, Leonard M, Zhang Y, Zhao D, Charif M, Khan S, Wang J, Lower EE, Zhang X. HER2-driven Breast Tumorigenesis Relies upon Interactions of the Estrogen Receptor with Coactivator MED1. Cancer Res. 2017 Nov 29. pii: canres.1533.2017. doi: 10.1158/0008-5472.CAN-17-1533. [Epub ahead of print]

- 46 Ruiz-Torres SJ, Benight NM, Karns RA, Lower EE, Guan JL, Waltz SE. HGFL-mediated RON signaling supports breast cancer stem cell phenotypes via activation of non-canonical β-catenin signaling. Oncotarget.2017 Jul 22;8(35):58918-58933. doi: 10.18632/oncotarget. 19441. eCollection 2017 Aug 29.
- 47 Lower EE, Khan S, Kennedy D, Baughman, RP. Discordance of the estrogen receptor and HER-2/neu in breast cancer from primary lesion to first and second metastatic site. Breast Cancer (Dove Med Press). 2017 Aug 2;9:515-520. doi: 10.2147/BCTT.S137709. eCollection 2017.
- 48 Kirkil G, **Lower EE**, Baughman, RP. Predictors of Mortality in Pulmonary Sarcoidosis. Chest. 2017 Jul 18. pii: S0012-3692(17)31255-2. doi: 10.1016/j. chest.2017.07.008. [Epub ahead of print]
- 49 Zhou Y, Lower EE, Li H, Farhey Y, Baughman RP. Clinical characteristics of patients with bone sarcoidosis. Semin Arthritis Rheum. 2017 Aug;47(1):143-148. doi: 10.1016/j.semarthrit.2017.02.004. Epub 2017 Feb. 10.
- 50 Sherrill J. Slichter, M.D., Larry J. Dumont, PhD, MBA, Jose A. Cancelas, MD, PhD, Terry Gernsheimer, MD5, Zbigniew Szczepiorkowski, MD, PhD, Nancy M. Dunbar, MD, Stephen Medlin, DO, FACP, MeLinh Jones, B.S., Neeta Rugg, M.S., Gautham Prakash, B.S., Greggory J. Housler, MSc, MBA, Victor W. MacDonald, Ph.D., Peter Hmel, M.S. and Janet H. Ransom, Ph.D. Safety and Efficacy of Cryopreserved Platelets in Bleeding Thrombocytopenic Patients. Transfusion. Accepted and pending Publication 2018

Division of

Immunology, Allergy and Rheumatology

Our Division undertakes a wide range of research that is grounded in immunology and inflammation. Highlights of this year's research include: publication of a novel genetic cause of a mouse model of primary biliary cholangitis (PBC), a paper on prevention of food allergy and suppression of established food allergy by neutralization of TSLP, IL-25 and IL-33, a publication using a novel way to suppress anaphylaxis by using an Anti-Fc receptor monoclonal antibody, a paper showing that house dust-mite allergy is independent of IgE and FceR1a, a paper on targeted inhibition of Axl receptor tyrosine kinase in nephritis, a paper on the genetic basis of house dust-mite allergy, and a paper on targeting innate immunity to reverse Type 1 diabetes.



William M. Ridgway, MD
DIVISION DIRECTOR

Research Focus Areas/Types:

The research in the Division spans the spectrum of basic immunological research. Research projects include:

- Investigations to the pathogenesis of food allergy/ hypersensitivity
- Anaphylaxis, new therapies for asthma and allergic diseases
- Mechanisms of occupational lung disease
- Pathogenesis of Primary biliary Cirrhosis and Type 1 Diabetes (organ specific autoimmunity)
- Pathogenesis of cutaneous systemic lupus erythematosus (SLE)
- Novel therapies for autoimmune disease

Investigators/Trainees:

We have five MD and three PhD researchers and three labs. We hired a new PhD investigator in immunology, Dr. Wenhai Shao, who specializes in lupus mouse models and immune cell signaling. The Evelyn Hess Chair for Lupus Research is now officially established and we will start the search for the first occupant of the Hess Chair. Overall, the Division published over 50 articles this year.

Funding types:

- National Institutes of Health
- VA Medical Center
- UC College of Medicine and Department of Internal Medicine
- Industry and public-private partnerships and philanthropy

Mentoring:

We have a T32 in Allergy/ Immunology, one participant in the CSTP program, a participant in the young faculty mentored journal club, and two separate ACGME accredited fellowship programs whose goal is to produce academic allergists and rheumatologists.

Collaborations:

In the coming years, a major effort will be the development of the UC Lupus Center. There is now a critical mass of SLE researchers on campus, including basic and clinical research programs. This year we will organize seminars to encourage cross-disciplinary research in SLE that involves both basic investigators and clinicians.

Next Generation

David Bernstein, MD, advances asthma research while nurturing future investigators

David Bernstein, MD, has been conducting research at UC for more than three decades, but this hasn't slowed his interest in finding breakthroughs to tackle asthma and allergy.

An emeritus professor in the Division of Immunology, Allergy and Rheumatology, Bernstein spent the past five years working with an international team of clinicians and scientists to advance our knowledge of a rare occupational disease, diisocyanate-induced asthma (DA).

Their work, published in The Journal of Allergy Clinical Immunology, describes the presence of genetic variants with gene regulatory effects that are associated with DA and demonstrates their potential functional relevance. It represents a key step in understanding the mechanism of this condition.

Annually about 280,000 workers in the United States are exposed to diisocyanates and up to five percent of these individuals can develop asthma or respiratory conditions as a result. Diisocyanates are used in the manufacture of polyurethane products used for car paints, boats, furniture, appliance and electronics. They are considered chemical sensitizers and over time exposure even at lower concentrations can trigger an


asthmatic response in individuals.

"To study a rare disease generally requires collaborative skills, extroverted personality, entrepreneurial spirit and an interest in developing new ideas," says Bernstein. "The key to successful team science is establishing trust within the collaborative group."

Bernstein, who has been on faculty at UC since 1982, received his medical degree in the College of Medicine and followed with residency at Cleveland Clinic and a fellowship at Northwestern University. He says a successful physician-scientist needs a few key elements—"fire in the belly", great mentoring, strong institutional support, excellent collaborators, persistence and an effective mix of clinical work and scientific research.

Bernstein has served as the principal investigator of the Allergy and Immunology T32 training grant for research fellows in training at UC since 2004.

"An important goal throughout my career has been to understand and investigate the basic mechanisms of disease as a way of discovering new knowledge to improve patient outcomes," says Bernstein. "A legacy I have nurtured and hope endures in the College of Medicine is our ability to train the next generation of allergy researchers." •



Bernstein says a successful physician-scientist needs a few key elements—"fire in the belly", great mentoring, strong institutional support, excellent collaborators, persistence and an effective mix of clinical work and scientific research.





David I. Bernstein, MDEmeritus Professor of Medicine
Division of Immunology, Allergy and Rheumatology

We published results of next generation sequencing study of workers with occupational asthma in the *Journal of Allergy and Clinical Immunology*. We received a departmental grant to study the regulatory function of occupational asthma associated variant alleles.

Keywords:

• Asthma

• Occupational asthma

• Allergen

immunotherapy

Key personnel: Zana Lummus, PhD; Banu Kesavalu, MS **Collaborators:** Kenneth Kaufman, PhD; Patrick Ryan, PhD

Mentees: Anh Dao, MD; Amy Eapen, MD

✓ Yes, I am interested in taking on student research assistants.

Additional keywords: Environmental; Genetic



Jonathan Bernstein, MD

Professor of Clinical Medicine (Adjunct)

Division of Immunology, Allergy and Rheumatology

Research efforts focus on investigating hereditary and other forms of angioedema, chronic urticaria, rhinitis and asthma.

Key personnel: Debajyoti Ghosh, PhD; Umesh Singh, MD, PhD, MS

 ✓ Yes, I am interested in taking on student research assistants.


Keywords:

Angioedema

Asthma

Urticarial

Additional keywords: Hereditary; Environment



Fred D. Finkelman, MD

Walter A. and George McDonald Foundation Chair Professor of Internal Medicine (emeritus) Division of Immunology, Allergy and Rheumatology

Projects: Protection against antibody-mediated disease by wimpy antibodies; Mechanisms of IgG-mediated anaphylaxis; Suppression of food allergy by rapid desensitization. Promotion of allergy by the unfolded protein response is the biggest accomplishment of the past.

Keywords:

Anaphylaxis

Food allergy

 Unfolded protein response

Rapid desensitization

Wimpy antibodies

Key personnel: Suzanne Morris, PhD; Marat Khodoun, DVM, PhD;

Unni Samavedam, PhD; Christopher McKnight, MD

Collaborators: George Deepe, Marc Ehlers, Matthias Piepp, Wenhai Shao,

Daniel Conrad, Hua Huang, Simon Hogan, Raif Geha, Jörg Köhl, Rudolf Manz, Christian Fernandez, Xiu-Min Li

Mentees: Unni Samavedam, PhD; Christopher McKnight, MD

Marat Khodoun, DVM, PhD

Research Assistant Professor
Division of Immunology, Allergy and Rheumatology

Recently, we received a DCI Paul Teschan Reserve Fund research grant in collaboration with Laura Conforti, PhD (Nephrology). I received a travel award for the 2018 World Immune Regulation Meeting in Switzerland. We published a manuscript in the *Journal of Allergy and Clinical Immunology*. I am very open to new collaborations.

Key personnel: Elizabeth Angerman

Collaborators: Laura Conforti, PhD; Fred Finkelman, MD; Stephen Waggoner, PhD

Mentees: Tina Voegel



Keywords:

- Food allergy
- Anaphylaxis
- Autoimmunity
- Lupus
- Humanized animal models

Christopher G. McKnight, MD

Instructor of Medicine

Division of Immunology, Allergy and Rheumatology

Leveraging the significance of IL-4Ra in allergic processes, I am investigating the mechanism of airway hyperresponsiveness in experimental asthma. I plan to broaden this work's findings to address the significance of goblet cell metaplasia in many forms of airway disease.

Collaborators: Fred Finkelman, MD; Tim Weaver, PhD



Keywords:

- Asthma
- · Allergic airway disease
- Disease modeling
- Airway hyperresponsiveness

Suzanne C. Morris, PhD

Research Associate Professor of Medicine Division of Immunology, Allergy and Rheumatology

Areas of interest: optimization of drug inhibition of IgE-mediated anaphylaxis; investigation of role the hinge region length of Ig as well as the isotype of the Ig plays in the ability of the Ig to limit or ameliorate host damaging responses; determination of whether established food allergy can be safely suppressed by rapid desensitization with anti-FceR1a mAb and the evaluation of whether food allergens promote pro-Th2 cytokine production and food allergy by induction of the unfolded protein response.

Collaborators: Fred Finkelman, MD; Marat Khodoun, DVM, PhD;

Unni Samavedam, PhD



Keywords

- Anaphylaxis
- Ig
- Food allergy



William M. Ridgway, MD

Alice W. and Mark A. Brown Chair, Professor in Internal Medicine Division Director

Division of Immunology, Allergy and Rheumatology

My research program addresses the molecular pathogenesis of autoimmunity and the immunogenetic mechanisms of autoimmune disease, with particular attention to primary biliary cirrhosis and Type 1 Diabetes. Recently the lab has developed novel immunotherapies for autoimmunity and published an approach whereby selective stimulation of TLR4 reversed new onset Type 1 Diabetes.

Keywords:

 Primary biliary cirrhosis

• Type I diabetes

Immunogenetic mechanism

Autoimmunity

 Autoimmune disease **Collaborators:** Jonathan Katz, PhD; Fred Finkelman, MD; Claire Chougnet, PhD;

Larry Dolan, MD; Andy Herr, PhD; Jorge Bezzera, MD;

Michael Jordan, MD; Bruce Aronow, PhD

✓ Yes, I am interested in taking on student research assistants.

https://med.uc.edu/intmed/directory/entire-directory/Index/Pubs/ridgwawm/



Wenhai Shao, PhD

Assistant Professor Division of Immunology, Allergy and Rheumatology

TAM (Tyro-3, Axl, and Mer) receptor tyrosine kinases are mainly expressed on macrophages and DCs, facilitating their clearance of apoptotic cells and regulating immune responses, including immune tolerance. Over the past 10 years, I have worked on the TAM receptors using animal models of lupus, arthritis, and nephritis. We are now investigating the mechanisms by which Axl and Mer regulate

renal inflammation in vivo and in vitro.

Keywords:

 Autoimmune disorder

Lupus

Lupus nephritis

 Rheumatoid arthritis **Key personnel:** Yuxuan Zhen

Collaborators: Fred Finkelman, MD; Tracy G. McGaha, PhD;

Divaker Choubey, PhD

 ✓ Yes, I am interested in taking on student research assistants.

https://researchdirectory.uc.edu/p/shaowi

- Via, C. S., Soloviova, K., Puliaiev, M/, Puliav, R., Puliaeva, I., Morris, S. C., Finkelman, F. D. 2017. In vivo IL-4 prevents allo-antigen driven CD8+ CTL development. Clin. Immunol. 180:11-24.
- 2 Khodoun, M. V., Tomar, S. Tocker, J. E., Wang, Y.-H., Finkelman, F. D. 2017. Prevention of food allergy development and suppression of established food allergy by neutralization of TSLP, IL-25 and IL-33. J. Allergy Clin. Immunol. 141:171-9.
- 3 Clay, C. D., Strait, R. T., Mahler, A., Khodoun, M., Finkelman, F. D. 2017. Anti-FcgRIIB monoclonal antibody suppresses murine IgG-dependent anaphylaxis by Fc domain targeting of FcgRIII. J. Allergy Clin. Immunol. 141:1373-1381.
- 4 Epp, A.*, Hobusch, J.*, Bartsch, Y. C., Petry, J., Lilienthal, G.-M., Koeleman, C. A. M., Eschweiler, S., Möbs, C., Hall, A., Morris, S. C., Petzold, D., Engellenner, C., Bitterling, J., Rahmöller, J., Leliavski, A., Thurmann, R., Collin, M., Moremen, K. W., Strait, R. T., Blanchard, V., Petersen, A., Gemoll, T., Habermann, J. K., Petersen, F., Nandy, A., Kahlert, H., Hertl, M., Wuhrer, M., Pfützner, W., Jappe, U., Finkelman, F. D.†, Ehlers, M.† 2017. Sialylation of IgG antibodies inhibits IgG-mediated allergic reactions. J. Allergy Clin. Immunol. 57:674-682
- McKnight, C. G.; Jude, J. A., Zhu, Z., Panettieri, R. A., Jr., Finkelman, F. D. 2017. House Dust Mite-induced Allergic Airway Disease is Independent of IgE and Fc□Rlα. Am. J. Respir, Cell Mo. Biol., In press.
- Yamani A, Wu D, Waggoner L, Noah T, Koleske AJ, Finkelman F, Hogan SP. 2017. The vascular endothelial specific IL-4 receptor alpha-ABL1 kinase signaling axis regulates the severity of IgE-mediated anaphylactic reactions. J. Allergy Clin. Immunol. In press
- McKnight, C. G., Morris, S. C., Perkins, C., Zhu, Z., Hildeman, D. A., Bendelac, A., Finkelman, F. D. 2017. NKT cells contribute to basal IL-4 production but are not required to induce experimental asthma. PLoS One. 2017;12:e0188221.
- 8 Li, Y., Liu, B., Harmacek, L., Long, Z., Liang, J., Lukin, K., Leach, S.M., O'Connor, B., Gerber, A. N., Hagman, J., Roers, A., Finkelman, F. D., Huang, H. 2017. The transcription factors GATA2 and MITF regulate Hdc gene expression in mast cells and IgE/mast cellmediated anaphylaxis. J Allergy Clin. Immunol. In press.
- 9 Zhen, Y., Finkelman, F. D., Shao, W. H. 2018. Mechanism of Mer receptor tyrosine kinase inhibition of glomerular endothelial cell inflammation. J. Leukoc. Biol. 103:709-717.
- Martin, R. K., Damle, S. R., Valentine, Y. A., Zellner, M. P., James, B. N., Lownik, J. C., Luker, A. J., Davis, E. H., DeMeules, M. M., Khandjian, L. M., Finkelman, F. D., Urban, J. F., Jr., Conrad, D. H. 2018. B1 cell IgE impedes mast cell-mediated enhancement of parasite expulsion through B2 IgE blockade. Cell Rep. 22:1824-34.
- Schlaudecker, E. P., Ambroggio, L., McNeal, M. M., Finkelman, F. D., Way, S. S. 2018. Declining responsiveness to influenza vaccination with progression of human pregnancy. Vaccine. In press.

- 12 Zhen Y, Lee IJ, Finkelman FD, Shao WH. 2018. Targeted inhibition of Axl receptor tyrosine kinase ameliorates anti-GBM-induced lupus-like nephritis. J. Autoimmun. In press.
- 13 Vashisht P, Hearth Holmes MP. Sweet Syndrome. StatPearls [Internet]. Treasure Island (FL): StatPearls Publishing; 2018 Jan-.2017 Nov 28. PMID: 28613704
- 14 Vashisht P, O'dell J. Not all TNF inhibitors in rheumatoid arthritis are created equal: important clinical differences. Expert Opin Biol Ther. 2017 Aug;17(8):989-999. doi: 10.1080 / 14712598.2017.1340453. Review. PMID: 28594252
- 15 Zhen Y, Lee IJ, Finkelman FD, **Shao WH**. Targeted inhibition of Axl receptor tyrosine kinase ameliorates anti-GBM-induced lupus-like nephritis J Autoimmun. 2018 Jun 9. pii: S0896-8411(18)30255-5. doi: 10.1016/j. jaut.2018.06.001. [Epub ahead of print] Select item 293508762.
- 16 Zhen Y, Finkelman FD, Shao WH. Mechanism of Mer receptor tyrosine kinase inhibition of glomerular endothelial cell inflammation. J Leukoc Biol. 2018 Apr;103(4):709-717. doi: 10.1002/JLB.3A0917-368R. Epub 2018 Jan 19.
- 17 Polymyalgia Rheumatica and Autoimmune Inflammatory Syndrome Induced by Adjuvants Following Administration of Influenza Vaccine. Siddiqi N (CF1), Gulati G, **Ware AE**. J Clin Rheumatol. 2018 Feb 22. doi: 10.1097/RHU.000000000000712. [Epub ahead of print] No abstract available
- Submitted to The Rheumatologist, 6/25/18: Case Review: Nivolumab Induced Psoriatic Arthritis in a Patient with Non-Small-Cell Lung Carcinoma. Catherine Strahle, Nathalie Chalhoub, Avis Ware
- 19 Marco JL, Chhakchhuak CL. Complications of Systemic Lupus Erythematosus in the Emergency Department. Emergency Medicine. 2018 January;50(1):6-16
- 20 Singh U, Bernstein JA, Lorentz H, Sadoway T, Nelson V, Patel P, Salapatek AM. A Pilot Study Investigating Clinical Responses and Biological Pathways of Azelastine/Fluticasone in Nonallergic Vasomotor Rhinitis before and after Cold Dry Air Provocation. Int Arch Allergy Immunol. 2017 Aug 9;173(3):153-164. doi: 10.1159/000478698. [Epub ahead of print]
- 21 Casale TB, Win PH, Bernstein JA, Rosén K, Holden M, Iqbal A, Trzaskoma BL, Yang M, Antonova EN, Murphy T, Scarupa MD, Sofen H, Kaplan A. Omalizumab Response in Patients with Chronic Idiopathic Urticaria: Insights from the XTEND-CIU Study. J Am Acad Dermatol. 2017 Oct 13. pii: S0190-9622(17)32536-7. doi: 10.1016/j.jaad.2017.10.010.
- Riedl MA, Bernstein JA, Craig T, Banerji A, Magerl M, Cicardi M, Longhurst HJ, Shennak MM, Yang WH, Schranz J, Baptista J, Busse PJ. An open-label study to evaluate the long-term safety and efficacy of lanadelumab for prevention of attacks in hereditary angioedema: design of the HELP study extension. Clin Transl Allergy. 2017 Oct 6;7:36. doi: 10.1186/ s13601-017-0172-9.

DISCOVER & INNOVATE

Immunology, Allergy and Rheumatology

PUBLICATIONS CONTINUED

- Wang L, Ke X, Kavati A, Wertz D, Huang Q, Willey VJ, Stephenson JJ, Ortiz B, Paknis B, **Bernstein JA**, Beck LA. Real-world treatment patterns and outcomes of omalizumab use in patients with chronic idiopathic urticaria. Curr Med Res Opin. 2017 Nov 10:1-5. doi: 10.1080/03007995.2017.1395732.
- 24 Ghosh D, Clay C, Bernstein JA. The Utility Of Monitoring Trimellitic Anhydride (TMA)-Specific IgG To Predict IgE-mediated Sensitization in An Immunosurveillance Program. Allergy. 2017 Nov 8. doi: 10.1111/all.13348.
- 25 Sinert R, Levy P, **Bernstein JA**, Body R, Sivilotti MLA, Moellman J, Schranz J, Baptista J, Kimura A, Nothaft W; CAMEO study group. Reply. J Allergy Clin Immunol Pract. 2017 Nov - Dec;5(6):1803-1804
- Zuberbier T. Aberer W. Asero R. Abdul Latiff AH. Baker D, Ballmer-Weber B, Bernstein JA, Bindslev-Jensen C, Brzoza Z, Buense Bedrikow R, Canonica GW, Church MK, Craig T, Danilycheva IV, Dressler C, Ensina LF, Giménez-Arnau A, Godse K, Gonçalo M, Grattan C, Hebert J, Hide M, Kaplan A, Kapp A, Katelaris CH, Kocatürk E, Kulthanan K, Larenas-Linnemann D, Leslie TA, Magerl M, Mathelier-Fusade P, Meshkova RY, Metz M, Nast A, Nettis E, Oude-Elberink H, Rosumeck S, Saini SS, Sánchez-Borges M, Schmid-Grendelmeier P, Staubach P, Sussman G, Toubi E, Vena GA, Vestergaard C, Wedi B, Werner RN, Zhao Z, Maurer M. The EAACI/GA2LEN/EDF/WAO Guideline for the Definition, Classification, Diagnosis and Management of Urticaria. The 2017 Revision and Update. Allergy. 2018 Jan 15. doi: 10.1111/all.13397.
- 27 Li RC, Buchheit KM, **Bernstein JA**. Progestogen Hypersensitivity. Curr Allergy Asthma Rep. 2018 Jan 19;18(1):1.
- 28 Lumry WR, Craig T, Zuraw B, Longhurst H, Baker J, Li HH, Bernstein JA, Anderson J, Riedl MA, Manning ME, Keith PK, Levy DS, Caballero T, Banerji A, Gower RG, Farkas H, Lawo JP, Pragst I, Machnig T, Watson DJ. Health-Related Quality-of-Life with Subcutaneous C1-inhibitor for Prevention of Attacks of Hereditary Angioedema. J Allergy Clin Immunol Pract. 2018 Jan 29. pii: S2213-2198(18)30033-3. doi: 10.1016/j. jaip.2017.12.039. [Epub ahead of print]
- 29 Ke X, Kavati A, Wertz D, Huang Q, Wang L, Willey VJ, Stephenson JJ, Ortiz B, Paknis B, Bernstein JA, Beck LA. Real-World Characteristics and Treatment Patterns in Patients with Urticaria Initiating Omalizumab in the United States. J Manag Care Spec Pharm. 2017 Dec 19:1-11.
- 30 Bernstein JA, Kavati A, Tharp MD, Ortiz B, MacDonald K, Denhaerynck K, Abraham I. Effectiveness of omalizumab in adolescent and adult patients with chronic idiopathic/spontaneous urticaria: a systematic review of 'real-world' evidence. Expert Opin Biol Ther. 2018 Feb 16:1-24.
- 31 Worrall AD, Qian Z, Bernstein JA, Angelopoulos AP. Water-Resistant Polymeric Acid Membrane Catalyst for Acetone Detection in the Exhaled Breath of Diabetics. Anal Chem. 2018 Feb 6;90(3):1819-1826.

- Johnson AL, O'Bryan EM, Kraemer KM, McLeish AC, Zvolensky MJ, Bernstein JA, Horning DR. The role of anxiety sensitivity-physical concerns in terms of quit day withdrawal symptoms and cravings: A pilot test among smokers with asthma. J Asthma. 2018 Feb 26:1-6. doi: 10.1080/02770903.2018
- Banerji A, Li Y, Busse P, Riedl MA, Holtzman NS, Li HH, Davis-Lorton M, Bernstein JA, Frank M, Castaldo AJ, Long J, Zuraw B, Lumry W, Christiansen S. Hereditary angioedema from the patient's perspective: A follow-up patient survey. Allergy Asthma Proc. 2018 May 1;39(3):212-223.
- Riedl MA, Aygören-Pürsün E, Baker J, Farkas H, Anderson J, Bernstein JA, Bouillet L, Busse P, Manning M, Magerl M, Gompels M, Huissoon AP, Longhurst H, Lumry W, Ritchie B, Shapiro R, Soteres D, Banerji A, Cancian M, Johnston DT, Craig TJ, Launay D, Li HH, Liebhaber M, Nickel T, Offenberger J, Rae W, Schrijvers R, Triggiani M, Wedner HJ, Dobo S, Cornpropst M, Clemons D, Fang L, Collis P, Sheridan WP, Maurer M. Evaluation of avoralstat, an oral kallikrein inhibitor, in a Phase 3 hereditary angioedema prophylaxis trial: the OPUS-2 study. Allergy. 2018 Apr 24. doi: 10.1111/all.13466. [Epub ahead of print]
- 35 Bernstein JA, Panettieri R. Treatment of Severe, Uncontrolled Eosinophilic Asthma: Where We Are Heading. J Asthma. 2018 May 2:1-32.
- 36 Vogelberg C, Engel M, Laki I, Bernstein JA, Schmidt O, El Azzi G, Moroni-Zentgraf P, Sigmund R, Hamelmann E. Tiotropium add-on therapy improves lung function in children with symptomatic moderate asthma. J Allergy Clin Immunol Pract. 2018 May 8. pii: S2213-2198(18)30309-X. doi: 10.1016/j. jaip.2018.04.032. [Epub ahead of print]
- 37 Zuberbier T, Bernstein JA. A Comparison of the United States and International Perspective on Chronic Urticaria Guidelines. J Allergy Clin Immunol Pract. 2018 May 18. pii: S2213-2198(18)30289-7. doi: 10.1016/j.jaip.2018.04.012. [Epub ahead of print] Review.
- 38 **Bernstein JA**, Boulet L-P, Wechsler M Eds. Asthma, COPD, and the Overlap Syndrome; 2018
- 39 Bernstein JA, Ed. Rhinitis and Related Upper Respiratory Conditions A Clinical Casebook; 2018

Division of

Infectious Diseases

The Division of Infectious Diseases has a long-standing reputation as a research focused division where 72% of the Division's faculty members have active roles in clinical, translational, and basic science research. In total, the Division has 13 MD investigators and three PhD investigators with over \$20M in research holdings.



George Smulian, MDDIVISION DIRECTOR

Research Focus Areas/Types:

The focus of the Division's basic science research remains fungal pathogens:

- Histoplasma capsulatum
- Pneumocystis spp.
- Host cellular response to Clostridium difficile
 The clinical and translation research focus continues to be:
- HIV
- Diarrheal pathogens
- Respiratory pathogens

Investigators/Trainees:

The Division has an international reputation as a mycology powerhouse based on the research programs of George Deepe in Histoplasma capsulatum and Melanie Cushion in Pneumocystis species. Kavitha Subramanian Vignesh, the division's newest basic science researcher, is expanding the Division's Histoplasma research activities even further. Junior investigators such as Rajat Madan and Senu Apewokin are growing the basic and translation research programs of the division by examining the pivotal interface between host cellular, metabolism and Clostridium difficile in mouse models and in immunocompromised humans. Additionally, Moises Huaman and Carl Fichtenbaum have delved into a new area of exploration for the Division by investigating the role of the host inflammatory response elicited by microbes in the pathogenesis of cardiovascular disease. The clinical research program under Dr. Fichtenbaum continues to conduct studies on persons with HIV infection; prevention of HIV infection; Hepatitis C; influenza and appropriate antibiotic usage.

Funding types:

- National Institutes of Health
- Health Resources and Services Administration
- Veterans Affairs--VA Medical Center
- UC College of Medicine and Department of Internal Medicine
- Industry and public-private partnerships and philanthropy

Mentoring:

The Divisional research program is committed to providing a structured mentoring environment to allow junior faculty and fellows to develop as independent investigators while sustaining the programs of established investigators.

Collaborations:

The Division maintains close collaboration with the VA National Infectious Disease Program office based here in Cincinnati and benefits from access to the UC-based fungal research on Aspergillus and Candida and international programs in Paracocciodiodes and Cryptococcus.

Learning from the Best

Mentor support has helped jumpstart a research career for Moises Huaman, MD

For Moises Huaman, MD, assistant professor, interest in studying infectious diseases started after medical school in his native Peru.

"I liked that with most infections, if you get the right diagnosis and right treatment, these are curable illnesses in patients," says Huaman.

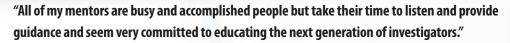
Today, Huaman focuses primarily on tuberculosis, a common infection worldwide that is still a leading cause of death in many resource-limited regions. In particular, Huaman is focused on reported associations between tuberculosis and cardiovascular events.

"We don't know yet the exact connection between these two conditions," Huaman says. "But we know that this is important to research because of the overlapping epidemics of tuberculosis and cardiovascular disease around the globe. Once we understand this relationship, we could propose interventions to decrease the burden of cardiovascular disease related to tuberculosis."

Huaman says the mentorship he has received at UC has been invaluable in his research so far. He has worked most closely with Carl Fichtenbaum, MD, associate chair for translational research in the Department of Internal Medicine and professor of infectious diseases.

Huaman is also working with George Deepe, MD, professor of infectious diseases, who offers expertise in immunology for Huaman's research; and David Hui, PhD, professor in the Department of Pathology and Lab Medicine, who is assisting Huaman in understanding the complexities of the atherosclerosis process.

"Dr. Fichtenbaum has been my primary mentor," Huaman says. "He's been a great role model as a physician investigator. All of my mentors are busy and accomplished people but take their time to listen and provide guidance and seem very committed to educating the next generation of investigators. And it's not only them; I've seen that attitude in many researchers here at UC. It's a very supportive environment."



Moises Huaman, MD

DISCOVER & INNOVATE

Infectious Diseases





Senu Apewokin, MDAssistant Professor of Clinical Medicine
Division of Infectious Diseases

Patients undergoing immunosuppressive events have increased risk for developing infections. We study the influence of the microbiome on developing these infections using organoids

Collaborators: Alison Weiss, PhD; David Haslam, MD; Tesfaye Mersha, PhD;

Trisha Wise-Draper, MD, PhD

✓ Yes, I am interested in taking on student research assistants.

Keywords:

- Microbiome
- Organoids
- Transplant infections
- Clostridium difficile



Melanie T. Cushion, PhD

Professor (tenured), Senior Associate Dean for Research, College of Medicine Division of Infectious Diseases

We have shown that a new class of anti-fungals targeting B-glucan synthesis, the "fungerps" (Ibrexafungerp), are effective in depleting asci and preventing Pneumocystis pneumonia in the mouse model. We also discovered that Pneumocystis must undergo sexual replication to produce active infection. A new VA Merit grant and R01 were awarded to study this unique aspect of the life cycle. I was also named a UC TDRLP mentor for 2018-2019.

Keywords:

- Pneumocystis pneumonia
- AIDS-related Ols
- Fungal pathogen
- Immunocompromised hosts

Key personnel: Alan Ashbaugh, Senior Research Associate; Nikeya Tisdale, PhD,

post-doctoral fellow; Steve Sayson, MS, graduate student

Collaborators: Alexey Porollo, PhD, CCHMC; Eddie Merino, PhD, Dept.

Chemistry, UC A&S; Philippe Hauser, PhD, Lausanne,

Switzerland; Tom Patterson, MD, UT Health, San Antonio; Tongli Zhang, PhD, Dept. Pharmacology and Systems Physiology; Maurizio DelPoeta, MD, Stony Brook; Michael J. Linke, PhD, UC College of Medicine; Pankaj Desai, PhD, UC College of Pharmacy; Larry Sallens, PhD, Dept. Chemistry, UC A&S; Chad Rappelye, OSU; Olga Matos, MD, Portugal; Paula Gomes, Portugal; Ken Bartizal, PhD, Cidara Inc., Steve Barat, Scynexis,

Inc

Mentees: Nikeya Tisdale, PhD; Tiffany Grant, PhD; Jacinda Dariotis, PhD;

Daria Narmoneva, PhD

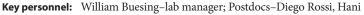
✓ Yes, I am interested in taking on student research assistants.

http://med.uc.edu/research

George S. Deepe Jr., MD

Professor of Medicine
Division of Infectious Diseases

Our current work focuses on the host immune response to the pathogenic fungus, Histoplasma capsulatum. We are interested in the genes in innate immune cells that dictate the outcome of infection. We also are interested in immunometabolism of macrophages and dendritic cells and how this process shapes their response to the fungus.



Alrefai, Heather Evans, Chelsea Bueter; Grad Students; Shuo

Huang, Xiangfie Xie.

Collaborators: Julio Landero, PhD; Artem Barski, PhD; Fred Finkelman, MD;

Marat Khodoun, DVM, PhD; Alexey Porollo, PhD

Mentees: Shuo Huang, Xiangfie Xie, Rajat Madan, MD, PhD;

Moises Huaman, MD

✓ Yes, I am interested in taking on student research assistants.



Keywords:

- Fungi
- Metabolism
- Innate immunity
- T cells
- Lung

Carl J. Fichtenbaum, MD

Professor of Clinical Medicine, Associate Chair for Translational Research Division of Infectious Diseases

We continue to have a productive human clinical research program focusing on HIV treatment, cure and prevention. We conduct 30-40 clinical studies. I am always looking for students, residents and fellows interested in research. Two major accomplishments were enrolling our 100th participant in the REPRIEVE trial (Study to prevent cardiovascular disease in HIV) and meeting our goal of enrolling 65 participants in HPTN 083 (HIV prevention study).

Key personnel: Sharon Kohrs (Clinical Research Director), Josette Robinson-

Eaton (Virology Lab Manager)

Collaborators: Jason Heikenfeld, PhD; Steve Grinspoon, MD (Harvard);

Turner Overton, MD (UAB); Michael Lederman, MD (Case);

Rafick Sekaly, PhD (Case); Benigno Rodriquez, MD (Case)

Mentees: Moises Huaman, MD (DOIM-ID), Joe Perazzo, PhD (College of

Nursing)

 ✓ Yes, I am interested in taking on student research assistants.

https://med.uc.edu/intmed/divisions/infectious-diseases/infectious-diseases-directory/entire-directory/Index/Pubs/fichtecj/



Keywords:

- HIV/AIDS
- Clinical trials
- Cardiovascular disease
- HIV prevention
- HIV cure



Lisa Haglund, MDAssociate Professor of Clinical Medicine
Division of Infectious Diseases


My clinical interests include the care of patients with Tuberculosis and non-tuberculous mycobacterial (NTM) infections and HIV-infected patients, as well as other infections. My research interests include M. tuberculosis, NTM, and Nocardia. I am one of the Vice-Chairs of the Institutional Review Board of the University of Cincinnati.

Keywords:

- HIV
- M. tuberculosis
- Non-tuberculous mycobacteria
- Nocardia

✓ Yes, I am interested in taking on student research assistants.

https://med.uc.edu/intmed/divisions/infectious-diseases/infectious-diseases-dir



Moises A. Huaman, MD, MSc Assistant Professor of Clinical Medicine Division of Infectious Diseases

I am a CCTST KL2 Research Scholar. Our current work examines subclinical atherosclerosis and immune activation in tuberculosis. We are involved in projects conducted locally and internationally.

Collaborators: Joe Qualls, PhD (CCHMC)

✓ Yes, I am interested in taking on student research assistants.

https://med.uc.edu/intmed/divisions/infectious-diseases/infectious-diseases-directory/entire-directory

Keywords:

- Tuberculosis
- Mycobacterial infections
- Immune activation
- HIV
- Cardiovascular disease

Pamposh Kaul, MD
Professor of Clinical Medicine
Division of Infectious Disease Center

The Midwest AIDS Training and Education Center (MATEC) at the University of Cincinnati was recently awarded a partnership contract with the Ohio Department of Health (ODH). Both the MATEC grant and the ODH partnership contract allow us to educate health care providers on HIV/AIDS and expand to community education for people living with HIV/AIDS. MATEC at the University of Cincinnati serves half of Ohio.

Key personnel: Mary Beth Donica; Ashley Clonchmore

✓ Yes, I am interested in taking on student research assistants.

http://www.matec.info/



Keywords:

- HIV
- MATEC
- AIDS Education and Training Center

Stephen Kralovic, MD, MPHProfessor of Clinical Medicine

Division of Infectious Diseases

I evaluate infection prevention and control programs in such contexts as the national sustained reduction in healthcare-associated methicillin-resistant Staphylococcus aureus (MRSA) infections 10+ years into the Prevention Initiative, Clostridium difficile (C diff) Prevention and Carabpenem-Resistant Enterobacteriaceae Initiatives, implementation of healthcare-associated Legionella Prevention, and VHA Antimicrobial Stewardship Programs.

 ✓ Yes, I am interested in taking on student research assistants.

https://med.uc.edu/intmed/divisions/infectious-diseases/infectious-diseases-directory/faculty-directory/Index/Pubs/kralovsm/



Keywords:

- Clostridium difficile
- Staphylococcus aureus
- MRSA
- Infection prevention
- VHA
- Veterans Health Administration



Keith Luckett, MDAssistant Professor of Clinical Medicine
Division of Infectious Diseases

Keywords:

- Cytomegalovirus
- Hepatitis C
- Solid organ transplant
- Transplant patients

Organ Transplant.

Collaborators: Charuhas Thakar, MD; Steve Woodle, MD; Shimul Shah, MD

My research focuses on infections in solid organ transplant recipients, specifically

Departments of Nephrology and Transplant Surgery, aided by Drs. Thakar, Woodle and Shah. I currently also serve as the Associate Program Director for Internal Medicine Residency as well as the Medical Director of Infectious Diseases in Solid

cytomegalovirus and hepatitis C. My research is a collaboration with the

✓ Yes, I am interested in taking on student research assistants.

https://med.uc.edu/intmed/divisions/infectious-diseases/infectious-diseases-directory/entire-directory/Index/Pubs/lucketkm/



Rajat Madan, MD, PhDAssistant Professor of Clinical Medicine Division of Infectious Diseases

Keywords:

• C. difficile

Neutrophils

Microbiome

Host genetics

Leptin-leptin receptor

MIF

We have recently made two important discoveries related to C. difficile infections (CDI): (i) Macrophage migration inhibition factor (MIF) exaggerates colonic inflammation, neutrophil recruitment and CDI mortality (*Anaerobe*, Jun 2018), (ii) A common genetic mutation in humans and commensal gut bacteria regulate CDI-induced neutrophil responses (*Mucosal Immunology*, Jan 2018). I am looking for students to participate in these exciting projects.

Key personnel: Shinsmon Jose (Post-doctoral fellow), Anindita Mukherjee

(Research Assistant)

Collaborators: Charles Caldwell, PhD; Senad Divanovic, PhD; David Haslam, MD;

Bruce Yacyshyn, MD; Mary Beth Yacyshyn, PhD

Mentees: Olivia Horrigan (Student, UC Medical Sciences Program)

✓ Yes, I am interested in taking on student research assistants.

https://med.uc.edu/intmed/directory/entire-directory/Index/Pubs/madanrt/; https://www.cincinnatichildrens.org/bio/m/rajat-madan

Jaime Robertson, MD
Associate Professor of Clinical Medicine
Division of Infectious Diseases

I have been the site principal investigator for two AIDS Clinical Trials Group studies and I am currently on the protocol development team for A5298, a Randomized, Double-Blinded, Placebo-Controlled, Phase III Trial of the Quadrivalent Human Papillomavirus (HPV) Vaccine to Prevent Anal HPV in HIV-Infected Men.

✓ Yes, I am interested in taking on student research assistants.

https://med.uc.edu/intmed/directory/entire-directory/Index/Pubs/roberj5/



Keywords:

- HIV
- HPV
- Antiretroviral therapy
- Anal dysplasia

George Smulian, MD

Division Director; Ward E. Bullock Professor of Medicine; Chief, Infectious Disease Division of Infectious Diseases

My clinical research program focuses on novel antibiotic use particularly with respect to management of Staphylococcal infections. We currently have two investigator-initiated clinical trials: one examining a novel agent for perioperative surgical prophylaxis for high risk surgical procedures such as joint replacement and cardiac surgery with sternotomy and a second addressing antibiotic needs in individuals with opioid use disorder.

 ✓ Yes, I am interested in taking on student research assistants.

https://med.uc.edu/intmed/divisions/infectious-diseases/infectious-diseases-directory/entire-directory/Index/Pubs/smuliaag/



Keywords:

- Fungal pathogens
- Pneumocystis carinii
- Histoplasma capsulatum
- Staphylococcal infections
- Antibiotic use
- Opioid use disorder



Kavitha Subramanian Vignesh, PhDAssistant Professor
Division of Infectious Disease

My laboratory investigates the role of metal binding proteins in inflammatory processes. We have embarked upon interesting roles for metallothioneins and zinc in controlling fundamental macrophage functions such as inflammasome activation and metabolism. Funding from the NIH as well as the department's Junior Pilot Award supports this work.

Keywords:

• Zinc

Metallothioneins

Macrophages

Key personnel: Debabrata Chowdhury, PhD

Collaborators: Julio A. Landero, PhD (UC Chemistry); George S. Deepe, MD

(Internal Medicine); Alexey Porollo, PhD (CCHMC);

Jason Gardner, PhD (Internal Medicine)

Mentees: Debabrata Chowdhury, PhD

✓ Yes, I am interested in taking on student research assistants.

- 1 Cushion MT. Reply to Nevez et al., "The Fascinating Echinocandin-Treated Mouse Model of Pneumocystis murina to Understand Pneumocystis jirovecii." Antimicrob Agents Chemother. 2018 Jul 27;62(8). pii: e01036-18. doi: 10.1128/ AAC.01036-18. Print 2018 Aug PMID: 30054379
- Liu G-S, Ballweg R, Ashbaugh A, Zhang Y, Facciolo J, Cushion MT, Zhang T. A Quantitative Systems Pharmacology Model (QSP) for Pneumocystis treatment in mice. BMC Systems Biology 2018 Jul 17;12(1):77. doi: 10.1186/s12918-018-0603-9. PMID: 30016951
- 3 Gomes A, Teixeira C, Ferraz R, Ficker L, Collins MS, Prudencio C, Cushion MT, Gomes P. Chloroquine analogues are potent anti-Pneumocystis leads. J Antimicrob Chem (minor revisions)
- 4 Cushion MT, Ashbaugh A, Hendrix K, Linke MJ, Tisdale N, Sayson SE, Porollo A. Gene expression of Pneumocystis murina after treatment with anidulafungin results in strong signals for sexual reproduction, cell wall remodeling and decreased ribosomal function. Antimicrob. Agents Chemother. AAC.02513-17; Accepted manuscript posted online 20 February 2018 doi:10.1128/AAC.02513-17; Print May 2018. PMID: 29463544
- 5 Cushion MT, Limper AH, Porollo A, Saper VE, Sinai AP, Weiss LM. The 14th International Workshops on Opportunistic Protists (IWOP 14). J, Eukaryot. Microbiol. 2018 May 3. doi: 10.1111/jeu.12631. [Epub ahead of print] PMID:29722096
- 6 Lazzarini C, Haranahalli K, Rieger R, Ananthula HK, Desai PB, Ashbaugh A, Linke MJ, Cushion MT, Ruzsicska, Haley J, Ojima I, DelPoeta M. Acylhydrazones as antifungal agents targeting the synthesis of fungal sphingolipids. Antimicrob Agents Chemother. 2018 Apr 26;62(5). pii: e00156-18. doi: 10.1128/AAC.00156-18. Print 2018 May. PMID:29507066
- Maciejewska D, Zabinski J, Rezler M, Kazmierczak P, Collins MS, Ficker L, Cushion MT. Development of highly active anti-Pneumocystis bisbenzamidines: insight into the influence of selected substituents on the in vitro activity. Med.Chem. Comm., 2017, (8), 2003-2011. DOI: 10.1039/ c7md00445a
- 8 Cushion MT and Rai M. Pneumocystis. Manual of Clinical Microbiology. 13th edition. Jorgensen JH and Pfaller MA, eds., ASM Press, Washington, DC. 2018
- 9 Donnell A, Lewis S, Abraham S, Subramanian K, Landero J, Deepe, Jr. 65, and Vonderheide A. Development of cell lysis methods for metalloproteomics analysis, a study of Histoplasma capsulatum. Anal Bioanal Chem 409: 6163-6172, 2017.
- Horwath MC, Bell-Horwath T, Lescano V, Krishnan K, Merino E, and Deepe, Jr. GS. Antifungal activity of the lipophilic antioxidant ferrostatin-1. Chembiochem 8:2069-2078, 2017.

- Subramanian Vignesh K, and Deepe, Jr. GS. Metallothioneins: Emerging modulators in immunity and infection. Int J Mol Sci 18: doi:10.3390/ijms18102197, 2017.
- Bueter C, Deepe Jr. GS, and Rappleye CA. Histoplasma and Histoplasmosis. In Current Progress in Medical Mycology, eds. Mora-Montes HM and Lopes-Bezerra LM. Springer International Publishing, Pgs.
- 13 Tweedle JL and Deepe, Jr. GS. TNFa antagonism reveals a gut/lung axis that amplifies regulatory T cells in a pulmonary fungal infection. Infect. Immun. 86:e00109-18, 2018.
- 14 Krymizi I, Ferreira H, Carvalho A, et al. Deepe, Jr. GS Calcium sequestration by fungal melanin inhibits calcium/calmodulin signalling to prevent LC3-associated phagocytosis. Nat. Microbiol.3:791-803, 2018.
- 15 Deepe, Jr. GS, Buesing WR, Ostroff GR, Abraham A, Specht CA, Huang H, and Levitz SM. Vaccination with an alkaline extract of Histoplasma capsulatum packaged in glucan particles confers protective immunity in mice. Vaccine 36:3359-3397, 2018.
- Subramanian Vignesh K, and Deepe, Jr. George S. "Metallothioneins: Emerging modulators in immunity and infection." International journal of molecular sciences 18.10 (2017): 2197.
- 17 Donnell, Anna M., **Subramanian Vignesh K**, et al. "Investigation of an optimal cell lysis method for the study of the zinc metalloproteome of Histoplasma capsulatum." Analytical and bioanalytical chemistry 409.26 (2017): 6163-6172.
- Jose S, Mukherjee A, Abhyankar MM, Leng L, Bucala R, Sharma D, Madan R. Neutralization of macrophage migration inhibitory factory improves host survival after Clostridium difficile infection. Anaerobe. 2018 Jun 23.
- 19 Jose S, Abhyankar MM, Mukherjee A, Xue J, Andersen H, Haslam DB, Madan R. Leptin receptor q223r polymorphism influences neutrophil mobilization after Clostridium difficile infection. Mucosal Immunol. 2018 Jan 24.
- 20 Bari K, Luckett K, Kaiser T, Diwan T, Cuffy M, Schoech MR, Safdar K, Blackard JT, Apewokin S, Paterno F, Sherman KE, Zucker SD, Anwar N, Shah SA. Hepatology. 2018 May;67(5):1673-1682. doi: 10.1002/hep.29704. Epub 2018 Mar 26.
- Jeannette Y Lee, Stephen Erickson, Julia Goodwin, Daohong Zhou, Kent McKelvey, Vinay Raj, Senu Apewokin, Owen Stephens, Carol Enderlin, Annette Juul Vangsted, Elizabeth Coleman Support Care Cancer. Host Genetic Susceptibility to Clostridium difficile Infections in Patients Undergoing Autologous Stem Cell Transplantation: A Genome-wide Association Study. 2018 Sep;26(9):3127-3134

DISCOVER & INNOVATE

Infectious Diseases

PUBLICATIONS CONTINUED

- Clancy C, Pappas PG, Vazquez J, Judson MA, Kontoyiannis DP, Thompson GR3rd, Garey KW,Reboli A, Greenberg RN, **Apewokin S**, Lyon GM 3rd Ostrosky-Zeichner L, Wou AHB, Tobin E, Nguyen MH, Caliendo AM Clin Infect Dis. 2018 May 17;66(11):1678-1686 Detecting Infections Rapidly and Easily for Candidemia Trial, Part 2 (DIRECT 2): A prospective Multicenter Study of T2 Candida Panel
- 23 Bari K, Luckett K, Kaiser T, Diwan ,Schoesch M, Safdar K, Blackard JT, Apewokin S, Paterno F, Sherman KE, Zucker SD, Anwar N, Shah SA epatology. Hepatitic C Transmission from Seropositive, Non-Viremic Donors to Non-Hepatitis C liver Transplant Recipients. Hepatology. 2018 May;67(5):1673-1682.
- 24 Mahwash Kamal, Senu Apewokin, Manish Anand, Bassam G Abu Jawdeh, Amit Govil, Muhammad Sheikh, Silvi Shah. Late-onset Allograft Aspergillosis in an HIV positive Renal Transplant Recipient. Transplantation Proc. 2017 Sep;49(7):1570-1573 Role of Leukocytes in Clostridium difficile diarrhea
- 25 Rentz MF, Ruffner AH, Ancona RM, Hart KW, Kues JR, Barczak CM, Lindsell CJ, Fichtenbaum CJ, Lyons MS. Pilot Integration of HIV Screening and Healthcare Settings with Multi- Component Social Network and Partner Testing for HIV Detection. Curr HIV Res. 2017 Nov 23;15(5):372-381. doi: 10.2 174/1570162X15666171017121301. PubMed PMID: 29046159.
- 26 Huaman MA, Ticona E, Miranda G, Kryscio RJ, Mugruza R, Aranda E, Rondan PL, Henson D, Ticona C, Sterling TR, Fichtenbaum CJ, Garvy BA. The Relationship Between Latent Tuberculosis Infection and Acute Myocardial Infarction. Clin Infect Dis. 2018 Mar 5;66(6):886-892. doi: 10.1093/ cid/cix910. PubMed PMID: 29069328; PubMed Central PMCID: PMC5850031.
- 27 Perazzo JD, Webel AR, Fichtenbaum CJ, McComsey GA. Bone Health in People Living With HIV: The Role of Exercise and Directions for Future Research. J Assoc Nurses AIDS Care. 2018 Mar - Apr;29(2):330-337. doi: 10.1016/j. jana.2017.09.012. Epub 2017 Oct 4. PubMed PMID: 29103846.
- 28 Asmuth DM, Hinkle JE, LaMarca A, Fichtenbaum CJ, Somsouk M, Utay NS, Shaw AL, Petschow BW, Detzel CJ, Weaver EM. Evaluation of oral serum-derived bovine immunoglobulins in HIV-infected patients with chronic idiopathic diarrhea. HIV Clin Trials. 2017 Nov-Dec; 18(5-6):205-213. doi: 10.1080/15284336.2017.1401256. PubMed PMID: 29210625.

- 29 Shive CL, Judge CJ, Clagett B, Kalayjian RC, Osborn M, Sherman KE, Fichtenbaum C, Gandhi RT, Kang M, Popkin DL, Sieg SF, Lederman MM, Rodriguez B, Anthony DD. Pre-vaccine plasma levels of soluble inflammatory indices negatively predict responses to HAV, HBV, and tetanus vaccines in HCV and HIV infection. Vaccine. 2018 Jan 25;36(4):453-460. doi: 10.1016/j.vaccine.2017.12.018. Epub 2017 Dec 16. PubMed PMID: 29254840; PubMed Central PMCID: PMC5767517.
- Taiwo BO, Marconi VC, Berzins B, Moser CB, Nyaku AN, Fichtenbaum CJ, Benson CA, Wilkin T, Koletar SL, Colasanti J, Acosta EP, Li JZ, Sax PE. Dolutegravir Plus Lamivudine Maintains Human Immunodeficiency Virus-1 Suppression Through Week 48 in a Pilot Randomized Trial. Clin Infect Dis. 2018 May 17;66(11):1794-1797. doi: 10.1093/cid/cix1131. PubMed PMID: 29293895; PubMed Central PMCID: PMC5961309.
- 31 Utay NS, Kitch DW, Yeh E, Fichtenbaum CJ, Lederman MM, Estes JD, Deleage C, Magyar C, Nelson SD, Klingman KL, Bastow B, Luque AE, McComsey GA, Douek DC, Currier JS, Lake JE; A5317 AIDS Clinical Trials Group Team . Telmisartan Therapy Does Not Improve Lymph Node or Adipose Tissue Fibrosis More Than Continued Antiretroviral Therapy Alone. J Infect Dis. 2018 May 5;217(11):1770-1781. doi:10.1093/infdis/jiy064. PubMed PMID: 29401318; PubMed Central PMCID: PMC5946950.
- 32 Rai MA, Pannek S, Fichtenbaum CJ. Emerging reverse transcriptase inhibitors for HIV-1 infection. Expert Opin Emerg Drugs. 2018 Jun;23(2):149-157. doi: 10.1080/14728214.2018.1474202. Epub 2018 May 10. PubMed PMID: 29737220.

Division of

Nephrology, Kidney CARE Program

The Division of Nephrology, Kidney CARE (Clinical Advancement, Research and Education) Program is dedicated to the advancement of research in basic and applied translational research, clinical outcomes and implementation research, and clinical trials. Additionally, the focus on quality improvement and patient safety spans across all of our practice locations.



Charuhas Thakar, MD
DIVISION DIRECTOR

Research Focus Areas/Types:

Currently, basic and translational research projects include:

- Acute and chronic kidney injury.
- Ion channels and immune regulation
- Epithelial transport
- Vascular biology
- Phosphate metabolism, acid-base physiology
 Our expanding clinical outcomes research program include:
- Acute kidney injury
- Chronic kidney disease
- Dialysis
- Transplantation

Investigators/Trainees:

The Division is at the forefront of planning or participating in national and international clinical trials of new drug development, devices, and other technology. There are over 15 active clinical trials in a variety of disease areas including polycystic kidney disease, diabetic kidney disease, anemia in kidney disease, and kidney transplantation. Research publications by the Division of Nephrology investigators have appeared in the most prestigious medical journals over the last decade, including the Annals of Internal Medicine, Journal of Clinical Investigation, PNAS, Science, Translational Medicine, Journal of American Society of Nephrology, Kidney International, and Critical Care Medicine and Stroke, among others.

Funding types:

- National Institutes of Health
- United States Department of Veteran Affairs
- Department of Defense and FDA
- UC College of Medicine and Department of Internal Medicine
- Industry and public-private partnerships and philanthropy

Mentoring:

Realizing the importance of quality improvement research in the future of clinical medicine, the Division co-directs a program at the VA to develop and train a fellow in Quality and Safety. This is a year-long training which focuses on developing QI projects, and teaches residents and students about systematic methods of incorporating quality improvement methodology within the fabric of clinical practice.

Collaborations:

The Division has enhanced our program through collaborations with pharmacy and nursing services to conduct implementation research in the areas of medication adherence and patient compliance. Moving forward, we will continue to grow our outcomes research program, basic science program, and clinical translational research through strategic recruitment to develop research programs in the areas of AKI, CKD, and ESRD/Transplantation.

Changing the Game

Women's health and open access digital learning for physicians are passions of Silvi Shah, MD

Silvi Shah, MD, assistant professor in the Division of Nephrology Kidney CARE Program, is thrilled and motivated by the potential direct impact of her research.

"You ask a question and find an answer. That's what makes being a researcher very challenging and gratifying," Shah says. "You can make a difference in this world of evidence-based medicine."

In particular, Shah is concerned with women's health and disparities in patients with kidney disease. Women who are on dialysis have a lower incidence of permanent vascular access than men do, and dialysis patients need vascular access to receive treatment. "We want them to have permanent access, which is called an arterial venous access," Shah says. "But first we need to find the real reason behind the persistent disparity in access between men and women with end stage renal disease."

Shah is also interested in pregnancy outcomes among women who have had kidney transplants. "We are looking at

pregnancy rates and predictors in this population of women," Shah says. "We can have a significant impact on women's health if we can identify the problems because we can then find ways to address them."

Shah says she has received ample support from her mentors, colleagues and is a member of J-Club, a Department of Internal Medicine program that fosters the development of junior faculty interested in a research career. She is also associate program director of the Nephrology Social Media Collective Internship, a global initiative that provides knowledge, and experience to individuals willing to become creators of free open access medical education.

"It's a digital mentorship and a worldwide collaboration," Shah says. "It's very innovative and important for this next generation of physicians." •



"You can make a difference in this world of evidence-based medicine."

Silvi Shah, MD





Bassam G. Abu Jawdeh, MD, FASNAssociate Professor of Clinical Medicine
Division of Nephrology, Kidney CARE Program

I have been awarded a grant to study complement-split products as biomarkers in antibody-mediated rejection of kidney allografts—a project I am collaborating on with Cincinnati Children's. I am preparing to co-direct a clinic specialized in glomerular diseases in both native as well as allograft kidneys.

- Keywords:
- Contrast-induced nephropathy
- Glomerular diseases
- Kidney allograft

✓ Yes, I am interested in taking on student research assistants.

https://med.uc.edu/intmed/divisions/nephrology-and-hypertension/nephrology-directory/entire-directory/Index/Pubs/abujawbm/



Rita R. Alloway, PharmD Research Professor of Medicine

Division of Nephrology, Kidney CARE Program

Our transplant clinical research team develops novel immunosuppressive regimens to address unmet medical needs such as 1) Plasma cell targeted therapies; 2) Novel immunosuppressive regimens to minimize toxicity; 3) Personalized immunosuppressant dosing. 2017-18 highlights publication of the U01 results of tacrolimus generics and results of the BEST trial (simultaneous CNI/steroid withdrawal)

Keywords:

TransplantImmunosuppression

Pharmacokinetics

Key personnel: Tonya Dorst, RN; Amanda Naciff-Stahl, BS; Alex Patterson, BS **Collaborators:** Steve Woodle, MD; David Hildeman, PhD; Uwe Christians, MI

Steve Woodle, MD; David Hildeman, PhD; Uwe Christians, MD, PhD; Sandeer Vinks, PharmD, PhD; Tiffany Kaiser, PharmD; Nicole Ejaz, PharmD; Adele Shields, PharmD; Simon Tremblay,

PharmD, MSc

Mentees: Kaitlyn Zheng, PharmD; Nicole Wilson, PharmD

✓ Yes, I am interested in taking on student research assistants.

Hassane Amlal, PhD

Research Associate Professor Division of Nephrology, Kidney CARE Program

Our research projects are: 1) Regulation of phosphate balance by estrogen and its analogues; 2) Role of ammoniagenesis in the early development of renal hypertrophy; and 3) Adenine is a new signaling molecule involved in the regulation of fluid balance by the kidney. We are revising a paper for publication; we submitted 1 R01 grant to NIH, a PTRF grant to DCI, and three abstracts to the annual Nephrology meeting. Collaborators and students are welcome.

Key personnel: Perwez Alam and Sihame Amlal

Collaborators: Drs. Thakar, McCormack, Kao, Norman, Ahmed

Mentees: Perwez Amlal, PhD (Post Doctoral fellow) and Sihame Amlal

(UC Pre-Med student)

✓ Yes, I am interested in taking on student research assistants.

https://med.uc.edu/intmed/divisions/nephrology-and-hypertension/nephrology-directory/entire-directory/Index/Pubs/amlalh/



Keywords:

- Phosphate metabolism
- Diabetic nephropathy
- Adenine-induced renal injury

Manish Anand, MD

Assistant Professor Division of Nephrology, Kidney CARE Program

I am directing a glomerular disease clinic; data from the patients will be collected to define cases of recurrent or de novo GN. I am involved as a co-investigator in kidney transplant trials at UC Medical Center.

Collaborators: Bassam Abu Jawdeh, MD

 ✓ Yes, I am interested in taking on student research assistants.



Keywords:

- Complex living donor
- Glomerular diseases
- Kidney transplantation

Begoña Campos-Naciff, PhD

Research Scientist
Division of Nephrology, Kidney CARE Program

Research interests include: Microvesicles as markers of kidney injury and progression of chronic kidney disease; Role of the kidney in preeclamsia; Identification of mechanism of crosstalk between the kidney and other organs.

Collaborators: Charuhas Thakar, MD; Kyle Walsh, MD; Silvi Shah, MD;

Tony Leonard, PhD

✓ Yes, I am interested in taking on student research assistants.



Keywords:

- Kidney injury
- Preeclampsia
- Microvesicles
- Biomarkers



Laura Conforti, PhD

Professor

Division of Nephrology, Kidney CARE Program

My laboratory studies 1) the role of the tumor microenvironment in the failure of immune surveillance in cancer, 2) the mechanisms of resistance to immunotherapy (pembrolizumab) in head and neck cancer patients and 3) nanoparticle-based immune therapies for the treatment of lupus nephritis utilizing humanized mouse models of the disease. This research is supported by a R01, a DoD and a Paul Teschan Research grant.

Key personnel: Ameet Chimote, PhD; Vaibhav Gawali, PhD; Martina Chirra

Hannah Newton, Farhan Ilyas, Erick Matis

Trisha Wise-Draper, MD, PhD; Edith Janssen, PhD; Marat

Khodoun, DVM, PhD; Shahsi Kant, MD; Heather Duncan, PhD;

Keywords:

Ion channels

• T lymphocyte function

Ca2+ signaling

Cancer

SLE

• Tumor microenvironment

 ✓ Yes, I am interested in taking on student research assistants.

Scott Langevin, PhD

http://med2.uc.edu/conforti/

Collaborators:

Mentees:



Heather J. Duncan, PhD

directory/faculty-directory

Field Service Professor Division of Nephrology, Kidney CARE Program

We manage sponsored clinical trials as well as investigator-initiated basic research in patients with chronic kidney disease. We are always looking for new physicianinvestigators.

Key personnel: Karen Case, CCRP

Keywords:

Collaborators: Shashi Kant, MD; Suresh Kamath, MD; Charuhas Thakar, MD;

Bassam Abu Jawdeh, MD; Manish Anand, MD http://www.med.uc.edu/intmed/divisions/nephrology-and-hypertension/nephrology-

 Secondary hyperparathyroidism

Hyperphosphatemia

Dialysis

Anemia

Amit Govil, MD, FAST Professor of Clinical Medicine Division of Nephrology, Kidney CARE Program

I have been a co-investigator in almost all kidney transplant related studies at UC. I have specific interest in antibody mediated injury in transplant recipients—treatment/outcomes, cardiovascular disease and outcomes in kidney/pancreas transplant and kidney donors; transplant failure and transition to dialysis. I am actively involved in immunosuppression and outcomes in ocular surface cell transplant. I am looking into the mechanics and impact of tele-nephrology in rural America and care delivery models of tele-medicine in the field of kidney transplant. I am Chief of Transplant Section; Medical Director of Kidney and Kidney-Pancreas Transplant Programs and Director of the Transplant Fellowship Program.

Collaborators: Charuhas Thakar, MD; Rita Alloway, PharmD; Steve Woodle, MD;

Edward Holland, MD; Myron Gerson, MD

Mentees: Masaki Yamada, MD; Natalia Sakhovskaya, MD

✓ Yes, I am interested in taking on student research assistants.

https://med.uc.edu/intmed/divisions/nephrology-and-hypertension/nephrology-directory/entire-directory/Index/Pubs/govilat/



Keywords:

- Antibody mediated rejection in transplant
- Kidney and pancreas transplant
- Telemedicine
- Telenephrology
- Transplant failure outcomes
- Living kidney donor outcomes
- Ocular surface (corneal) stem cell transplant
- Dual organ transplant outcomes

Silvi Shah, MD, MSAssistant Professor of Clinical Medicine

Division of Nephrology, Kidney CARE Program

I am a clinical investigator with expertise in clinical outcome research. My research interests focus on disparities in kidney disease, women's health in kidney disease including pregnancy and innovative education tools in nephrology.

Key personnel: Anthony C. Leonard, PhD **Collaborators:** Tiffany Grant, PhD

Mentors: Charuhas Thakar, MD; Masaaki Yamada, MD

✓ Yes, I am interested in taking on student research assistants.

https://researchdirectory.uc.edu/p/shah2sv



Keywords:

- · Health disparities
- · Women's health
- Kidney disease
- Innovative education tools



Key words:

- Kidney tubules
- Hypertension
- Acid base disorders
- Tuberous Sclerosis
- Kidney cysts

Manoocher Soleimani, MD

James Heady Professor of Medicine Associate Chair for Research, Department of Medicine Division of Nephrology, Kidney CARE Program

We have continued with our research projects aimed at the identification and characterization of acid base and electrolyte transporters in the kidney. We have identified a novel target for diuretic therapy that may provide strong remedy for the treatment of systemic hypertension or fluid overloaded states (published in *Frontiers in Physiology*, July 2018). We have also identified new pathways that are critical to kidney cyst formation and expansion in tuberous sclerosis. We have published more than 16 manuscripts on the above topics over the past two years.

Key personnel: Sharon Barone Kamyar Zahedi Marybeth Brooks

Collaborators: Robert Rapoport, PhD; Jane Yu, PhD; Jack Rubinstein, MD;

Gary Shull, PhD



Keywords:

- Interventional nephrology
- Cardiovascular disease & CKD

Ajay Srivastava, MD

Associate Professor of Clinical Medicine Director, Nephrology Fellowship Program Division of Nephrology, Kidney CARE Program

Most recently, I published papers/chapters on Cardiorenal Syndrome, IV Fluid therapy in the critically ill and "kidney safe" options, fluid and electrolyte balance, and CKD. My research interests include dialysis vascular access/interventional nephrology, trainee education, cardiovascular disease in CKD, and critical care nephrology.

https://med.uc.edu/intmed/divisions/nephrology-and-hypertension/fellowship-programs/nephrology

Additional keywords: Critical care nephrology



Keywords:

Acute kidney injury

 Chronic kidney disease

 Quality improvement

Patient safety

Charuhas V. Thakar, MDProfessor of Medicine; Division Director
Division of Nephrology, Kidney CARE Program

New projects: biological markers to phenotype acute kidney injury; clinical outcomes research using national EHR registries. Accomplishments: five peer-reviewed publications including *Annals of Internal Medicine*; invited on review panel of Million Veterans Program.

Key personnel: Begoña Campos-Naciff, PhD; Samantha Kramer, Kathleen

Harrison, Karthik Meganathan, MS; Annette Christianson

Collaborators: Anthony Leonard, PhD

Mentees: Masaaki Yamada, MD; Nicole Boschuetz, MD

✓ Yes, I am interested in taking on student research assistants.

https://med.uc.edu/intmed/divisions/nephrology-and-hypertension/nephrology-directory/faculty-directory/Index/Pubs/thakarcv/

PUBLICATIONS *July 1, 2017 thru June 30, 2018*

- Rita R. Alloway, Alexander A. Vinks, Tsuyoshi Fukuda, Tomoyuki Mizuno, Eileen C. King, Yuanshu Zou, Wenlei Jiang, E. Steve Woodle, Simon Tremblay, Jelena Klawitter, Jost Klawitter, Uwe Christians. Bioequivalence between brand and generic tacrolimus in liver and kidney transplant recipients: a randomized clinical trial. PLOSMedicine, 11/2017, Volume 14, Issue 11.
- 2 Tremblay S, Alloway RR. Clinical Evaluation of Modified Release and Immediate Release Tacrolimus Formulations. AAPS J. September 2017, Volume 19, Issue 5, pp 1332–1347
- 3 Ettenger R, Albrecht R, Alloway R, Belen O, Cavaillé-Coll MW, Chisholm-Burns MA, Dew MA, Fitzsimmons WE, Nickerson P, Thompson G, Vaidya P. Meeting Report: FDA Public Meeting on Patient-Focused Drug Development and Medication Adherence in Solid Organ Transplant Patients, Am J Transplant. 2018 Mar;18(3):564-573. doi: 10.1111/ajt.14635. Epub 2018 Jan 25.
- 4 Alloway RR, Mounting clinical evidence with tacrolimus generic products. Invited Brief Commentary, Transplantation, Issue: Volume 101(11), November 2017, p 2663–2664
- 5 Alloway RR. Thymoglobulin Dosing for Induction in Kidney Transplantation, Invited Expert Review,The Centre for Evidence in Transplantation, http://www. transplantlibrary.com/article/28376289
- 6 Abu Jawdeh BG, Woodle ES, Leino AD, Brailey P, Tremblay S, Dorst T, Abdallah MH, Govil A, Byczkowski D, Misra H, Abuchowski A, Alloway RR. A phase lb, open-label, single arm study to assess the safety, pharmacokinetics, and impact on humoral sensitization of SANGUINATE infusion in patients with endstage renal disease.Clin Transplant. 2018 Jan;32(1). doi: 10.1111/ctr.13155. Epub 2017 Dec 4.
- Kim Y, Jung AD, Dhar VK, Tadros JS, Schauer DP, Smith EP, Hanseman DJ, Cuffy MC, Alloway RR, Shields AR, Shah SA, Woodle ES, Diwan TS. Laparoscopic sleeve gastrectomy improves renal transplant candidacy and posttransplant outcomes in morbidly obese patients. Am J Transplant. 2018 Feb;18(2):410-416. doi: 10.1111/ ajt.14463. Epub 2017 Sep 12
- 8 Saum K, Campos B, Celdran-Bonafonte D, Nayak L, Sangwung P, Thakar C, Roy-Chaudhury P, Owens AP lii PhD. Uremic Advanced Glycation End Products and Protein-Bound Solutes Induce Endothelial Dysfunction Through Suppression of Krüppel-Like Factor 2. J Am Heart Assoc. 2018 Jan 4;7(1). pii: e007566. doi: 10.1161/JAHA.117.007566.
- 9 Chimote A.A., Hajdu P., Sfyris A.M., Gleich B., Wise-Draper T., Casper K. and Conforti L. Kv1.3 channels mark functional competent CD8+ tumor infiltrating lymphocytes in head and neck cancer. Cancer Res 2017, 77 (1): 53-61; DOI:10.1158/0008-5472.CAN-16-2372
- 10 Conforti L. Potassium channels of Tlymphocytes take center stage in the fight against cancer. Journal for ImmunoTherapy of Cancer 2017, 5: 2; DOI 10.1186/ s40425-016-0202-5

- 11 Chimote A.A., Balajthy A., Arnold M. J., Newton H., Hajdu P., Qualtieri J., Wise-Draper T. and Conforti L. A defect in KCa3.1 channel activity limits the ability of CD8+ T cells from cancer patients to infiltrate an adenosine-rich microenvironment. Sci Signal. 2018 Apr 24;11(527). pii: eaaq1616. doi: 10.1126/scisignal. aaq1616. PMID: 29692361
- Fenton RA, Poulsen SB, de la Mora Chavez S, Soleimani M, Dominguez Rieg JA, Rieg T. Renal tubular NHE3 is required in the maintenance of water and sodium chloride homeostasis. Kidney Int. 2017 Aug;92(2):397-414
- 13 Yin K, Guo J, Lin W, Robertson SYT, Soleimani M, Paine ML. Deletion of Slc26a1 and Slc26a7 Delays Enamel Mineralization in Mice. Front Physiol. 2017 May 16;8:307.
- 14 Alshahrani S, Rapoport RM, Zahedi K, Jiang M, Nieman M, Barone S, Meredith AL, Lorenz JN, Rubinstein J, Soleimani M. The non-diuretic hypotensive effects of thiazides are enhanced during volume depletion states. PLoS One. 2017 Jul 18;12(7).
- 15 Alshahrani S, Soleimani M. Ablation of the CI-/HCO3-Exchanger Pendrin Enhances Hydrochlorothiazide-Induced Diuresis. Kidney Blood Press Res. 2017;42(3):444-455.
- Tahedi K, Barone S, Destefano-Shields C, Brooks M, Murray-Stewart T, Dunworth M, Li W, Doherty JR, Hall MA, Smith RD, Cleveland JL, Casero RA Jr, **Soleimani M**. Activation of endoplasmic reticulum stress response by enhanced polyamine catabolism is important in the mediation of cisplatin-induced acute kidney injury. PLoS One. 2017 Sep 8;12(9).
- 17 Pourafshar N, Pourafshar S, Soleimani M. Urine Ammonium, Metabolic Acidosis and Progression of Chronic Kidney Disease. Nephron. 2018;138(3):222-228.
- 18 Varasteh Kia M, Barone S, McDonough AA, Zahedi K, Xu J, Soleimani M. Down-regulation of the C1-/HCP3exchanger pendrin in kidneys of mice with cystic fibrosis: Role in the pathogenesis of metabolic alkalosis. Cell Physiol Biochem 2018;45(4):1551-1565.
- 19 Ranieri M, Zahedi K, Tamma G, Centrone M, Di Mise A, **Soleimani M**, Valenti G. CaSR signaling downregulates AQP2 expression via a novel microRNA pathway in pendrin and NaCl cotransporter knockout mice. FASEB J. 2018 Apr;32(4):2148-2159.
- Mukaibo T, Munemasa T, George AT, Tran DT, Gao X, Herche JL, Masaki C, Shull GE, Soleimani M, Melvin JE. The apical anion exchanger Slc26a6 promotes oxalate secretion by murine submandibular gland acinar cells. J Biol Chem. 2018 Apr 27;293(17):6259-6268
- 21 Yuan F, Zhang L, Cao Y, Gao W, Zhao C, Fang Y, Zahedi K, **Soleimani M**, Lu X, Fang Z, Yang Q. Spermidine/ spermine N1-acetyltransferase-mediated polyamine catabolism regulates beige adipocyte biogenesis. Metabolism. 2018 Aug;85:298-304.

DISCOVER & INNOVATE

Nephrology, Kidney CARE Program

PUBLICATIONS CONTINUED

- Pourafshar N, Alshahrani S, Karimi A, Soleimani M. Thiazide Therapy in Chronic Kidney Disease: Renal and Extra Renal Targets. Curr Drug Metab. 2018 Jul 1.
- 23 Barone S, Xu J, Zahedi K, Brooks M, Soleimani M. Probenecid Pre-treatment Downregulates the Kidney Cl-/HCO3- Exchanger (Pendrin) and Potentiates Hydrochlorothiazide-Induced Diuresis. Front Physiol. 2018 Jul 11;9:849.
- Srivastava A, Dedhia P, Thakar CV. (2018) "Cardiorenal Syndrome Type 2". In: Critical Care Nephrology, 3/E: 690 – 701. Edited by C. Ronco, R. Bellomo, J.A. Kellum & Z. Ricci.
- 25 Srivastava A. (2017) "Fluid Resuscitation: Principles of Therapy and "Kidney Safe" Considerations". Advances in Chronic Kidney Disease, 24 (4): 205-212.
- 26 Srivastava A. (2017) "Fluid and Electrolytes". In: Treatment Strategies for Common Medical Practice for Global Health, 2/E: 230 236. Edited by G. Yadlapali.
- 27 Srivastava A. (2017) "Overview of Chronic Kidney Disease". In: Treatment Strategies for Common Medical Practice for Global Health, 2/E: 435 – 439. Edited by G. Yadlapali.
- 28 Srivastava A. (2017) "Progression of Chronic Kidney Disease". In: Treatment Strategies for Common Medical Practice for Global Health, 2/E: 440 – 442. Edited by G. Yadlapali.
- 29 Srivastava A. (2017) "Treatment of Complications of Chronic Kidney Disease". In: Treatment Strategies for Common Medical Practice for Global Health, 2/E: 443 – 452. Edited by G. Yadlapali.
- 30 Nadkarni, GN, Chauhan, K, Patel, A, Saha, A, Poojary, P, Kamat, S, Patel, S, Ferrandino, R, Konstantinidis, I, Garimella, P, Menon, M and **Thakar, CV**. Temporal Trends of Dialysis Requiring Acute Kidney Injury After Orthotopic Cardiac and Liver Transplant Hospitalizations (BMC Nephrology, 18(1):244, July 2017)
- 31 Thakar, CV. Acute Kidney Injury: A Paradigm in Quality and Patient Safety (Adv Chr Kidney Dis, 24(4):192-193, July, 2017)
- 32 Saum, K, Campos B, Roy-Chaudhury, P, Holland, Thakar, CV, Owens, P. Uremic AGEs and Proteinbound Solutes Induce Endothelial Dysfunction through Suppression of Krüppel-like Factor 2 (JAHA, 4:7(1), Jan 2018) (Impact Factor: 5.11)
- 33 Shah, S MD; Leonard, A. PhD; K Meganathan, MS; A Christianson, MS; C V Thakar. Gender and Racial Disparities in Initial Hemodialysis Access and Outcomes in Incident End Stage Renal Disease Patients. (Am J Nephrol; Accepted for publication) (Impact Factor: 2.79)
- 34 Silvi Shah, M.D; Anthony C. Leonard; CV Thakar. Functional Status, Pre-Dialysis Health and Clinical Outcomes among Elderly Dialysis Patients (BMC Nephrol; Accepted for publication) (Impact Factor: 2.28)
- 35 Timmy Lee, MD, Silvi Shah, M.D; Anthony C. Leonard; P. Parikh, C V. Thakar. Acute Kidney Injury before Dialysis Initiation Predicts Adverse Outcomes in Hemodialysis Patients. (Am J Nephrol; Accepted for publication) (Impact Factor: 2.79)

- 36 Eckman, M, Woodle, S, Paterno F, Thakar, CV, Sherman, K. Timing of Treatment for Chronic Hepatitis C Infection in Patients with End Stage Renal Disease Awaiting Transplantation: Cost-Effectiveness Analysis. (Annals of Int Med, Accepted for publication) (Impact Factor: 17.02)
- 37 Srivastava, A, Dedhia, P, **Thakar, CV**. Cardiorenal Syndrome Type 2. Critical Care Nephrology. 2017
- 38 Dedhia, P, Thakar, CV. Renal function during cardiac mechanical support and the artificial heart. Critical Care Nephrology. 2017
- 39 Kamal M, Govil A, Anand M, Abu Jawdeh BG, Shah S. Severe BK polyomaviurs-induced hemorrhagic cystitis in a kidney transplant recipient with the absence of renal allograft involvement. Transpl Infect Dis. 2018 Feb;20(1). doi: 10.1111/tid.12814. Epub 2018 Jan 16.
- 40 Abu Jawdeh BG, Woodle ES, Leino AD, Brailey P, Tremblay S, Dorst T, Abdallah MH, Govil A, Byczkowski D, Misra H, Abuchowski A, Alloway RR. A phase lb, open-label, single arm study to assess the safety, pharmacokinetics, and impact on humoral sensitization of SANGUINATE infusion in patients with endstage renal disease. Clin Transplant. 2018 Jan;32(1). doi: 10.1111/ctr.13155. Epub 2017 Dec 4.
- Kamal M, Apewokin S, Anand M, Abu Jawdeh BG, Govil A, Sheikh MM, Shah S. Late-Onset Allograft Aspergillosis in an HIV-Positive Renal Transplant Recipient: A Case Report. Transplant Proc. 2017 Sep;49(7):1570-1573. doi: 10.1016/j.transproceed.2017.05.003.
- 42 **Abu Jawdeh BG**, Govil A. Acute Kidney Injury in Transplant Setting: Differential Diagnosis and Impact on Health and Health Care. Adv Chronic Kidney Dis. 2017 Jul;24(4):228-232. doi: 10.1053/j.ackd.2017.05.005. Review.

The Division of Pulmonary, Critical Care and Sleep Medicine conducts both basic and clinical research programs focused primarily on development of pathogenesis-driven molecular diagnostics and therapeutics for rare lung diseases.



Frank McCormack, MD
DIVISION DIRECTOR

Research Focus Areas/Types:

In our basic research, all studies have a human clinic trial on the horizon, at least conceptually. Current projects focus on:

- Innate and adaptive immunology of smoking
- Innate and adaptive immunology of trauma
- The role of collectins and lung epithelial cells in innate immune defense against inhaled bacteria, mycobacteria, fungi and viruses, especially influenza.

Preclinical studies in mouse models of:

- Pulmonary Langerhans cell histiocytosis
- Lymphangioleiomyomatosis
- Pulmonary alveolar microlithiasis
- Pulmonary alveolar proteinosis
- Hermansky Pudlak Syndrome
- Neutrophil NETs in Cystic Fibrosis
- Process and Quality Improvement in the MICU, consult, Cystic Fibrosis and ambulatory services.

Clinical research focus is on:

- Investigator initiated, multicenter, national and international randomized trials for lymphangioleiomyomatosis
- Investigator initiated phase II
 NIH combination therapy trial for lymphangioleiomyomatosis
- Pharmaceutical trials in pulmonary arterial hypertension, COPD, asthma and interstitial lung disease
- Therapeutic Development Network and pharmaceutical trials in cystic fibrosis
- Phase I NIH trials of phosphate restriction and therapeutic EGTA lavage for pulmonary alveolar microlithiasis
- Investigator initiated phase
 I-II trials of BRAF inhibitors for

- pulmonary Langerhans cell histiocytosis
- mTOR inhibitor prophylaxis and therapy for influenza
- Safety and yield of cutting edge interventional and advanced diagnostic pulmonary procedures
- Investigator initiated and pharmaceutical trials in COPD
- NIH federal network and pharmaceutical trials in critical care medicine
- Investigator initiated home spirometry trials

Investigators/Trainees:

We currently have 12 faculty investigators, one K08 fellow, and two Rare Lung Disease Fellows.

Funding types:

- National Institutes of Health and other federal agencies— VA, NCATS, FDA, DOD
- Heart and lung societies, ALA, AHA, ATS
- Patient advocacy foundations

Mentoring:

We are committed to the training of the next generation of basic scientists and clinician-investigators. We have a special interest in training physician-scientists who are comfortable both at the bench and in the clinic, and fully equipped with the skills required to bring their research discoveries to trials.

Collaborations:

We are part of the Translational Pulmonary Science Center, a collaborative project between pulmonary groups at UC and Cincinnati Children's Hospital Medical Center, and the Rare Lung Diseases Consortium.

Leaving Her Mark

Targeting research to patient impact brought Elizabeth Kopras, BA, to rare lung disease field

Elizabeth Kopras, BA, joined UC in 1992, and conducted bench research in molecular cardiology, digestive diseases and environmental health—work that could provide insight into diseases. But when her best friend died of a heart attack in 2013, Kopras decided that she wanted to focus on research that could be quickly translated to treatments, and help patients sooner.

"I was focused on the behaviors of single proteins or epigenetic alterations to DNA, but the research results wouldn't impact health outcomes anytime soon. I really wanted to do something that would have a direct impact on people," says Kopras, a senior research associate who is also a PhD candidate in epidemiology.

Sandra Degen, PhD, then vice president of research at UC, told Kopras to connect with Frank McCormack, MD, professor of medicine and director of the Division of Pulmonary, Critical Care and Sleep Medicine. At the time, McCormack was working on creating therapies that targeted molecular defects in patients with rare lung diseases, increasing patient lifespans and improving outcomes. He is co-director of the Rare Lung Diseases Consortium and holds the only NIH funding to study Pulmonary Alveolar Microlithiasis, called PAM for short.

"The defects involved in very rare lung diseases, like PAM, are so

specific that we are learning a lot about how the lungs actually work," Kopras says. "What we're learning mechanistically might transfer to more common diseases, like chronic obstructive pulmonary disease or fibrosis. We are also the only scientific advocates for people who have this rare disease."

Recently, McCormack received a NIH R01 grant to study influenza, which, along with pneumonia, remains one of the top 10 causes of death in the United States.

And Kopras—whose first research project at age 5 involved testing whether sidewalk ants preferred sugar or artificial sweetener—definitely feels that her and her colleagues' current work is having the sort of impact on people's lives that she hoped for.

"I work with amazing people here," Kopras says. "Everyone wants to do great research. They want to do great science, and they want to help people." •



DISCOVER & INNOVATE Pulmonary, Critical Care and Sleep Medicine "I work with amazing people here. They want to do great science, and they want to help people." Elizabeth Kopras, BA University of Cincinnati Annual Research Report 2018 101



Alejandro Adolfo Aragaki-Nakahodo, MD

Assistant Professor of Clinical Medicine,

Associate Program Director, Interventional Pulmonary Fellowship Division of Pulmonary, Critical Care and Sleep Medicine

Key personnel: Danielle Caudell-Stamper, NP

Collaborators: Sadia Benzaquen, MD; Julian Guitron, MD

Mentees: Arjan Flora, MD

http://med.uc.edu/intmed/divisions/pulmonary/directory/faculty-directory/Index/P Pubs/ aragakao/

Keywords:

- Interventional pulmonary
- Mentoring



Sadia Benzaquen, MD, FACP, FACCP

Associate Professor of Clinical Medicine Director of Interventional Pulmonology Fellowship Division of Pulmonary, Critical Care and Sleep Medicine

We are the sixth strongest program in the United States. We are currently involved in multiple clinical trials in inteventional pulmonology. We are so busy with our trials that we are looking for a student research assistant who can help us to publish findings from all the trials we are currently providing. I am also the Director of Interventional Pulmonology.

Keywords: Interventional pulmonology

Key personnel: Alejandro Aragaki, MD; Chris Radchenko, MD; Danielle

Caudell, NP; Dawn Harden, RN; Beth Hotel, IP scheduler

Collaborators: Thoracic surgery and ENT

Mentees: Zulma Swank, MD; Hagner Miles, MD

Yes, I am interested in taking on student research assistants.

www.uchealth.com



Michael Borchers, PhD

Associate Professor Division of Pulmonary, Critical Care and Sleep Medicine

We recently received grants from the LAM Foundation and the NHLBI to study NK cells in LAM. We have also developed the first mouse model of PLCH that will be used to study the underlying pathogenesis of the disease and test potential clinical treatments. We are currently looking for PhD students and post-docs.

Keywords:

COPD

NK cells

· Lymphangioleiomyomatosis (LAM)

PLCH

Key personnel: Andrew Osterburg, PhD; Jennifer Flury, RVT, BS Collaborators: Frank McCormack, MD; Ralph Panos, MD; Kathryn

Wikenheiser-Brokamp, MD, PhD

Mentees: Huan Liu, MD

✓ Yes, I am interested in taking on student research assistants.

https://www.med.uc.edu/intmed/divisions/pulmonary/directory/faculty-directory/ Index/Pubs/borchemt/

Jean M. Elwing, MD, FCCPProfessor of Clinical Medicine
Division of Pulmonary, Critical Care and Sleep Medicine

The UC Pulmonary Hypertension Program has been actively involved in numerous clinical trials over the past several years. We have participated in registries as well as phase 2, 3 and 4 therapy trials. In providing opportunities for our patients to be involved in clinical research and access cutting edge therapies, we hope to advance the care of all patients affected by pulmonary vascular diseases. I am also Director of the Pulmonary Hypertension Program.

Key personnel: Tammy Roads, Research Manager; Emilee Orr, RN Research

Coordinator

Mentees: Arun Jose, MD, IMSTAR Fellow, Pulmonary Vascular Disease

https://med.uc.edu/intmed/labs/elwing-lab



Keywords:

- Pulmonary hypertension
- Pulmonary vascular disease
- Chronic thromboembolic pulmonary hypertension
- Pulmonary embolism

Jason C. Gardner, PhD Research Assistant Professor Division of Pulmonary, Critical Care and Sleep Medicine

Our lab studies the development of anemia and susceptibility to pneumonia in the critically ill. In 2018, we were awarded a grant from Shriners Hospitals for Children to determine the role of IGF-1 receptor signaling in the development of anemia following burn injury. We actively seek new collaborations and involvement of trainees in our work. Trainees will learn basic microbiology techniques, molecular methods, flow cytometry and other skills.

Key personnel: John G. Noel, Research Specialist III; Lori B. Pitstick, Senior

Research Assistant

Collaborators: Frank McCormack, MD; Jose Cancelas, MD, PhD

 ✓ Yes, I am interested in taking on student research assistants.

http://med.uc.edu/intmed/labs/gardner



Keywords:

- Trauma
- Inflammation
- Anemia
- Pneumonia



Keywords

LAMBHD

PLCH

Nishant Gupta, MDAssociate Professor
Division of Pulmonary, Critical Care and Sleep Medicine

Our site is the hub for the NIH-sponsored Rare Lung Disease Consortium (RLDC).

Key personnel: Elizabeth Kopras, BA

Collaborators: Frank McCormack, MD; Bruce Trapnell, MD; Michael Borchers,

PhD; Jane Yu, PhD

Mentees: Abhishek Singla, Nik Wajda, Umair Khawar, Baha Obaidat

✓ Yes, I am interested in taking on student research assistants.

Additional keywords: ILD; Rare lung diseases



Kristin Hudock, MD, MSTR

Assistant Professor of Medicine and Pediatrics Division of Pulmonary, Critical Care and Sleep Medicine

We study innate immune response contributions to lung pathogenesis. Diseases include cystic fibrosis, acute respiratory distress syndrome, poikiloderma with neutropenia, and pneumonia. We combine basic and translational approaches to discover what regulates the balance between host defense and tissue injury. Primary human cells, induced pluripotent stem cells, murine models and patient samples are employed to understand disease mechanisms.

Keywords:

 Acute respiratory distress syndrome

Sepsis

Cystic fibrosis

 Neutrophil extracellular traps (NETs)

NETosis

Key personnel: Margaret Collins, Michelle Imbrogno, Elizabeth Kopras, BA **Collaborators:** JP Clancy, MD; Bruce Trapnell, MD; Jeffrey Whitsett, MD;

Frank McCormack, MD; Scott Worthen, MD

✓ Yes, I am interested in taking on student research assistants.

cellular traps (NETs) https://med.uc.edu/intmed/labs/hudock-lab



Veronica Indihar, MD

Associate Professor of Clinical Medicine Division of Pulmonary, Critical Care and Sleep Medicine

My clinical research program focuses on cystic fibrosis, with an emphasis on clinical trials and patient centered outcomes. We are working on creating a non-CF bronchiectasis clinic with special attention to airway clearance support and clinical trials given paucity of specific therapies available for this population. Clinicians with an interest in this should contact me. I am also Co-Director of the Adult Cystic Fibrosis program.

Keywords:

Cystic fibrosis

 Patient centered outcomes **Collaborators:** Patricia Joseph, MD; Bruce Trapnell, MD; Lisa Burns, MD;

Cheryl McCullumsmith, MD, PhD; Mark Eckman, MD

https://med.uc.edu/intmed/directory/entire-directory/Index/Pubs/indihama

Patricia M. Joseph, MD Professor of Clinical Medicine Division of Pulmonary, Critical Care and Sleep Medicine

I am Co-Director of the UC Adult CF Program. This program is actively involved in: 1) multiple QI programs; 2) shared decision making in CF, with evaluation of impact in adherence, outcomes and patient satisfaction with the process; 3) patient involvement in self-care, particularly in relation to adherence, exercise, and mental health; 4) the role of spirituality in coping with chronic disease, and 5) sponsored clinical trials in CF.

Key personnel: Elizabeth Kopras, BA, Senior Research Associate, Nicole

Hummel, LPN

Collaborators: Mark Eckman, MD; Ana Hincapie, MS, PhD; Ashley

Jenkins, MD; Adam CoCole, MD; Daniel Grossoehme, DMin

Mentees: Ruchira Sengupta, MD

✓ Yes, I am interested in taking on student research assistants.

http://med.uc.edu/intmed/divisions/pulmonary/centers/cystic

Division of Pulmonary, Critical Care and Sleep Medicine



Keywords:

- Cystic fibrosis
- Shared decision making
- Quality improvement
- Clinical trials in CF

Peter H. Lenz, MD, MEdAssociate Professor of Clinical Medicine Pulmonary and Critical Care Fellowship Director

My academic investigations are focused around teaching physicians-in-training and creating appropriate programs and curricula to support aspiring clinician educators. The core components of my medical education mission are focused on audience engagement and promoting active teaching modalities. I am interested in developing effective strategies to design, implement, sustain, and assess teaching skills curricula for PCCM fellowships and have used qualitative research methods to inform these strategies.

Mentees: Fellows in clinical educator track

https://med.uc.edu/intmed/education/residency/intmed-directory/Index/Pubs/len nzp



Keywords:

- Medical education
- Active teaching
- Curriculum development



Keywords:

Rare lung diseases

Influenza

· Lymphangioleiomyomatosis (LAM)

Frank McCormack, MD

Gordon and Helen Hughes Taylor Professor of Internal Medicine and Division Director

Division of Pulmonary, Critical Care and Sleep Medicine

We are broadly interested in translational research of rare lung diseases, which allows us to approach disease pathogenesis from the vantage point of a known molecular defect. Our goal is to develop new biomarkers and therapies with the potential to favorably impact human health in a short time frame. Our research has been inspired by patients we have met, which gives our work purpose and meaning, and motivates us to ask questions that matter.

Key personnel: Tammy Roads, Nik Nikolaidis, Yasuaki Uehara, Yoshihiro

Hasegawa, Huixing Wu, Lori Pitstick, Elizabeth Kopras

Bruce Trapnell, MD; Jane Yu, PhD; Michael Borchers, PhD; Jason Collaborators:

> Woods, PhD; Nishant Gupta, MD; Mark Eckman, MD; Jason Gardner, PhD; Satish Madala, PhD; Kathryn Wikenheiser-

Brokamp, MD, PhD

Mentees: Yasuaki Uehara, Yoshihiro Hasegawa

✓ Yes, I am interested in taking on student research assistants.

http://med.uc.edu/intmed/labs/mccormack-lab



Keywords:

 G-protein-coupled receptors

 b2-adrenergic receptor regulation

Asthma

Dennis McGraw, MD

Associate Professor; Director, Research Bronchoscopy Core Division of Division of Pulmonary, Critical Care and Sleep Medicine

The primary focus of my laboratory is to understand how G-protein-coupled receptors (GPCR) regulate airway smooth muscle tone, with particular emphasis on the role of b2-adrenergic receptor regulation/dysregulation in asthma. I serve as the Director of a Research Bronchoscopy Core that acquires lung samples (bronchoalveolar lavage, epithelial cell brushings, and endobronchial biopsies) from human subjects. I also serve as the Director of the Veterans Hospital Pulmonary.

Collaborators: Frank McCormack, MD

✓ Yes, I am interested in taking on student research assistants.

https://med.uc.edu/intmed/divisions/pulmonary/directory/entire-directory/Index/ Pubs/ mcgrawdw/

Ralph Panos, MD

Professor

Division of Pulmonary Critical Care and Sleep Medicine



Keywords:

• COPD

TeleICU

Our research has been focused on clinical, epidemiologic, microbiologic, and immunologic aspects of COPD with national and local collaborations ranging from novel COPD treatments to physiology of airflow limitation to NK cells and their role in COPD exacerbations. Another area of investigation is the TeleICU where we are evaluating the internet of things, artificial intelligence, and big data in the interface between technology and medicine. I am also Chief of Medicine at Cincinnati VAMC.

Key personnel: Laura Lach, Kimberly Kersey

Collaborators: Michael Borchers, PhD; Ahsan Zafar, MD; Daniel Hassett, PhD

Yes, I am interested in taking on student research assistants.

Bruce C. Trapnell, MD

Professor

Division of Pulmonary, Critical Care and Sleep Medicine

Clinical Research on rare lung diseases including pulmonary alveolar proteinosis; cystic fibrosis; alpha-1 antitrypsin deficiency; lymphangioleiomyomatosis. Research projects include alveolar macrophage function; molecular techniques using gene knockout, transgenic and conditional gene expression mouse models and non-human primates; in vitro and in vivo viral gene transfer; and bone marrow transplantation. I am also Director of the Transitional Pulmonary Science Center, Cincinnati Children's Hospital Medical Center.

Key personnel:Brenna Carey, Paritha Arumugam, Claudia ChalkCollaborators:Frank McCormack, MD; Jeffrey Whitsett, MDMentees:Cormac McCarthy, MD, PhD; Kristen Hudock, MD;
Xinlun 'Joy' Tian, MD; William Zacharias, MD, PhD

✓ Yes, I am interested in taking on student research assistants.

https://www.cincinnatichildrens.org/bio/t/bruce-trapnell



Keywords:

- Rare lung diseases
- Alveolar macrophage function
- Gene transfer therapies

Virgil D. Wooten MDAffiliate Professor of Internal Medicine Division of Pulmonary, Critical Care and Sleep Medicine

Our newest project and biggest accomplishment is the Inspire treatment of OSA. In conjunction with the Department of Otolaryngology, our current research is targeted at evaluating the Inspire genioglossus stimulator's effectiveness in treating obstructive sleep apnea and the effects of electrical field alterations. We have been and are continuing program development to improve access, expand and diversify sleep medicine services to our veterans. There are many areas being considered for research and we welcome collaborative investigations.

Collaborators: Franklin Mesa, PhD; Benjamin D. Dickstein, PhD;

Kathleen M. Chard, PhD

✓ Yes, I am interested in taking on student research assistants. In particular, we would like psychologists and psychology post-docs to assist with cognitive-behavioral therapies for patients with claustrophobia and PTSD interfering with CPAP use.

http://www.cincinnati.va.gov



Keywords:

- Obstructive sleep apnea (OSA)
- Post traumatic stress disorder
- Cognitive processing therapy
- Veterans
- Sleep quality



Jane J. Yu, PhD
Associate Professor
Division of Pulmonary, Critical Care and Sleep Medicine

Yu Lab is currently funded by NIH/NHLBI, The LAM Foundation and The University of Pennsylvania to study molecular mechanisms responsible for LAM progression. We have published original findings in *Molecular Cancer Research* and collaborative studies in other biomedical journals. Yu Lab always seeks collaborators who bring exceptional expertise to our projects. Yu Lab always welcomes motivated young scientists to join team research.

Keywords:

LAMTSC

 Steroid hormone biology

Signal transduction

• Cell metabolism

Key personnel: Xiaolei Liu, PhD; Erik Y. Zhang, PhD

Collaborators: Frank McCormack, MD; Nishant Gupta, MD;

Michael Borchers, PhD; Steve Potter, PhD; Mario Medvenovic, PhD; Shuk-Mei Ho, PhD;

Manoocher Soleimani, MD

 ✓ Yes, I am interested in taking on student research assistants.



Key Words:

 Quality improvement

Critical care

• COPD

 Pulmonary rehabilitation **Muhammad Ahsan Zafar, MD, MS-CTR**

Assistant Professor of Clinical Medicine
Division of Pulmonary, Critical Care and Sleep Medicine

I am involved in multi-disciplinary team projects to improve care-delivery and patient outcomes. Currents projects: Eliminating hospital-acquired infections in all ICUs of UC Health, reducing COPD readmissions/ revisits, reducing lab testing in MICU. We recently published about reducing COPD readmissions through system re-design approach. I also do clinical research in improving dyspnea in chronic lung diseases and on pulmonary rehabilitation.

Collaborators: Ralph Panos, MD; Evaline Alessandrini, MD;

Bradley Mathis, MD

Mentees: Malik Khan, Ruchira Sengupta, Matt Doers, Greg Wigger,

Chris Jackson

Yes, I am interested in taking on student research assistants.

https://med.uc.edu/intmed/labs/zafar

PUBLICATIONS *July 1, 2017 thru June 30, 2018*

- Liu H, Osterburg AR, Flury J, Huang S, McCormack FX, Cormier SA, **Borchers MT**. NKG2D is Required for Regulation of Lung Pathology and Dendritic Cell Function Following RSV Infection. J Infect Dis. 2018 Mar 15. doi: 10.1093/infdis/jiy151. [Epub ahead of print] PubMed PMID: 29554301.
- Li C, Liu X, Liu Y, Zhang E, Medepalli K, Masuda K, Li N, Wikenheiser-Brokamp KA, Osterburg A, Borchers MT, Kopras EJ, Plas DR, Sun J, Franz DN, Capal JK, Mays M, Sun Y, Kwiatkowski DJ, Alayev A, Holz MK, Krueger DA, Siroky BJ, Yu JJ. Tuberin Regulates Prostaglandin Receptor-Mediated Viability, via Rheb, in mTORC1-Hyperactive Cells. Mol Cancer Res. 2017 Oct;15(10):1318-1330. doi: 10.1158/1541-7786.MCR-17-0077. Epub 2017 Jul 14. PubMed PMID: 28710231.
- 3 Liu H, Jakubzick C, Osterburg AR, Nelson RL, Gupta N, McCormack FX, Borchers MT. Dendritic Cell Trafficking and Function in Rare Lung Diseases. Am J Respir Cell Mol Biol. 2017 Oct;57(4):393-402. doi: 10.1165/ rcmb.2017-0051PS. Review. PubMed PMID: 28586276; PubMed Central PMCID: PMC5650088.
- 4 Noel JG, Ramser BJ, Cancelas JA, McCormack FX, Gardner JC. Thermal injury of the skin induces G-CSFdependent attenuation of EPO-mediated STAT signaling and erythroid differentiation arrest in mice. Exp Hematol. 2017 Dec;56:16-30. doi: 10.1016/j. exphem.2017.08.005. Epub 2017 Sep 1. PubMed PMID: 28867537.
- Nikolaidis NM, Noel JG, Pitstick LB, Gardner JC, Uehara Y, Wu H, Saito A, Lewnard KE, Liu H, White MR, Hartshorn KL, McCormack FX. Mitogenic stimulation accelerates influenza-induced mortality by increasing susceptibility of alveolar type II cells to infection. Proc Natl Acad Sci U S A. 2017 Aug 8;114(32):E6613-E6622. doi: 10.1073/pnas.1621172114. Epub 2017 Jul 24. PubMed PMID: 28739896; PubMed Central PMCID: PMC5558995.
- 6 Gupta N, Lee HS, Ryu JH, Taveira-DaSilva AM, Beck GJ, Lee JC, McCarthy K, Finlay GA, Brown KK, Ruoss SJ, Avila NA, Moss J, McCormack FX; NHLBI LAM Registry Group. The NHLBI LAM Registry: Prognostic Physiologic and Radiologic Biomarkers Emerge From a 15-Year Prospective Longitudinal Analysis. Chest. 2018 Jun 22. pii: S0012-3692(18)30934-6. doi: 10.1016/j. chest.2018.06.016. [Epub ahead of print] PubMed PMID: 29940164.
- 7 Liu H, Osterburg AR, Flury J, Huang S, McCormack FX, Cormier SA, Borchers MT. NKG2D is Required for Regulation of Lung Pathology and Dendritic Cell Function Following RSV Infection. J Infect Dis. 2018 Mar 15. doi: 10.1093/infdis/jiy151. [Epub ahead of print] PubMed PMID: 29554301.
- 8 Gupta N, Johnson SR, Moss J, McCormack FX. Reply to Yanagisawa: Treatment of Pulmonary Lymphangioleiomyomatosis during Pregnancy. Am J Respir Crit Care Med. 2018 Jun 1;197(11):1507-1508. doi: 10.1164/ rccm.201801-0043LE. PubMed PMID: 29356560.

- 9 Wang Y, Yella J, Chen J, McCormack FX, Madala SK, Jegga AG. Unsupervised gene expression analyses identify IPF-severity correlated signatures, associated genes and biomarkers. BMC Pulm Med. 2017 Oct 20;17(1):133. doi: 10.1186/s12890-017-0472-9. PubMed PMID: 29058630; PubMed Central PMCID: PMC5649521
- 10 Noel JG, Ramser BJ, Cancelas JA, McCormack FX, Gardner JC. Thermal injury of the skin induces G-CSFdependent attenuation of EPO-mediated STAT signaling and erythroid differentiation arrest in mice. Exp Hematol. 2017 Dec;56:16-30. doi: 10.1016/j.exphem.2017.08.005. Epub 2017 Sep 1. PubMed PMID: 28867537.
- Nikolaidis NM, Noel JG, Pitstick LB, Gardner JC, Uehara Y, Wu H, Saito A, Lewnard KE, Liu H, White MR, Hartshorn KL, McCormack FX. Mitogenic stimulation accelerates influenza-induced mortality by increasing susceptibility of alveolar type II cells to infection. Proc Natl Acad Sci U S A. 2017 Aug 8;114(32):E6613-E6622. doi: 10.1073/pnas.1621172114. Epub 2017 Jul 24. PubMed PMID: 28739896; PubMed Central PMCID: PMC5558995.
- Rynkiewicz MJ, Wu H, Cafarella TR, Nikolaidis NM, Head JF, Seaton BA, McCormack FX. Differential Ligand Binding Specificities of the Pulmonary Collectins Are Determined by the Conformational Freedom of a Surface Loop. Biochemistry. 2017 Aug 8;56(31):4095-4105. doi: 10.1021/acs.biochem.6b01313. Epub 2017 Jul 31. PubMed PMID: 28719181.
- Feemster LC, Lyons PG, Chatterjee RS, Kidambi P, McCormack FX, Moss J, Wilson KC, Thomson CC. Summary for Clinicians: Lymphangioleiomyomatosis Diagnosis and Management Clinical Practice Guideline. Ann Am Thorac Soc. 2017 Jul;14(7):1073-1075. doi: 10.1513/AnnalsATS.201609-685CME. PubMed PMID: 28665705; PubMed Central PMCID: PMC5566288.
- 14 Han MK, Tyburczy ME, Darling TN, Kazerooni EA, Myers JL, McCormack FX, Moss J, Kwiatkowski DJ. Apparent Sporadic Lymphangioleiomyomatosis in a Man as a Result of Extreme Mosaicism for a TSC2 Mutation. Ann Am Thorac Soc. 2017 Jul;14(7):1227-1229. doi: 10.1513/AnnalsATS.201703-229LE. PubMed PMID: 28613922; PubMed Central PMCID: PMC5566294
- Liu H, Jakubzick C, Osterburg AR, Nelson RL, Gupta N, McCormack FX, Borchers MT. Dendritic Cell Trafficking and Function in Rare Lung Diseases. Am J Respir Cell Mol Biol. 2017 Oct;57(4):393-402. doi: 10.1165/rcmb.2017-0051PS. Review. PubMed PMID: 28586276; PubMed Central PMCID: PMC5650088.
- McCormack FX, Gupta N, Finlay GR, Young LR, Johnson SR, Cottin V, Wilson KC, Moss J; ATS/JRS Committee on Lymphangioleiomyomatosis. Reply: The ATS/JRS Guidelines on Lymphangioleiomyomatosis: Filling in the Gaps. Am J Respir Crit Care Med. 2017 Sep 1;196(5):660-661. doi: 10.1164/rccm.201702-0417LE. PubMed PMID: 28288285; PubMed Central PMCID: PMC5803663.
- Panos RJ. Is It Time to "Go With the (High) Flow"? Ann Am Thorac Soc. 2018 Apr;15(4):420-421. doi: 10.1513/ AnnalsATS.201801-009ED. PubMed PMID: 29923744.

DISCOVER & INNOVATE

Pulmonary, Critical Care and Sleep Medicine

PUBLICATIONS CONTINUED

- Fortis S, Sarrazin MV, Beck BF, Panos RJ, Reisinger HS. ICU Telemedicine Reduces Interhospital ICU Transfers in the Veterans Health Administration. Chest. 2018 Jul;154(1):69-76. doi: 10.1016/j.chest.2018.04.021. Epub 2018 Jun 15. PubMed PMID: 29914751.
- 19 Zafar MA, Mulhall AM, Eschenbacher W, Kaul A, Benzaquen S, Panos RJ. Manometry Optimized Positive Expiratory Pressure (MOPEP) in Excessive Dynamic Airway Collapse (EDAC). Respir Med. 2017 Oct;131:179-183. doi: 10.1016/j.rmed.2017.08.023. Epub 2017 Aug 26. PubMed PMID: 28947026.
- Zafar MA, Panos RJ, Ko J, Otten LC, Gentene A, Guido M, Clark K, Lee C, Robertson J, Alessandrini EA. Reliable adherence to a COPD care bundle mitigates system-level failures and reduces COPD readmissions: a system redesign using improvement science. BMJ Qual Saf. 2017 Nov;26(11):908-918. doi: 10.1136/bm-jqs-2017-006529. Epub 2017 Jul 21. PubMed PMID: 28733370.
- 21 The Long-Term Oxygen Treatment Trial for Chronic Obstructive Pulmonary Disease: Rationale, Design, and Lessons Learned. Yusen RD, Criner GJ, Sternberg AL, Au DH, Fuhlbrigge AL, Albert RK, Casaburi R, Stoller JK, Harrington KF, Cooper JAD Jr, Diaz P, Gay S, Kanner R, MacIntyre N, Martinez FJ, Piantadosi S, Sciurba F, Shade D, Stibolt T, Tonascia J, Wise R, Bailey WC; LOTT Research Group. Ann Am Thorac Soc. 2018 Jan;15(1):89-101. doi: 10.1513/AnnalsATS.201705-374SD.
- O'Shea AMJ, Vaughan Sarrazin M, Nassar B, Cram P, Johnson L, Bonello R, Panos RJ, Reisinger HS. Using electronic medical record notes to measure ICU telemedicine utilization. J Am Med Inform Assoc. 2017 Sep 1;24(5):969-974. doi: 10.1093/jamia/ocx029. PubMed PMID: 28379510.
- 23 Once-Daily Single-Inhaler Triple versus Dual Therapy in Patients with COPD. Lipson DA, Barnhart F, Brealey N, Brooks J, Criner GJ, Day NC, Dransfield MT, Halpin DMG, Han MK, Jones CE, Kilbride S, Lange P, Lomas DA, Martinez FJ, Singh D, Tabberer M, Wise RA, Pascoe SJ; IMPACT Investigators. N Engl J Med. 2018 May 3;378(18):1671-1680. doi: 10.1056/NEJMoa1713901.
- 24 Happle C, Lachmann N, Ackermann M, Mirenska A, Göhring G, Thomay K, Mucci A, Hetzel M, Glomb T, Suzuki T, Chalk C, Glage S, Dittrich-Breiholz O, Trapnell B, Moritz T, Hansen G. Pulmonary Transplantation of Human iPSC-derived Macrophages Ameliorates Pulmonary Alveolar Proteinosis. Am J Respir Crit Care Med. 2018 Apr 13. doi: 10.1164/rccm.201708-1562OC. [Epub ahead of print] PubMed PMID: 29652170.
- McCarthy C, Brewington JJ, Harkness B, Clancy JP, Trapnell BC. Personalised CFTR pharmacotherapeutic response testing and therapy of cystic fibrosis. Eur Respir J. 2018 Jun 7;51(6). pii: 1702457. doi: 10.1183/13993003.02457-2017. Print 2018 Jun. PubMed PMID: 29563174.

- 26 Gathungu G, Zhang Y, Tian X, Bonkowski E, Rowehl L, Krumsiek J, Nix B, Chalk C, **Trapnell B**, Zhu W, Newberry R, Denson L, Li E. Impaired granulocyte-macrophage colony-stimulating factor bioactivity accelerates surgical recurrence in ileal Crohn's disease. World J Gastroenterol. 2018 Feb 7;24(5):623-630. doi: 10.3748/ wjg.v24.i5.623. PubMed PMID: 29434451; PubMed Central PMCID: PMC5799863.
- 27 Wright SS, Trauernicht A, Bonkowski E, McCall CA, Maier EA, Bezold R, Lake K, Chalk C, Trapnell BC, Kim MO, Kugathasan S, Denson LA. Familial Association of Granulocyte-Macrophage Colony-Stimulating Factor Autoantibodies in Inflammatory Bowel Disease. J Pediatr Gastroenterol Nutr. 2018 May;66(5):767-772. doi: 10.1097/MPG.000000000001851. PubMed PMID: 29216019; PubMed Central PMCID: PMC5916026.
- 28 Aoki A, Sakagami T, Yoshizawa K, Shima K, Toyama M, Tanabe Y, Moro H, Aoki N, Watanabe S, Koya T, Hasegawa T, Morimoto K, Kurashima A, Hoshino Y, Trapnell BC, Kikuchi T. Clinical Significance of Interferon-y Neutralizing Autoantibodies Against Disseminated Nontuberculous Mycobacterial Disease. Clin Infect Dis. 2018 Apr 3;66(8):1239-1245. doi: 10.1093/cid/cix996. PubMed PMID: 29126235.
- 29 Trapnell BC, Bridges J. Does Granulocyte-Macrophage Colony-Stimulating Factor Coordinate a Hepatopulmonary Axis of Lipid Metabolism? Am J Respir Cell Mol Biol. 2017 Oct;57(4):383-385. doi: 10.1165/ rcmb.2017-0191ED. PubMed PMID: 28960104.
- 30 Sallese A, Suzuki T, McCarthy C, Bridges J, Filuta A, Arumugam P, Shima K, Ma Y, Wessendarp M, Black D, Chalk C, Carey B, **Trapnell BC**. Targeting cholesterol homeostasis in lung diseases. Sci Rep. 2017 Aug 31;7(1):10211. doi: 10.1038/s41598-017-10879-w. PubMed PMID: 28860566; PubMed Central PMCID: PMC5579240
- 31 Hetzel M, Suzuki T, Hashtchin AR, Arumugam P, Carey B, Schwabbauer M, Kuhn A, Meyer J, Schambach A, Van Der Loo J, Moritz T, Trapnell BC, Lachmann N. Function and Safety of Lentivirus-Mediated Gene Transfer for CSF2RA-Deficiency. Hum Gene Ther Methods. 2017 Dec;28(6):318-329. doi: 10.1089/hgtb.2017.092. Epub 2017 Aug 30. PubMed PMID: 28854814; PubMed Central PMCID: PMC5734162.
- Beiko T, Janech MG, Alekseyenko AV, Atkinson C, Coxson HO, Barth JL, Stephenson SE, Wilson CL, Schnapp LM, Barker A, Brantly M, Sandhaus RA, Silverman EK, Stoller JK, **Trapnell B**, Charlie S. Serum Proteins Associated with Emphysema Progression in Severe Alpha-1 Antitrypsin Deficiency. Chronic Obstr Pulm Dis. 2017 Jul 15;4(3):204-216. doi: 10.15326/jcopdf.4.3.2016.0180. PubMed PMID: 28848932; PubMed Central PMCID: PMC5556912.
- 33 Cooley J, Balestra R, Aragaki-Nakahodo AA, Caudell Stamper DN, Sriprasart T, Swank Z, Baughman RP, Benzaquen S. Safety of performing transbronchial lung cryobiopsy on hospitalized patients with interstitial lung disease. Respir Med. 2018 Jul;140:71-76. doi: 10.1016/j.rmed.2018.05.019. Epub 2018 May 25. PubMed PMID: 29957284.

- 34 Aragaki-Nakahodo AA, Baughman RP, Shipley RT, Benzaquen S. The complimentary role of transbronchial lung cryobiopsy and endobronchial ultrasound fine needle aspiration in the diagnosis of sarcoidosis. Respir Med. 2017 Oct;131:65-69. doi: 10.1016/j. rmed.2017.08.003. Epub 2017 Aug 4. PubMed PMID: 28947045.
- Zafar MA, Mulhall AM, Eschenbacher W, Kaul A, Benzaquen S, Panos RJ. Manometry Optimized Positive Expiratory Pressure (MOPEP) in Excessive Dynamic Airway Collapse (EDAC). Respir Med. 2017 Oct;131:179-183. doi: 10.1016/j.rmed.2017.08.023. Epub 2017 Aug 26. PubMed PMID: 28947026.
- 36 Benzaquen S, Aragaki-Nakahodo AA. Bronchoscopic modalities to diagnose sarcoidosis. Curr Opin Pulm Med. 2017 Sep;23(5):433-438. doi: 10.1097/ MCP.00000000000000398. Review. PubMed PMID: 28590291.
- 37 Gupta N, Lee HS, Ryu JH, Taveira-DaSilva AM, Beck GJ, Lee JC, McCarthy K, Finlay GA, Brown KK, Ruoss SJ, Avila NA, Moss J, McCormack FX; NHLBI LAM Registry Group. The NHLBI LAM Registry: Prognostic Physiologic and Radiologic Biomarkers Emerge From a 15-Year Prospective Longitudinal Analysis. Chest. 2018 Jun 22. pii: S0012-3692(18)30934-6. doi: 10.1016/j. chest.2018.06.016. [Epub ahead of print] PubMed PMID: 29940164.
- 38 Raoof S, Naidich DP, Ryu JH, Machnicki S, Patel S, Gafoor K, Franquet T, Gupta N, Girvin F. Response. Chest. 2018 Jun;153(6):1515-1516. doi: 10.1016/j. chest.2018.04.017. PubMed PMID: 29884270.
- 39 Gafoor K, Patel S, Girvin F, Gupta N, Naidich D, Machnicki S, Brown KK, Mehta A, Husta B, Ryu JH, Sarosi GA, Franquet T, Verschakelen J, Johkoh T, Travis W, Raoof S. Cavitary Lung Diseases: A Clinical-Radiologic Algorithmic Approach. Chest. 2018 Jun;153(6):1443-1465. doi: 10.1016/j.chest.2018.02.026. Epub 2018 Mar 6. Review. PubMed PMID: 29518379.
- 40 Gupta N, Johnson SR, Moss J, McCormack FX. Reply to Yanagisawa: Treatment of Pulmonary Lymphangioleiomyomatosis during Pregnancy. Am J Respir Crit Care Med. 2018 Jun 1;197(11):1507-1508. doi: 10.1164/ rccm.201801-0043LE. PubMed PMID: 29356560.
- 41 Gupta N. Primary Spontaneous Pneumothorax: Looking Beyond the Usual. Acad Emerg Med. 2018 Apr;25(4):470-472. doi: 10.1111/acem.13363. Epub 2018 Jan 15. PubMed PMID: 29265543.
- 42 Papo M, Diamond EL, Cohen-Aubart F, Emile JF, Roos-Weil D, Gupta N, Durham BH, Ozkaya N, Dogan A, Ulaner GA, Rampal R, Kahn JE, Sené T, Charlotte F, Hervier B, Besnard C, Bernard OA, Settegrana C, Droin N, Hélias-Rodzewicz Z, Amoura Z, Abdel-Wahab O, Haroche J. High prevalence of myeloid neoplasms in adults with non-Langerhans cell histiocytosis. Blood. 2017 Aug 24;130(8):1007-1013. doi: 10.1182/blood-2017-01-761718. Epub 2017 Jul 5. PubMed PMID: 28679734; PubMed Central PMCID: PMC5570678

- 43 Cooley J, Lee YCG, Gupta N. Spontaneous pneumothorax in diffuse cystic lung diseases. Curr Opin Pulm Med. 2017 Jul;23(4):323-333. doi: 10.1097/MCP.00000000000000391. Review. PubMed PMID: 28590337; PubMed Central PMCID: PMC5563542.
- 44 Liu H, Jakubzick C, Osterburg AR, Nelson RL, Gupta N, McCormack FX, Borchers MT. Dendritic Cell Trafficking and Function in Rare Lung Diseases. Am J Respir Cell Mol Biol. 2017 Oct;57(4):393-402. doi: 10.1165/rcmb.2017-0051PS. Review. PubMed PMID: 28586276; PubMed Central PMCID: PMC5650088.
- 45 McCormack FX, Gupta N, Finlay GR, Young LR, Johnson SR, Cottin V, Wilson KC, Moss J; ATS/JRS Committee on Lymphangioleiomyomatosis. Reply: The ATS/JRS Guidelines on Lymphangioleiomyomatosis: Filling in the Gaps. Am J Respir Crit Care Med. 2017 Sep 1;196(5):660-661. doi: 10.1164/rccm.201702-0417LE. PubMed PMID: 28288285; PubMed Central PMCID: PMC5803663.
- 46 Hudock KM, Clancy JP. An update on new and emerging therapies for cystic fibrosis. Expert Opin Emerg Drugs. 2017 Dec;22(4):331-346. doi: 10.1080/14728214.2017.1418324. Epub 2017 Dec 22. PubMed PMID: 29264936.
- 47 Tangpricha V, Judd S, Zughaier S, Chesdachai S, Hermes W, Grossmann R, Alvarez J, Tirouvanziam R, Joseph P, Smith E, Walker S, Ziegler T, Gaggar A, Chmiel J, Binongo J, Lee MJ. The Vitamin D for Enhancing the Immune System in Cystic Fibrosis (DISC) trial: Rationale and design of a multi-center, double-blind, placebocontrolled trial of high dose bolus administration of vitamin D3 during acute pulmonary exacerbation of cystic fibrosis. Contemporary Clin. Trials Communications. 2017; 6:39-45.
- 48 Eckman, MH, Kopras EJ, Montag-Leifling K, Kirby LP, Burns L, Indihar MV and Joseph PM. Shared Decision Making Tool for Self-Management of Home Therapies for Patients with Cystic Fibrosis. Medical Decision Making Policy and Practice 2017: Vol 2.
- 49 Ashton RW, Burkart KM, Lenz PH, Kumar S, McCallister JW. Strategies for Success in Fellowship. Chest. 2018 Jan;153(1):233-237. doi: 10.1016/j. chest.2017.11.006. PubMed PMID: 29307416.
- 50 Mesa F, Dickstein BD, Wooten VD, Chard KM. Response to Cognitive Processing Therapy in Veterans With and Without Obstructive Sleep Apnea. J Trauma Stress. 2017 Dec;30(6):646-655. doi:10.1002/jts.22245. Epub 2017 Nov 13. PubMed PMID: 29131398.
- 51 Ma W, Wang S, Zhang T, Zhang EY, Zhou L, Hu C, Yu JJ, Xu G. Activation of choline kinase drives aberrant choline metabolism in esophageal squamous cell carcinomas. J Pharm Biomed Anal. 2018 Jun 5;155:148-156. doi: 10.1016/j.jpba.2018.03.062. Epub 2018 Mar 31. PubMed PMID: 29631075.
- 52 Shao Y, Ye G, Ren S, Piao HL, Zhao X, Lu X, Wang F, Ma W, Li J, Yin P, Xia T, Xu C, Yu JJ, Sun Y, Xu G. Metabolomics and transcriptomics profiles reveal the dysregulation of the tricarboxylic acid cycle and related mechanisms in prostate cancer. Int J Cancer. 2018 Jul 15;143(2):396-407. doi: 10.1002/jjc.31313. Epub 2018 Mar 6. PubMed PMID: 29441565.

DISCOVER & INNOVATE

Pulmonary, Critical Care and Sleep Medicine

PUBLICATIONS CONTINUED

- 53 Li L, Wang L, Li J, Fan Z, Yang L, Zhang Z, Zhang C, Yue D, Qin G, Zhang T, Li F, Chen X, Ping Y, Wang D, Gao Q, He Q, Huang L, Li H, Huang J, Zhao X, Xue W, Sun Z, Lu J, Yu JJ, Zhao J, Zhang B, Zhang Y. Metformin-Induced Reduction of CD39 and CD73 Blocks Myeloid-Derived Suppressor Cell Activity in Patients with Ovarian Cancer. Cancer Res. 2018 Apr 1;78(7):1779-1791. doi: 10.1158/0008-5472.CAN-17-2460. Epub 2018 Jan 26. PubMed PMID: 29374065; PubMed Central PMCID: PMC5882589.
- 54 Lee G, Zheng Y, Cho S, Jang C, England C, Dempsey JM, Yu Y, Liu X, He L, Cavaliere PM, Chavez A, Zhang E, Isik M, Couvillon A, Dephoure NE, Blackwell TK, Yu JJ, Rabinowitz JD, Cantley LC, Blenis J. Post-transcriptional Regulation of De Novo Lipogenesis by mTORC1-S6K1-SRPK2 Signaling. Cell. 2017 Dec 14;171(7):1545-1558.e18. doi: 10.1016/j.cell.2017.10.037. Epub 2017 Nov 16. PubMed PMID: 29153836; PubMed Central PMCID: PMC5920692.
- 55 Berman AY, Manna S, Schwartz NS, Katz YE, Sun Y, Behrmann CA, Yu JJ, Plas DR, Alayev A, Holz MK. ERRα regulates the growth of triple-negative breast cancer cells via S6K1-dependent mechanism. Signal Transduct Target Ther. 2017;2. pii: e17035. doi: 10.1038/sigtrans.2017.35. Epub 2017 Aug 25. PubMed PMID: 28890840; PubMed Central PMCID: PMC5589335.
- Yamin Qiao, Chaoqi Zhang, Anqi Li, Dan Wang, Zhenzhen Luo, Yu Ping, Bin Zhou, Shasha Liu, Hong Li, Dongli Yue, Zhen Zhang, Xinfeng Chen, Zhibo Shen, Jingyao Lian, Yanjun Li, Shumin Wang, Feng Li, Lan Huang, Liping Wang, Bin Zhang, Jane J. Yu, Zhihai Qin and Yi Zhang. IL6 derived from cancer-associated fibroblasts promotes chemoresistance via CXCR7 in esophageal squamous cell carcinoma. Oncogene 2017:1-11
- 57 Adi Berman, Subrata Manna, Naomi Schwartz, Yardena Katz, Yang Sun, Catherine Behrmann, **Jane Yu**, Davis Plas, Anya Alayev, and Marina Holz. ERRα regulates the growth of triple-negative breast cancer cells via S6K1-dependent mechanism.Signal Transduction and Targeted Therapy. 2017;2:17035.
- 58 Ling Tang, Jun Zeng, Pengyu Geng, Chengnan Fang, Yang Wang, Mingju Sun, Changsong Wang, Jiao Wang, Peiyuan Yin, Chunxiu Hu, Lei Guo, Jane J. Yu, Peng Gao, Enyou Li, Zhengping Zhuang, Guowang Xu, Yang Liu. Global metabolic profiling identifies a pivotal role of proline and hydroxyproline metabolism in supporting hypoxic response in hepatocellular carcinoma. Clin Cancer Res. 2018 Jan; 15:474-485
- Li C, Liu X, Liu Y, Zhang E, Medepalli K, Masuda K, Li N, Wikenheiser-Brokamp KA, Osterburg A, Borchers MT, Kopras EJ, Plas DR, Sun J, Franz DN, Capal JK, Mays M, Sun Y, Kwiatkowski DJ, Alayev A, Holz MK, Krueger DA, Siroky BJ, Yu JJ. Tuberin Regulates Prostaglandin Receptor-Mediated Viability, via Rheb, in mTORC1-Hyperactive Cells. Mol Cancer Res. 2017 Oct;15(10):1318-1330. doi: 10.1158/1541-7786.MCR-17-0077. Epub 2017 Jul 14. PubMed PMID: 28710231.

- 60 Zafar MA, Mulhall AM, Eschenbacher W, Kaul A, Benzaquen S, Panos RJ. Manometry Optimized Positive Expiratory Pressure (MOPEP) in Excessive Dynamic Airway Collapse (EDAC). Respir Med. 2017 Oct;131:179-183. doi: 10.1016/j.rmed.2017.08.023. Epub 2017 Aug 26. PubMed PMID: 28947026.
- Zafar MA, Panos RJ, Ko J, Otten LC, Gentene A, Guido M, Clark K, Lee C, Robertson J, Alessandrini EA. Reliable adherence to a COPD care bundle mitigates system-level failures and reduces COPD readmissions: a system redesign using improvement science. BMJ Qual Saf. 2017 Nov;26(11):908-918. doi: 10.1136/bmjqs-2017-006529. Epub 2017 Jul 21. PubMed PMID: 28733370.



Modeling HIV in the Brain

The power of research motivates Mohammed Ali Rai, MD, PhD, toward uncharted science

conference to educate Pakistani parliamentarians. Currently,

Rai is studying HIV infection

patients who are virologically

suppressed, and the mecha-

nisms behind this phenomenon remain a mystery.

of the brain. HIV causes

neurocognitive decline in

While in medical school in Pakistan, Mohammed Ali Rai, MD, PhD, says that going beyond traditional texts and reading about cutting-edge research unraveled the "true meaning of medicine." Spending days in the clinical wards, he relished his weekends and summer breaks in the research lab, publishing molecular and phylogenetic peer-reviewed publications about HIV and HPV.

"The true power of medicine, I soon realized, comes from the bench-to-bedside approach, where research is blended with perfection to clinical care," Rai says.

Rai's belief in the importance of research was only strengthened when he rotated through the Infectious Disease Service at the NIH Clinical Center and while getting his formal education in research as a DPhil student at the University of Oxford.

"For me, medicine has always been more than treating the patient's ailment," Rai says. "The disease might seem like a single entity, but in essence, it is an intricate web, with multiple facets and features. Without research, medicine cannot exist and progress."

Rai has already seen the impact of his work—he was part of the research team that conducted

the initial studies about the spread "My immediate goal is to of HIV in Pakistan. The team generate a model for HIV worked on two fronts: in the lab infection in the brain," Rai says. to clarify the molecular mecha-"It is a daunting task but with an outstanding, world-class faculty nisms and phylogenetics leading and research environment, I think to the spread of HIV; and from I should be able to make some the social perspective, writing articles for mainstream newspaproductive inroads." • pers and being part of a UNAIDS



"The disease might seem like a single entity, but in essence, it is an intricate web, with multiple facets and features. Without research, medicine cannot exist and progress."

Going Further for Patients

Yufei Dai, MD, wants to reduce diabetes risk for patients using statins

Fellow Yufei Dai, MD, was attracted to research for one reason: to become a better clinician.

"As a physician, it's not uncommon to see a lot of patients with presentations, treatment responses and other things that cannot be totally explained by underlying mechanisms, to the best of our knowledge," Dai says. "If I'm trained in research techniques, I can design the questions to be answered."

Dai grew up in China and attended medical school there before coming to the United States for a residency at Howard University Hospital in Washington, D.C. Having decided to pursue endocrinology, Dai was attracted to the training and research opportunities offered at the University of Cincinnati. Dai became a fellow under the guidance of Shailendra Patel, MD, PhD, who is director of the Division of Endocrinology, Diabetes and Metabolism. Now, Dai is working with Patel to study the mechanism behind the increased diabetes risk associated with taking statins for high cholesterol.

"Statins are very important medications because studies show that they can reduce the mortality rate in patients with cardiovascular disease. But statins increase the risk of diabetes, which we don't want to happen," Dai says. "Our goal would be to prevent cardiovascular disease while also reducing the risk for diabetes."

Annual Research Report 2018

Dai will examine these questions via mouse models that he is working to develop with Patel. Dai spends his time with his family when he is not in the lab and is excited about the potential

to change patients' lives with what he learns through his research.

"Research allows me to go one step further for patients," Dai says. ●



Annual Research Symposium

The 2018 Seventh Annual DOIM Research Symposium was held on Friday, April 13, 2018 in the CARE/Crawley Atrium, with a theme of "Planning for the Future of Research, Discovery and Innovation." This year's symposium was held in collaboration with the University of Cincinnati's Research + Innovation Week.

In addition to the Trainee Poster Competition and Trainee Grand Rounds (*see story on page 117*), a Medical Image Competition was added to the day's events (*see story on page 118*).

Faculty support for the trainee poster competition was overwhelming, with 42 faculty volunteering to judge the 41 trainee posters. The keynote speaker gave a stimulating lecture titled "HPV and the epidemic of oropharyngeal cancer," and led an interactive morning roundtable discussion.

"The Research Symposium is one of the venues provided on an annual basis to assist Internal Medicine in creating an environment that encourages, stimulates and promotes research and researchers," says Carl Fichtenbaum, MD, Associate Chair for Translational Research in the department and professor of infectious diseases. •









Annual Research Syposium: Trainee Poster Competition

We recognize the efforts of the trainees and their mentors in putting together the excellent research poster presentations and thank the 42 faculty who served as judges. The faculty judges are integral to the success



WINNING PRESENTATIONS:

Basic Research Awards:

- First place (\$500) Hannah Newton, BS Mentor: Laura Conforti, PhD, Nephrology, Kidney CARE Program "Selective Knockdown of A2AR in CD8+ T Cells Using CD8-targeting Nanoliposomes"
- Second place (\$250)
 Sihame Amlal, UC Undergraduate
 PreMed Student
 Mentor: Hassane Amlal, PhD,
 Nephrology, Kidney CARE Program
 "The Development of Hyperglycemia
 Correlates with the Stimulation
 of Ammoniagenesis. An Early
 Contributing Factor to Renal
 Hypertrophy in Diabetes Mellitus"

Clinical Research Awards:

- First place (\$500)
 Eejung Kim, MD, PhD
 Mentor: Trisha Wise-Draper, MD,
 PhD, Hematology Oncology
 "Gene Expression Signature
 after One Dose of Neoadjuvant
 Pembrolizumab Associated with
 Tumor Response in Head and Neck
 Squamous Cell Carcinoma (HNSCC)"
- •Second place (tied) (\$250) Malik Khurram Khan, MD Mentor: Frank McCormack, MD, Pulmonary, Critical Care and Sleep Medicine

"Reducing Lab Testing in Medical ICU through System Redesign using Improvement Science: Project SMART"

•Second place (tied) (\$250) Masaaki Yamada, MD Mentor: Silvi Shah, MD, Nephrology, Kidney CARE Program "Impact of Elderly Donor Obesity on Long-Term Outcomes in Renal Transplant Recipients"

Clinical Case Report Awards:

- First place (\$500) Anis Rehman, MD Mentor: Mercedes Falciglia, MD, Endocrinology, Diabetes and Metabolism "Definitive Treatment of a
- Complicated Case of Amiodarone Induced Thyrotoxicosis"
 Second place (\$250)
- Hala Mualla, MD Mentor: Shailendra Patel, DPhil, Endocrinology, Diabetes and Metabolism
- "A Case of Reversible Adrenal Suppression Induced by Fluconazole in an HIV Infected Patient"

Annual Research Syposium: Medical Image Competition and Gallery

In addition to the Trainee Poster competition and Trainee Grand Rounds, a Medical Image competition was added to the day's events to encourage interdepartmental collaboration and enlarge research perspectives. Forty five images from 10 different departments of the University were submitted. The panel of judges selected 22 images for display in the gallery. One hundred fifty-seven ballots were cast in the People's Choice category. •









Forty five images from 10 different departments of the University were submitted.



J-Club Alums Graduate with Grants—and Growing Careers

Program offers support to junior faculty pursuing research

As a young faculty member, Carl J. Fichtenbaum, MD, now a professor in the Division of Infectious Diseases, struggled to find his footing as a researcher.

"How do you learn the tricks of your trade? How do you become skilled at something?" Fichtenbaum says. "Typically you have a mentor, but often your mentors are pretty busy-so how do you get some additional help and training?"

Fichtenbaum, associate chair for translational research for the Department of Internal Medicine, eventually hit his stride but admits that young researchers today face different challenges.

"I wanted to be a researcher. I made lots of mistakes, like many people do, but the world is far

when I was a young faculty member," Fichtenbaum says. "The chances of a new faculty member getting a research grant and getting a career off the ground are lower. We have fewer full-time faculty becoming researchers. I wanted to make sure we put something in place to help junior faculty realize their dreams."

Enter J-Club, a Department of Internal Medicine initiative started by Fichtenbaum and Kevin Haworth, PhD, associate professor in the Division of Cardiovascular Health and Disease, in 2016. The mission of the J-Club is to provide a supportive academic, professional and personal environment

to foster the development of junior faculty interested in a research career.

The club provides opportunities to create a receptive environment for junior researchers to support one another and receive support from trusted senior faculty; offers a platform to present ideas, studies, results and grant submissions; and assists junior faculty in obtaining funding to further their careers. Eight junior faculty members are currently taking part in J-Club.

Fichtenbaum hopes to continue to grow J-Club in the

(continues next page)



(continued from previous page)

future, with every division in the department represented among its members—who can then pay it forward themselves.

"We are building the next generation of researchers," says Fichtenbaum, "a cadre of people who are creating new knowledge and can then move on and encourage others."

Left to Right: Rajat Madan, Michael Tranter, Diego Perez-Tilve, Deeptankar DeMazumder, Eric Smith, Silvi Shah, Khurram Bari, Kavitha Subramanian Vignesh, Ashley Jenkins, Carl Fichtenbaum



J-CLUB SUCCESS STORIES



Rajat Madan, MD, PhD, says J-Club was instrumental in helping him get funding for his research. "I had to present my project in a 10-minute talk to outside reviewers, and the feedback that I received from the J-Club members prior to presentation was very helpful," says Madan, an assistant professor in the Division of Infectious Diseases. "I was successful in getting that grant." Madan received an award for \$50,000 from the CCHMC Digestive Health Center and the Cincinnati Children's Research Foundation.



Senu Apewokin, MD, another J-Club alumnus, agrees that having an outlet to work through the complexities of research and funding has helped him grow in his career. "The prospect of having a dozen minds formulating strategies to surmount the difficulties encountered in the execution of a research project will be of great appeal to any researcher," says Apewokin, an assistant professor in the Division of Infectious Diseases. "The J-Club provided such a platform." Apewokin was awarded the CT2 Research Scholar Career Development Award from the Center for Clinical & Translational Science and Training to study *Clostridium difficile*.



Moises Huaman, MD, says the support he has received from colleagues through J-Club, both junior and senior, has been invaluable. "We work well as group, and we are always happy to help and collaborate," says Huaman, an assistant professor in the Division of Infectious Diseases. "We're very interested, as a group, in meaningful and impactful research that might contribute to science and patient care." Huaman has received the KL2 Research Scholar Career Development Award from the National Institutes of Health for his work on tuberculosis and cardiovascular disease. ●

Office of the Chair



Robert Baughman, MDProfessor
Office of the Chair

Our group has a registry to follow patients with advanced sarcoidosis. We are part of the Foundation for Sarcoidosis Research Clinical Studies Network, an eight center group focused on sarcoidosis.

Collaborators: Elyse Lower, MD

Keywords: Sarcoidosis; Pulmonary hypertension; Pulmonary fibrosis

- 1 Zhou Y, Lower EE, LI HP, Costea A, Attari M, Baughman RP. Cardiac sarcoidosis: the impact of age and implanted devices on survival. Chest 2017; 151(1): 139-148.
- Zhou Y, Lower EE, Li H, Farhey Y, Baughman RP. Clinical characteristics of patients with bone sarcoidosis. Semin Arthritis Rheum 2017;47: 143-148.
- 3 Sriprasart T, Aragaki A, Baughman R, Wikenheiser-Brokamp K, Khanna G, Tanase D, Kirschner M, Benzaquen S. A Single US Center Experience of Transbronchial Lung Cryobiopsy for Diagnosing Interstitial Lung Disease With a 2-Scope Technique. J Bronchology Interv Pulmonol 2017; 24(2):131-135.
- 4 Monast CS, Li K, Judson MA, Baughman, R.P., Wadman, E., Watt, R., Silkoff, P.E., Barnathan, E.S., Brodmerkel, C. Sarcoidosis extent relates to molecular variability. Clin Exp Immunol 2017; 188(3):444-454.
- 5 Uzunhan Y, Nunes H, Jeny F, Lacroix, M., Brun, S.; Brillet, P.Y., Martinod, E., Carette, M.F.; Bouvry, D., Charlier, C., Lanternier, F., Planes, C., Tazi, A., Lortholary, O., Baughman, R.P., Valeyre, D. Chronic pulmonary aspergillosis complicating sarcoidosis. Eur Respir J 2017; 49(6) :1602396-2016.
- 6 Baughman RP, Sweiss N, Keijsers R et al. Repository corticotropin for Chronic Pulmonary Sarcoidosis. Lung 2017;195:313-322.
- 7 Lower EE, Khan S, Kennedy D, Baughman RP. Discordance of the estrogen receptor and HER-2/neu in breast cancer from primary lesion to first and second metastatic site. Breast Cancer Targets and Therapy 2017; 9: 1-6.
- 8 Aragaki-Nakahodo AA, Baughman RP, Shipley RT, Benzaquen S. The complimentary role of transbronchial lung cryobiopsy and endobronchial ultrasound fine needle aspiration in the diagnosis of sarcoidosis. Respir Med 2017:131:65-69.
- 9 Kirkil G, Lower EE, **Baughman RP**. Predictors of mortality in pulmonary sarcoidosis Chest 2018;153:105-113.
- Pirozzi CS, Mendoza DL, Xu Y, Zhang Y, Scholand MB, Baughman RP. Short-Term Particulate Air Pollution Exposure is Associated with Increased Severity of Respiratory and Quality of Life Symptoms in Patients with Fibrotic Sarcoidosis. Int J Environ Res Public Health 2018; 15(6):ijerph15061077.
- Baughman RP, Shlobin OA, Wells AU et al. Clinical features of sarcoidosis associated pulmonary hypertension: Results of a multi-national registry. Respir Med 2018; 139:72-78. doi: 10.1016/j.rmed.2018.04.015. Epub;%2018 May 5.:72-78

- 12 Bickett AN, Lower EE, **Baughman RP**. Sarcoidosis Diagnostic Score: A Systematic Evaluation to Enhance the Diagnosis of Sarcoidosis. Chest 2018;(18):10.
- 13 Cooley J, Balestra R, Aragaki-Nakahodo AA Caudell, Stamper DN, Sriprasart T, Swank Z, Baughman RP, Benzaquen S. Safety of performing transbronchial lung cryobiopsy on hospitalized patients with interstitial lung disease. Respir Med 2018; 140:71-76. doi: 10.1016/j.rmed.2018.05.019. Epub;%2018 May 25.:71-76
- 14 Baughman RP, Papanikolaou I. Current concepts regarding calcium metabolism and bone health in sarcoidosis. Curr Opin Pulm Med 2017;10.
- 15 Shlobin OA, Baughman RP. Sarcoidosis-Associated Pulmonary Hypertension. Semin Respir Crit Care Med 2017; 38(4):450-462.
- 16 Baughman RP, Lower EE. Measuring sarcoidosis around the world: Using the same ruler. Rev Port Pneumol (2006) 2017; 23(5):247-248.
- 17 Irwin RS, Manaker S, Metersky ML, Baughman RP, Otulana T, Weinberger SE, Sussman AJ, McGrath NA. Higher Priced Older Pharmaceuticals: How Should We Respond? Chest 2018; 153:23-33.
- 18 Culver DA, Baughman RP. It's time to evolve from Scadding: phenotyping sarcoidosis. Eur Respir J 2018;51:51-1-2018.
- 19 Sauer WH, Stern BJ, Baughman RP, Culver DA, Royal W. High-Risk Sarcoidosis. Current Concepts and Research Imperatives. Ann Am Thorac Soc 2017;14:S437-S444.
- 20 Baughman RP, Shlobin OA. Treatment of sarcoidosisassociated pulmonary hypertension: so close, and yet so far. Eur Respir J 2017;%19;50:50-4-2017.
- 21 Baughman RP, Lower EE. Steroids for sarcoidosis: How much and for how long? Respir Med 2017;10.
- 22 James WE, Baughman R. Treatment of sarcoidosis: grading the evidence. Expert Rev Clin Pharmacol 2018;1-11.
- 23 Spagnolo P, Rossi G, Trisolini R et al. Pulmonary sarcoidosis. Lancet Respir Med 2018; 6(5):389-402.
- 24 Baughman RP, Judson MA, Wells AU. The indications for the treatment of sarcoidosis: Wells law. Sarcoidosis Vasc Diffuse Lung Dis 2017; 34:280-282.
- 25 Baughman RP, Seiden A, Lower EE. Sino-nasal sarcoidosis. In: Bernstein JA, editor. Rhinitis and Related Upper Respiratory Conditions. New York: Springer, 2018: 137-152.
- 26 Baughman RP, Lower EE. Sarcoidosis associated pulmonary hypertension. In Baughman RP, Carbone RG, Nathan SD, editors. Pulmonary hypertension and interstitial lung disease, second edition. New York, Springer 2017: 129-144.

MENTOR & SUPPORT

Research Governance Committee (RGC) Academic Research Services (ARS) Retrovirology Reference Laboratory (RRL)

Research Governance Committee



Front (left to right): Christy Holland, Yolanda Wess, Suzanne Morris, Elizabeth Kopras, Hassane Amlal, Rajat Madan, Carl Fichtenbaum **Back** (I to r): Eric Smith, Diego Perez-Tilve, Peter Clayton, Sakthivel Sadayappan, Mark Eckman Not pictured: Bassam Abu Jawdeh, Rita Alloway, Richard Becker, Vladimir Bogdanov, Melanie Cushion, Emily Dobbs, Alison Kastl, Marat Khodoun, Lisa Larkin, Dennis McGraw, Kelly Niederhausen, Gregory Rouan, Jack Rubinstein, Manoocher Soleimani, Daniel Schauer, Arnold Schwartz, George Smulian, Dylan Steen, Kavitha Subramanian Vignesh, Jason Winnick, Trisha Wise-Draper, Bruce Yacyshyn

Academic Research Services

Left to right: Emily Dobbs, Eric Smith, Yolanda Wess, Angela Duke



Retrovirology Reference Laboratory

Left to right: Josette Robinson-Eaton, Molly Leibel, Joshua Agee





Active Awards June 2018 Department of Internal Medicine

DIVISION	PI	AWARD	PROJECT PERIOD	ļ	AWARD AMOUNT *	URRENT ERIOD †
ADMIN	Baughman	1012755 / 1011957-VUMC 42525 1R01HL117074-03	7/1/17 - 6/30/18	\$	111,840	\$ 111,840
ADMIN	Baughman	1011898 / Fdn for Sarcoidosis Res/FSR-CSN	4/1/15 - 8/31/18	\$	90,000	\$ 30,000
CARD	Becker	1014066 / 1012566 / 1011829 / CCHMC xxxxxx Sub AHA 15SFRN241100000 SHIP AHOY Project	4/1/2015 - 3/31/19	\$	449,658	\$ 174,592
CARD	Becker	1012562 / 1011862-DUKE sub 5U54HL112307 Project 2	5/1/16 - 4/30/19	\$	184,728	\$ 61,576
CARD	Becker	1014073 / 1012488 / 1012247 - Duke sub 2R01 HL065222-14A1-Antithrombotic Aptamers and Antidotes	9/1/15 - 3/31/20	\$	44,391	\$ 7,078
CARD	DeMazumder	1013213 / Autonomic Remodeling and Modulation Therapy in Heart Failure and Sudden Death	2/1/17 - 1/31/20	\$	747,000	\$ 249,016
CARD	DeMazumder	1014069 / Critical Health Assessment & Outcomes Study/Score during sleep (CHAOS-sleep)	4/2/18 - 4/1/19	\$	150,000	\$ 150,000
CARD	DeMazumder	1014069 / Critical Health Assessment & Outcomes Study/ Score during Sleep (CHAOS-sleep): a novel strategy for developing the personal- ized polysomnography-based mortality risk scoring system	4/2/18 - 3/31/19	\$	240,533	\$ 240,533
CARD	Haworth	1012816 / Ultrasound-mediated oxygen scavenging for inhibition of reperfusion injury	8/1/16 - 6/30/21	\$	630,964	\$ 155,531
CARD	Holland	1011436/2R01NS047603-9- Ultrasound Assisted Thrombolysis	8/15/14 - 7/31/19	\$	2,764,157	\$ 631,942
CARD	Holland	1012925 / NS047603-11S1- Mercado Diversity Supplement	8/1/16 - 7/31/19	\$	172,514	\$ 86,257
CARD	Holland	1014086 / Echogenic Targeted Liposomes: Transfectin/Drug Delivery	4/15/17 - 3/31/21	\$	1,420,596	\$ 285,512
CARD	Holland	1013888 / Chronic Thrombus ablation with histotripsy and thrombolytics	12/15/17 - 11/30/22	\$	1,057,183	\$ 220,899
CARD	Lin	1014166 / Critical Health Assessment & Outcomes Study for predicting acute sleep- disordered breathing (CHAOS SBD)	4/2/18 - 4/1/19	\$	75,000	\$ 75,000
CARD	McNamara	1013507 / Cross-bridging the Gap: Using the N-terminus of Cardiac Myosin Binding Protein-C to Restore Cardiac Function	7/1/17 - 6/30/19	\$	106,532	\$ 52,216

^{*} NOA Project Period Award Amount † NOA Current Budget Period

DIVISION	PI	AWARD	PROJECT PERIOD	F	AWARD MOUNT *	URRENT ERIOD †
CARD	Owens	1011730/4R00HL116786-03	3/15/13 - 8/31/18	\$	735,572	\$ 241,397
CARD	Owens	1014105 / R01 The role of prostease activated receptor 2 in atherosclerosis	4/1/18 - 3/31/23	\$	2,004,383	\$ 399,792
CARD	Rubinstein	1011578/R01ES024744 Puga	10/11/14 - 4/30/20	\$	634,385	\$ 101,482
CARD	Rubinstein	1013966 / Endocrine Distruptors and Heart Heath (Wang)	2/1/18 - 1/31/23	\$	148,906	\$ 29,853
CARD	Rubinstein	1013168 / TRPV2agonism for Improved Cardiac Function in Patients with Single Ventricle Physiology	1/1/17-12/31/18	\$	125,400	\$ 77,000
CARD	Sadayappan	1012990 / Umass Sub R01 AR067279- Sketal myosin- binding protein C	8/15/16 - 6/30/18	\$	16,337	\$ 16,338
CARD	Sadayappan	1013068 / Molecular mechanism of hypertrophic cardiomyopathy in populations of South Asians descendants	8/15/16 - 12/31/19	\$	1,356,218	\$ 420,327
CARD	Sadayappan	1013101 / Cardiac Myosin Binding Protein-C: Structure and Function	12/1/16 - 2/28/20	\$	1,513,006	\$ 404,073
CARD	Sadayappan	1013647 / T32 Jennifer Schwanekamp	7/3/17 - 7/2/18	\$	47,484	\$ 47,484
CARD	Tranter	1012547 / Investigation of Human Antigen R (HuR) as a Novel Mediator of Cardiac Hypertrophy	7/1/16 - 3/31/21	\$	1,777,500	\$ 355,500
CARD	Viswanathan	1013476 / Unfolded Protein Response and ER-Stress in Hypertrophic Cardiomyopathy	7/1/17 - 6/30/19	\$	104,060	\$ 51,844
DIG	Bari	1012802 / A Pilot Study to Evaluate the Safety and Efficacy of Budesonide as an Alternative to Prednisone for Liver Transplant Immune Suppression	7/1/16 - 6/30/18	\$	10,000	\$ 10,000
DIG	Blackard	1011103 / 1010456 - R01 GM105414	5/2/13 - 4/30/18	\$	1,496,850	\$ 299,434
DIG	Sherman	1014220 / 3 R13Al071925- 08S1	5/10/18 - 8/31/18	\$	25,000	\$ 25,000
DIG	Sherman	1012223-Hepatitis E in HIV-Infected Patients	9/23/15 - 8/31/20	\$	1,374,995	\$ 274,999
DIG	Sherman	1014224 / 1012602 / 1012513-FIU 800005519- 01UG/DA040381	8/1/15 - 5/31/20	\$	1,065,268	\$ 161,007
DIG	Sherman	1012450-HIV Antiretroviral Therapy and Hepatic Injury	2/15/16 - 1/31/21	\$	1,849,870	\$ 500,044
DIG	Sherman	1012724/ The Prioritize study: PCORI	3/1/16 - 2/28/21	\$	258,209	\$ 57,402

^{*} NOA Project Period Award Amount † NOA Current Budget Period

DIVISION	PI	AWARD	PROJECT PERIOD	ļ	AWARD AMOUNT *	URRENT PERIOD †
DIG	Sherman	1013343/ Timing of Treatment for Chronic Hepatitis C Infection in Patients with End Stage Renal Disease Awaiting Trans	4/15/17 - 4/14/19	\$	96,149	\$ 96,149
DIG	Sherman	1014082 / The Cost Effective- ness of Screening for Chronic Hepatitis C Infection in the United States: An Update for 2018	4/1/18 - 9/30/18	\$	30,000	\$ 30,000
DIG	Yacyshyn	TBD /Study of a Prospective Adult Research Cohort with Inflammatory Bowel Disease (SPARC IBD)	3/1/18 - 2/28/20	\$	256,060	\$ 126,755
DIG	Yacyshyn, Bruce	1013697 / 1013479 / Gene discoveries in subjects with crohn's disease of african descent	9/1/16 - 7/31/21	\$	30,000	\$ 4,089
DIG	Yacyshyn, Bruce	1013317 / Comparative effectiveness of specific carbohydrate and mediterra- nean diets to induce remission in patients with crohns disease	3/20/17 - 7/31/19	\$	25,800	\$ 8,600
ENDO	Cohen	1013659 (Yr 6) /1012844 (Yr 5) /1012028 (Yr 4) /1011388 (Yr 3) /1010749 (Yr 2) / 1010368 (Yr 1) - GRADE	1/1/12 - 7/31/20	\$	2,054,669	\$ 419,321
ENDO	Cohen	1012554 / GWU GRADE sub R01DK104845	9/1/15 - 3/31/20	\$	221,585	\$ 44,297
ENDO	Falciglia	1012315/1011348 - Falciglia Sub University of Virginia SHINE	8/1/14 - 7/31/18	\$	8,000	\$ 2,000
ENDO	Perez-Tilve	1013151-Novo Nordisk	1/1/18 - 12/31/18	\$	1,200,000	\$ 1,200,000
ENDO	Perez-Tilve	1013205 / CohBar agreement 2018	1/1/18 - 12/31/18	\$	383,919	\$ 383,919
ENDO	Winnick	1013196 / Effect of liver glycogen content on hypoglycemic counterregula- tion	9/1/16 - 5/31/21	\$	1,806,944	\$ 336,465
GENMED	Martin	1013209 / Determining the optimal treatment strategy for patients who have chronic migraine with medication overuse	5/1/16 - 4/30/21	\$	212,364	\$ 41,721
GENMED	Schauer	1010970-Impact of Bariatric Surgery on Cancer Incidence Patients	3/1/14 - 2/28/19	\$	1,998,718	\$ 629,199

^{*} NOA Project Period Award Amount † NOA Current Budget Period

DIVISION	PI	AWARD	PROJECT PERIOD	ļ	AWARD AMOUNT *	URRENT ERIOD†
HEMONC	Bogdanov	1012102-1011805 - 1 R01 CA190717-01Alternatively Spliced Tissue Factor and Pathobiology of Pancreatic Cancer	4/9/15 - 3/31/20	\$	1,396,170	\$ 286,441
HEMONC	Bogdanov	1013415 / Disrupting tissue factor beta1 integrin axis in pancreatic cancer	7/1/17 - 6/30/19	\$	300,000	\$ 150,000
HEMONC	Dong	1006682 - NSF sub	09/01/08 - 8/31/18	\$	1,200,000	\$ 61,767
HEMONC	Elnakat	1013541 / Synergistic interactions of CC90009 with rapalogs in pancreatic neuroendocrin tumors	7/1/17 - 6/30/18	\$	41,470	\$ 41,470
HEMONC	Morris	1011153 / SWOG Purchase Service Agreement	6/9/14 - 6/30/20	\$	415,654	\$ 122,821
HEMONC	Palascak	1014197 / 1013325 / 1012909 / 1012312/ 1011659 / 1010330 / 1011222/ 1011659-HFM/CDC	6/1/18 - 5/31/19	\$	15,000	\$ 15,000
HEMONC	Palascak	1014171 / 1012610 / 1011826 /1009394 / 1011157 / 1010442-HFM	6/1/18 - 5/31/19	\$	71,817	\$ 71,817
HEMONC	Palascak	1013386 / 1012611 / 1011915 / 1011317-Cascade Home Svc	6/1/18 - 5/31/19	\$	10,000	\$ 10,000
HEMONC	Palascak	1013387 / 1012612 / 1011917 / HFM Cascade Pilot Prog	6/1/18 - 5/31/19	\$	70,000	\$ 70,000
HEMONC	Palascak	1013833 / CDC17-18-HTC434	9/30/17 - 9/29/18	\$	19,300	\$ 19,300
HEMONC	QI	1012136- Intravenous Enzyme Replacement Therapy for CNS Disorders	8/31/15 - 8/30/18	\$	447,075	\$ 196,625
HEMONC	Qi	1013813 / Biotherapy of brain tumors by radioiodinated SapC- DOPS nanovesicles	9/18/17 - 12/17/18	\$	91,990	\$ 91,990
HEMONC	Qi	1013922 / MTTI Inc. award	12/22/17 - 6/30/18	\$	74,521	\$ 74,521
HEMONC	Sasaki	1011482-1 R01NS089815-01	9/30/14 - 8/31/19	\$	1,670,215	\$ 337,450
HEMONC	Sasaki	1012868 / Synthetic Lethal Combination of KRP203/ Fingolimod with PI3K signaling for glioblastoma multiforme death by catastrophic vacuolization	9/1/16 - 8/31/18	\$	448,208	\$ 197,104
HEMONC	Scaglioni	1014231 / Phase 2 trial of the fatty acid synthase (FASN) inhibitor TVB-2640 for advanced KRAS mutant non-small cell lung cancer (NSCLC)	3/1/18 - 2/28/21	\$	72,138	\$ 24,046
HEMONC	Wise-Draper	1013562 / CA160714P1: Ionic Mechanisms of Resistance to Immunotherapy in Head and Neck Cancer	7/1/17 - 6/30/20	\$	533,631	\$ 173,922

^{*} NOA Project Period Award Amount † NOA Current Budget Period

DIVISION	PI	AWARD	PROJECT PERIOD	AWARD MOUNT *	URRENT ERIOD†
IMM	Bernstein, D	1012869 / 1012019/1005596/ 1010751/1011196-R01 OH 008795-04-06	9/1/06 - 8/31/18	\$ 1,642,007	\$ 360,717
IMM	Bernstein, D	1013569 / 1012740 / 1011860 / 1009656 / 1010499 / 1011351-T32 Al060515-09-11	9/1/04 -8/31/19	\$ 1,361,995	\$ 288,163
IMM	Bernstein, J	1014057 / Health Effects of CREON2000 in Asthmatic Children	8/1/17 - 7/31/18	\$ 18,486	\$ 18,486
IMM	Finkelman	1011228 - 1 R01 Al113162-01	7/15/14 - 6/30/18	\$ 1,334,589	\$ 332,784
IMM	Finkelman	1012921 / Administrative Supplement to 5R01Al113162	8/22/16 - 6/30/18	\$ 100,000	\$ 100,000
IMM	Finkelman	1013755 / 1013344 / IL-9 producing Mast Cell Precur- sors and Food Allergy	9/30/17 - 9/29/18	\$ 11,864	\$ 11,864
IMM	Finkelman	1013239 / Wimpy antibody isotypes protect against antibody-mediated disease	1/25/17 - 12/31/21	\$ 1,833,210	\$ 365,344
IMM	Finkelman	1013811/ R01 supplement	7/1/17 - 6/30/18	\$ 151,080	\$ 151,080
IMM	Ridgway	1013443 /1012836 / 1011903/1011320-UC Davis/ dnTGF Beta RII Mice and PBC-COMPETITIVE RENEWAL	8/11/14 - 6/30/18	\$ 916,511	\$ 228,411
IMM	Ridgway	1014172 / 1013504 / 1012808 / Mechanistic and Therapeutic Role of the CD137-CD137L	7/21/16 - 5/31/21	\$ 1,301,359	\$ 233,946
IMM	Shao	1013143 / A critical role of TAM receptors in autoimmune nephritis	9/1/16 - 11/30/18	\$ 218,710	\$ 129,319
IMM	Shao	1014144 / Kymera Project	4/16/18 - 8/21/18	\$ 13,977	\$ 13,977
INF	Cushion	1013710 / 1012856 / Development of a new system for scaled up culture and propagation of Pneumocystisoption 1	8/1/16 - 7/31/18	\$ 231,607	\$ 63,235
INF	Cushion	1012928 / SUNY 73370 Sub R01	8/1/16 - 11/30/20	\$ 99,815	\$ 58,951
INF	Cushion	1013655 / R13 International Workshop	8/8/17 - 7/31/18	\$ 5,000	\$ 5,000
INF	Cushion	1013660 / HHSN272201700034 / T1	7/14/17 - 7/13/24	\$ 3,500	\$ 3,500
INF	Cushion	1013710 / PRE-CLINICAL MODELS OF INFECTIOUS DISEASES: Task areaa: small animal models of infectious diseases- option 2	8/1/17 - 07/31/18	\$ 48,542	\$ 48,542
INF	Deepe	1011024 / 1010447 5R01Al106269-02	5/15/13-4/30/19	\$ 2,334,463	\$ 462,463
INF	Deepe	1012686-Dendritic cell KLF2/ Notch Axis and Th2 Responses to Eukaryotic Pathogens	6/10/16 - 5/31/21	\$ 2,292,933	\$ 496,000

^{*} NOA Project Period Award Amount † NOA Current Budget Period

DIVISION	PI	AWARD	PROJECT PERIOD	P	AWARD AMOUNT *	URRENT ERIOD †
INF	Deepe	1013979 / HIF Regulation of Histoplasma Pathogenesis	2/15/18 - 1/31/23	\$	2,002,500	\$ 400,000
INF	Fichtenbaum	1012968 / A Randomized Double-Blind, Phase 3 Study Comparing the Efficacy and Safety of High-Titer versus	10/1/17 - 9/30/18	\$	18,600	\$ 18,600
INF	Fichtenbaum	1011786-MGH 225707 1U01HL023336-02 REPRIEVE A5332 and A5333	8/8/14 - 4/30/2021	\$	627,150	\$ 150,000
INF	Fichtenbaum	1011846/1011413 Reprieve Site Selection Committee	8/8/14-4/30/2020	\$	111,045	\$ 12,740
INF	Fichtenbaum	1011401 ACTG Protocol Funds for all "A" protocols	1/1/14-11/30/2020	\$	1,721,971	\$ 267,649
INF	Fichtenbaum	1013121- BWH sub Al68636 Protocol Funds ACTG	12/1/14 - 11/30/2020	\$	2,349,648	\$ 391,948
INF	Fichtenbaum	1013819-REPRIEVE Co-Chair	12/1/17 - 11/30/18	\$	16,304	\$ 16,304
INF	Fichtenbaum	1013818-ACTG Scientific Agenda Steering Committee (SASC) Support	12/1/17 - 11/30/18	\$	12,019	\$ 12,019
INF	Fichtenbaum	1014152 / 1012586 / Randomized trial to prevent vascular events in HIV (REPRIEVE)	5/1/16 - 4/30/20	\$	50,444	\$ 12,740
INF	Fichtenbaum	1013130 / Effect of pitavastatin on kidney function in HIV-infected person REPRIEVE kidney study	7/1/16 - 6/30/18	\$	35,425	\$ 35,425
INF	Fichtenbaum	1013453 / HPTN 083 is a Phase 2b/3 Safety and Efficacy Study of Injectable Cabotegravir Compared to Daily Oral Tenofovir Disoproxil Fumarate/ Emtricitabine (TDF/FTC), for Pre-Exposure Prophylaxis	1/1/17 - 11/30/22	\$	3,599,441	\$ 587,796
INF	Fichtenbaum	1013520 / B&W R01 PREPARE	8/1/16 - 5/31/19	\$	16,275	\$ 16,275
INF	Fichtenbaum	1013895 / HIV Cure	8/9/17 - 7/31/18	\$	170,915	\$ 170,915
INF	Fichtenbaum	1013820 / ACTG Core Funds	12/1/17 - 11/30/18	\$	374,060	\$ 374,060
INF	Kaul	1013632 / 1012677 / 1012148-MAETC 2015-2016	7/1/17 - 6/30/18	\$	199,113	\$ 199,113
INF	Madan	1011574-7 K08 Al108801	8/1/14 - 7/31/19	\$	704,232	\$ 176,058
INF	Robertson	1014030 / 1013322 / 1012460 / 1011782 / 1011016-CHN Ryan White 5H76HA0011-20-00	4/1/14 - 3/31/19	\$	3,143,935	\$ 697,867
INF	Smulian	1014043 / EVADE - A Phase 2 Proof-of-Concept Study to Evaluate the Efficacy and Safety of MED13902 in Mechanically Ventilated Patients for the Prevention of Nosocomial Pneumonia Caused by Pseudomonas aeruginos	3/36/18- 11/30/19	\$	131,622	\$ 65,195

^{*} NOA Project Period Award Amount † NOA Current Budget Period

DIVISION	PI	AWARD	PROJECT PERIOD	ļ	AWARD AMOUNT *	URRENT ERIOD †
NEP	Abu Jawdeh	1013450 / Investigating Comoliment-Split Products as Potential Biomarkers for Antibody-Medicated Rejection in Renal Allografts	4/1/17 - 3/31/19	\$	25,000	\$ 25,000
NEP	Conforti	1011985 /2 R01CA095286-10	7/1/15 - 6/30/20	\$	1,498,123	\$ 301,975
NEP	Conforti	1013840 /Targeted Nanoparti- cle-based therapy in SLE	2/1/18 - 1/31/19	\$	60,000	\$ 60,000
NEP	Conforti	1013561 / CA160714P1: Ionic Mechanisms of Resistance to Immunotherapy in Head and Neck Cancer	7/1/17 - 6/30/20	\$	533,619	\$ 176,172
NEP	Conforti	1013885 / Humanized mouse model of lupus nephritis	12/1/17 - 11/30/18	\$	25,000	\$ 25,000
NEP	Thakar	1313452 / Stability Study for NGAL	4/1/17-6/30/18	\$	215,467	\$ 107,734
PULM	Borchers	1011007/R01 HL119538-01A1	4/1/14 - 3/31/19	\$	1,581,563	\$ 395,000
PULM	Borchers	1013925 / LAM Foundation- Natural killer Cell Phenotype and Function in LAM	1/15/18 - 1/14/20	\$	150,000	\$ 75,000
PULM	Gardner	1013898 / Erythropoietin resistant anemia induced by thermal injury	1/1/18 - 12/31/21	\$	958,000	\$ 239,500
PULM	Gupta	1012848 / 1012472-Improving Intensive Care Patient Safety Through EHR-based Algo- rithms	9/1/15 - 8/31/19	\$	110,332	\$ 25,285
PULM	Gupta	1013553 / Resveratrol and sirolimus in LAM Trial (RESULT)	7/1/17 - 6/30/20	\$	712,443	\$ 250,025
PULM	Gupta	1013919 / LAM Foundation- Home Spirometry to Evaluate Disease Progression and Treatment in Response	1/15/18 - 1/14/19	\$	50,000	\$ 50,000
PULM	Hudock	1013705 / The NET effect: Human CF epithelial responses to NETosis	7/1/17 - 6/30/22	\$	846,560	\$ 169,312
PULM	Hudock	TBD / CLOVERS: Crystalloid Liberal or Vasopressors Early Resuscitation in Sepsis	11/1/17 - 4/30/20	\$	179,708	\$ 37,833
PULM	Indihar	1013873 / 1013361 / 1012969 / A CF C3N Care Model of the Future: Proposal for Piloting a Learning Health System	7/1/16 - 12/31/18	\$	62,030	\$ 17,030
PULM	Joseph	1013136 / 1012329 / 1011765 / CFF Transforming CF Care Through Shared Decision Making (QI)	1/1/15 - 12/31/18	\$	276,488	\$ 92,434
PULM	McCormack	1011731 / 1R01HL127455-01	4/1/15 - 3/31/19	\$	2,593,162	\$ 394,535
PULM	McCormack	1013638 / 1012804 / 1011990 / 1011548/HL127672 RLDC Admin Unit	9/18/14 - 7/31/19	\$	216,656	\$ 40,605

^{*} NOA Project Period Award Amount † NOA Current Budget Period

DIVISION	PI	AWARD	PROJECT PERIOD	A	AWARD AMOUNT *	URRENT ERIOD †
PULM	McCormack	1013639 / 1012805 / 1011989/1011549/HL12762 RLDC Project 1	9/18/14 - 7/31/19	\$	476,052	\$ 88,339
PULM	McCormack	1012874 / 1012055/1010758/ Baylor Subaward UH2TR00961	9/1/17 - 8/31/18	\$	74,796	\$ 74,796
PULM	McCormack	1012851 / RLDC: Multicenter International durability and safety of sirolimus in LAM trial (MIDAS)	8/1/15 - 7/31/18	\$	27,418	\$ 23,568
PULM	McCormack	1013475 /1013010 / Multi- center Interventional Lymphangioleiomyomatosis Early Disease Trial (MILED)-CCC	9/20/16 - 8/31/21	\$	3,606,817	\$ 798,272
PULM	McCormack	1012879 / CCHMC-Integrative analysis of multi-omics data to target fibroblast activation in IPF	7/5/16 - 6/30/18	\$	38,371	\$ 19,409
PULM	McCormack	1013112 / The molecular and genetic pathogenesis of LAM	9/21/16 - 8/31/19	\$	331,800	\$ 110,600
PULM	McCormack	1014131 / 1013505 / CCHMC-WT1 regulation of pylmnary fibrosis	5/22/17 - 4/30/22	\$	48,340	\$ 9,668
PULM	McCormack	1013850 / Therapeutic benefit of HSP90 inhibition in pulmonary fibrosis	9/30/17 - 8/31/20	\$	132,715	\$ 43,149
PULM	McCormack	1013865 / Pulmonary Epithelial Dynamics and Innate Host Defense	12/7/17 - 11/30/21	\$	2,026,868	\$ 506,717
PULM	McCormack	1013812 / 2017 LAM Foundation international Lymphangioleiomatosis	11/1/17 - 10/31/18	\$	25,000	\$ 25,000
PULM	McCormack	1014180 / Single Cell RNA Sequencing in LAM	6/1/18 - 5/31/20	\$	80,000	\$ 40,000
PULM	Norton	1014142 / 1012550 / 1011868/ 1011505/CCLCM-CWRU/ U54HL123023-01 PETAL	6/17/14 - 4/30/21	\$	181,231	\$ 29,299
PULM	Norton	1012421-Reevaluation of Systemic Early neuromuscular blockade (ROSE)	11/17/15 - 4/30/19	\$	66,526	\$ 66,526
PULM	Norton	1013650 / PETAL Network: VIOLET - Vitamin D to improve outcomes by leveraging early treatment	2/1/17 - 4/30/19	\$	13,410	\$ 13,410
PULM	Yu	1013175 / 1012306-Cornell 16050776 / R01 HL121266-03-	1/1/16- 12/31/18	\$	98,350	\$ 33,433
PULM	Yu	1012103-7R01DK098331-02	7/1/15 - 6/30/18	\$	510,340	\$ 289,140
PULM	Yu	1013642 / Targeting prosta- glandin biosynthesis and action in lymphangioleiomyo- matosis	8/1/17 - 6/30/20	\$	1,843,109	\$ 651,071

^{*} NOA Project Period Award Amount † NOA Current Budget Period

New Grants FY 2018 Department of Internal Medicine

DIVISION	PI	TITLE	AGENCY	PROJECT PERIOD	Γ	DIRECT COST
CARD	DeMazumder, D	Critical Health Assessment & Outcomes Study/Score during sleep	АНА	4/2/18 - 4/1/19	\$	136,363.00
CARD	Holland, C	Cronic thrombus ablation with histotripsy and thrombolytics	NIH/NHLBI R01HL133334	12/15/17 - 11/30/22	\$	704,028.00
CARD	Kuman, M	Roles of myosin binding protein-C phosphorylation in cardiac	АНА	7/1/17 - 6/30/19	\$	53,688.00
CARD	Lin, T	Critical Health Assessment & Outcomes Study/Score during sleep	AHA	4/2/18 - 4/1/19	\$	136,363.00
CARD	McNamara, J	Cross-bridging the Gap: Using the N-terminus of Cardiac Myosin	AHA	7/1/17 - 6/30/19	\$	106,532.00
CARD	Owens, A P	The role of protease-activated receptor 2 in atherosclerosis	NIH	5/1/18 - 3/31/13	\$	1,250,000.00
CARD	Rubinstein, J	Endocrine Disruptors and Heart Health	R01 ES027855	2/1/18 - 1/31/23	\$	93,358.00
CARD	Saddayappan, S	T32- Jennifer Schwanekamp	CCHMC	7/1/17 - 6/30/18	\$	47,484.00
CARD	Viswanathan, S	Unfolded Protein Response and ER-Stress in Hypertrophic	АНА	7/1/17 - 6/30/19	\$	104,060.00
DIG	Sherman, K	Viral Hepatitis Act	CDC	3/12/18 - 9/30/18	\$	27,777.00
HEMONC	Bogdanov, V	Disrupting Tissue Factor-beta 1 intergrin axis in pancreatic cancer	Pancreatic Cancer Network	7/1/17 - 6/30/19	\$	272,727.00
HEMONC	Elnakat, H	Synergistic interactions of CC90009 with rapalogs in pancreatic	Celgene Corporation	7/1/17 - 6/30/18	\$	26,000.00
HEMONC	Qi, X	Biotherapy of brain tumors by radioiodinated SapC-DOPS nanoversicle	MTTI sub NIH	9/18/17 - 4/30/18	\$	100,337.00
HEMONC	Qi, X	Biotherapy of brain tumors by radioiodinated SapC-DOPS nanoversicle	MTTI sub NIH	9/18/17 - 4/30/18	\$	46,772.00
HEMONC	Wise-Draper, T	lonic mechanisms of resistance to immunotherapy in head & neck	DoD	7/1/17 - 6/30/20	\$	333,334.81
IMM	Shao, W	Kymera Therapeutics	Kymera Therapeutics	4/14/18 - 8/21/18	\$	13,977.00
INF	Huaman, M	ACTG Minority HIV Investigator Mentoring Program	BWH - NIAID	7/1/17 - 11/30/17	\$	40,430.00
INF	Cushion, M	HHSN272201700034I/T1	NIAID	7/14/17 - 7/13/24	\$	3,500.00
INF	Cushion, M	International Workshop on Opportunistic Protists (IWOP-14)	NIAID	8/8/17 - 7/31/18	\$	5,000.00
INF	Cushion, M	IDIQ Ccontact Kick-Off	NIAID	10/29/17 - 10/30/17	\$	1,381.81
INF	Deepe, G	HIF Regulation of Histoplasma Pathogenesis	NIAID	2/15/18 - 1/31/23	\$	1,250,000.00
		1 .0				

NEW AWARDS FY 2018 CONTINUED

DIVISION	PI	TITLE	AGENCY	PROJECT PERIOD	D	IRECT COST
NEP	Conforti, L	lonic mechanisms of resistance to immunotherapy in head & neck	DoD	7/1/17 - 6/30/20	\$	333,334.19
NEP	Conforti, L	Dialysis Clinic, Inc Reserve Funds	DCI - Project # C4012	12/1/17 - 11/30/18	\$	25,000.00
NEP	Conforti, L	Dialysis Clinic, Inc Paul Teschan Research Fund	DCI	2/1/18 - 1/31/19	\$	60,000.00
PULM	Borchers, M	Natural Killer Cell Phenotype and Function in LAM	LAM Foundation, Inc	1/15/18 - 1/14/20	\$	150,000.00
PULM	Gardner, J	Erythropoietin resistant anemia induced by thermal injury	Shriner's	1/1/18 -12/31/21	\$	958,000.00
PULM	Gupta, N	Resveratrol and Sirolimus in LAM Trial (RESULT)	R34 - NHLBI	7/1/17 - 6/20/20	\$	499,916.00
PULM	Gupta, N	Home Spirometry to Evaluate Disease Progression and Treatment in Response in Patients	LAM Foundation, Inc	1/15/18 - 1/14/19	\$	50,000.00
PULM	Hudock, K	The NET effect: Human CF epithelial responses to NETosis	NIH/NHLBI K08HL124191	9/1/17 - 8/31/22	\$	783,850.00
PULM	McCormack, F	Therapeutic Benefit of Hsp90 Inhibition in Pulmonary Fibrosis	CCHMC/DOD	9/30/17 - 8/31/20	\$	82,899.77
PULM	McCormack, F	2017 LAM Foundation International Lymphangioleio- myomatosis Research	NHLBI	11/1/17 - 10/31/18	\$	25,000.00
PULM	McCormack, F	Pulmonary Epithelial Dynamics and Innate Host Defense	NHLBI R01HL135122	12/7/17 - 11/30/21	\$	1,275,316.00
PULM	McCormack, F	Single Cell RNA Sequence	LAM Foundation, Inc	6/1/18 - 5/31/19	\$	40,000.00
PULM	Yu, J	Targeting prostaglandin biosynthesis and action in LAM	R01-HL138481	8/1/17 - 6/30/20	\$	1,152,068.00
PULM	Yu, J	The impact of estrogen-promoted extracellular matrix-degrading programs on LAM	U Penn Million Dollar Bike Ride	1/1/18 - 12/31/18	\$	45,509.00
	TOTAL				\$1	0,316,288.57

Annual Research Report Committee

Yolanda Wess—Project Manager

Angela Duke—Project Lead

Emily Dobbs—Profiles, Image Gallery

Eric Smith, MD—Spotlight and Feature stories

Kelly Niederhausen—Graphs, Reports, Forecasting

Colleen Kelley—Photographer

Cedric Ricks—Editor, Spotlights

Annual Research Report Admin Team



Back (left to right): Christina Salyers, Mike Ruebusch, Angela Duke

Front (left to right): Emily Dobbs, Kim Benna, Connie Adkins, Shakeith Lawson *Not pictured:* Priscilla Schmidt, Melissa Baker, Lisa Latham, Gayle Pollack, Rachel Baker

IMAGE, FACING PAGE:

What's on Your Mind

Inspired by the founder of modern neuroscience, Santiago Ramon y Cajal, our research program has integrated multiple images in order to create a single image that truly signifies the beautiful connection between art and science. The gap between art and science is bridged when raw scan data is harnessed for neuroimaging analyses; our research attempts to clarify the causes of anxiety disorders in order to predict treatment response in pediatric patients by analyzing brain activity and brain chemistry. Through translational research, we are better suited to make a direct impact on the world around us by employing new knowledge to create innovative healthcare approaches.

Images created with Freesurfer, Qdec Image Lab, Photoshop.

CREDIT:

Sarah Mossman, BS, UC Department of Psychiatry and Behavioral Neuroscience Anxiety Disorders Research Program

IMAGE, BACK COVER:

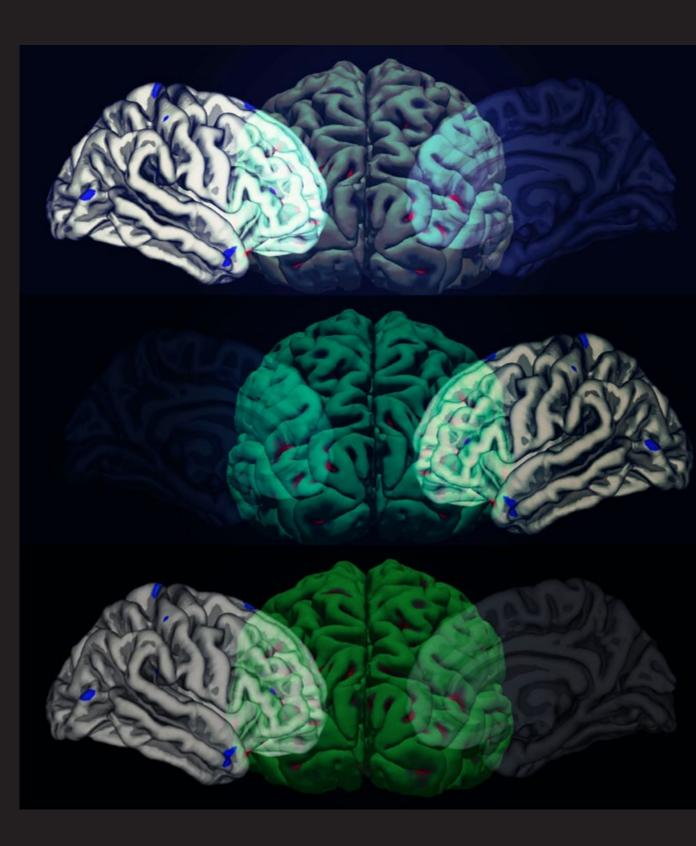
Kidney, the Master Communicator

This piece of art represents the communication of the renal tubular epithelial cells. The uniqueness of this piece is attributable to the various interactions that are captured within this image. The different colors signify different proteins expressed in the membrane of the renal tubular cells, the intensity represents the level of the specific protein expression. Some proteins reach out to other cells. These proteins are ready to be released into the circulation as microparticles after stimulation. (Please note image is cropped in use.)

Live Microscopy Core was used on October 18, 2017 with a Zeiss 710 laser scanning confocal microscope (Zeiss GmBH), 40×0 objective.

CREDIT:

Samuel Bockhorst, BS, Department of Internal Medicine, Nephrology, Kidney CARE Program







DEPARTMENT OF INTERNAL MEDICINE

Gregory Rouan, MD

Gordon and Helen Hughes Taylor Professor of Medicine and Chair, Department of Internal Medicine

Academic Office 6065 Medical Sciences Building 231 Albert Sabin Way PO Box 670557 Cincinnati, OH 45267-0557

513-558-4231

imoffice@uc.edu

med.uc.edu/intmed

