

Lunch & Learn Special Session: Clinical Research Town Hall Discussion

Clinical Research Finance, Accounting, Post-Award management, and Invoicing Thursday, January 20th, 2021

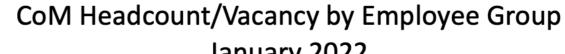





Clinical Research Staffing Update



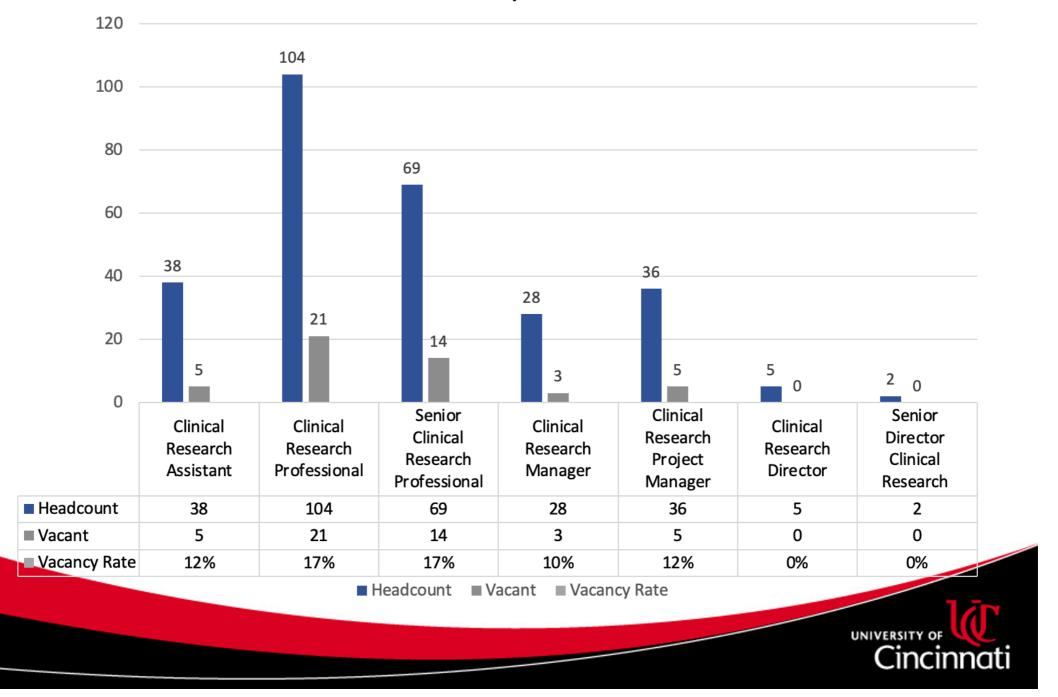
January 2022 300 282 250 211 200 150 100 71 48 40 50 8 16% 15% 10% 0 **Clinical Research Staff** College of Medicine Total **Clinical Research Management Staff** Headcount 211 71 282 48 Vacant 40 8 Vacancy Rate 16% 10% 15%







CoM Headcount/Vacancy by Position Title January 2022





Clinical Research Staff Headcount/Vacancy by Department

| Department | Headcount | Current Vacancies | vacancy Rate |
|--------------------|-----------|-------------------|--------------|
| UCCC | 40 | 15 | 27% |
| Anesthesiology | 1 | 0 | 0% |
| Dean - CT0 | 6 | 1 | 14% |
| Dermatology | 2 | 0 | 0% |
| Environment Health | 1 | 0 | 0% |
| Emergency Med | 49 | 3 | 6% |
| Internal Medicine | 55 | 10 | 15% |
| Neurology | 63 | 8 | 11% |
| Neurosurgery | 1 | 0 | 0% |
| Ob/Gyn | 10 | 1 | 9% |
| Ortho | 3 | 0 | 0% |
| Oto | 1 | 1 | 50% |
| PSP | 1 | 1 | 50% |
| Psychiatry | 32 | 5 | 14% |
| Rad Onc | 1 | 0 | 0% |
| Radiology | 4 | 1 | 20% |
| Surgery | 16 | 3 | 16% |
| COM - All CR Staff | 282 | 48 | 15% |





٠



Non-OCR Research Staffing

- Issues exist in all areas: Consider impact on ALL areas.
- Laboratory services
- Imaging services
- Accounting/SRS services
- UC Technology Accelerator for Commercialization (Geoffrey Pinski, CDA's)
- Etc.





Today's Presentation:

Lunch & Learn Special Session: Clinical Research Town Hall Discussion:

Clinical Research Finance, Accounting, Post-Award management, and Invoicing.

Patrick Clark OCR Leadership And other Clinical Research Leadership





Submitted Questions





Questions?